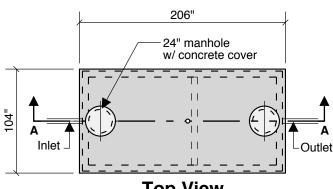
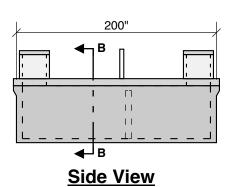
## 3000 DS GALLON 44" LL 50" INLET

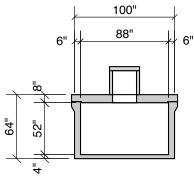
Double Septic Septic Pump Holding



**Top View** 

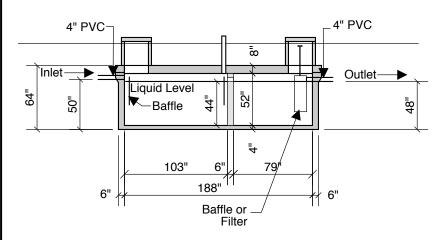


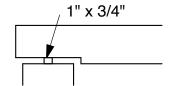
I Crest
1700 Septic
1300 Septic



**End View** 

Section B-B





**Typical Cover Detail** 

## **Section A-A**

## **2 Compartment 3000 Gallon Septic Tank**

1700 Gallons - Compartment #1 1300 Gallons - Compartment #2

Notes: Concrete - 5000 PSI Joint Sealant - High Grade EZ-Stick Labels - Warning signs located on all manholes Installation - See separate installation guide Baffles Installed Rubber Gaskets - Press Seal

Crest Prece La Crescer 800-658-9045	ast, Inc. it, MN & Barne	veld, WI
Scale		Drawn By: KGT
Date		Revision
Project:	SEPTIC SEPTIC 3000 GALLON DOUBLE SEPTIC	
Contractor:		MODEL 3000-DS