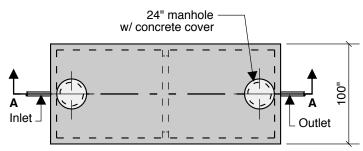
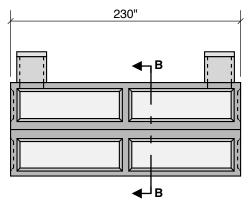
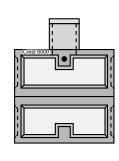
6000 RDS GALLON 73" LL 80" INLET

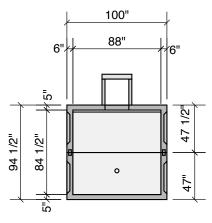
Double Septic



Top View



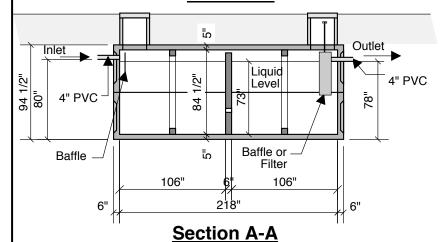


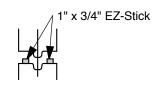


Side View

End View

Section B-B





Typical Tongue & Groove Joint

2 Compartment 6000 Gallon Septic Tank

2,907 Gallons - Compartment #1 2,907 Gallons - Compartment #2

Notes:

Concrete - 5000 PSI
Joint Sealant - High Grade EZ-Stick
Labels - Warning signs located on all manholes
Installation - See separate installation guide
Baffles Installed

Danics	motanea		
Rubber	Gaskets	- Press	Seal

Crest Precast, Inc.	
La Crescent, MN & Barneveld,	WI
800-658-9045	

000 000 00 10			
cale		Drawn By:	KC
late		Revision	
Project:	SEPTIC TANK 6000 GALLON		

Contractor:

MODEL 6000-RDS