PRISM: Private Set Intersection and Union with Aggregation over Multi-Owner Outsourced Data*

Shantanu Sharma¹, Yin Li,², Sharad Mehrotra,³ Nisha Panwar,⁴,
Dhrubajyoti Ghosh,³ Peeyush Gupta³

¹New Jersey Institute of Technology, USA. ²Dongguan University of Technology, China.

³University of California, Irvine, USA. ⁴Augusta University, USA.

ABSTRACT

This paper proposes Prism, Private Verifiable Set Computation over Multi-Owner Outsourced Databases, a secret sharing based approach to compute private set operations (i.e., intersection and union), as well as aggregates over outsourced databases belonging to multiple owners. Prism enables data owners to pre-load the data onto non-colluding servers and exploits the additive and multiplicative properties of secret-shares to compute the above-listed operations in (at most) two rounds of communication between the servers (storing the secret-shares) and the querier, resulting in a very efficient implementation. Also, Prism does not require communication among the servers and supports result verification techniques for each operation to detect malicious adversaries. Experimental results show that Prism scales both in terms of the number of data owners and database sizes, to which prior approaches do not scale.

1 INTRODUCTION

With the advent of cloud computing, database-as-a-service (DaS) [34] has gained significant attention. Traditionally, the DaS problem focused on a single database (DB) owner, submitting suitably encrypted data to the cloud over which DB owner (or one of its clients) can execute queries. A more general use-case is one in which there are multiple datasets, each owned by a different owner. Data owners do not trust each other, but wish to execute queries over common attributes of the dataset. The query execution must not reveal the content of the database belonging to one DB owner to others, except for the leakage that may occur from the answer to the query. The most common form of such queries is the private set intersection (PSI) [27, 37, 42, 46, 59, 60, 62]. An example use-case of PSI include syndromic surveillance, wherein organizations, such as pharmacies and/or hospitals, share information (e.g., a sudden increase in sales of specific drugs such as analgesics or anti-allergy medicine, tele-health calls, and school absenteeism requests) to enable early detection of community-wide outbreaks of diseases. PSI is also a building block for performing joins across private databases — it essentially corresponds to performing a semi-join operation on the join attribute [43].

Private set computations over datasets owned by different DB owners/organizations can, in general, be implemented using secure

multiparty computation (SMC) [31, 52, 71], a well-known cryptographic technique that has been prevalent since more than three decades. SMC allows DB owners to securely execute any function over their datasets without revealing their data to other DB owners. However, SMC can be very slow, often by order of magnitude [48]. As a result, techniques that can be used to more efficiently compute private set operations have been developed; particularly, in the context of PSI [27, 37, 42, 59, 62] and *private set union* (PSU) [21, 45]. PSU refers to privately computing the union of all databases. Several approaches using homomorphic encryption [14], polynomial evaluation [27], garbled-circuit techniques [37], hashing [26, 59, 67], hashing and oblivious pseudorandom functions (OPRF) [47], Bloomfilter [55], and oblivious transfer [58, 61] have been proposed to implement private set operations.

Recent work on private set operations has also explored performing aggregation on the result of PSI operations. For instance, [39] studied the problem of private set intersection sum (PSI Sum), motivated by the internet advertising use-case, where a party maintains information about which customer clicked on specific advertisements during their web session, while another has a list of transactions about items listed in the advertisements that resulted in a purchase by the customers. Both parties might wish to securely learn the total sales that can be attributed to customers clicking on advertisements, while neither would like their databases to be revealed to the other for reasons including fair/competitive business strategies

Existing approaches on private set computation (including recent work on aggregation) are limited in several ways:

- Work on PSI or PSU has largely focused on the case of two DB owners, with some exceptions that address more than two DB owners scenarios, e.g., [15, 27, 36, 38, 45, 48, 72]. There are several interesting use-cases, where one may wish to compute PSI over multiple datasets. For instance, in the syndromic surveillance example listed above, one may wish to compute intersection amongst several independently owned databases. Generalizing existing two-party PSI or PSU approaches to the case of multiple DB owners results in significant overhead [48]. For instance, [2], which is designed for two DB owners, incurs (nm)² communication cost, when extended to m > 2 DB owners, where n is the dataset size. Even recent work supporting multiple DB owners incurred significant computational overhead; e.g., [38] took ≈12 seconds for PSI over 24 DB owners having 1024 values.
- Techniques to privately compute aggregation over set operations have not been studied systematically. In the database literature, aggregation functions [54] are typically classified as: *summary* aggregations (such as count, sum, and average) or *exemplary*

^{*}This material is based on research sponsored by DARPA under agreement number FA8750-16-2-0021. The U.S. Government is authorized to reproduce and distribute reprints for Governmental purposes notwithstanding any copyright notation thereon. The views and conclusions contained herein are those of the authors and should not be interpreted as necessarily representing the official policies or endorsements, either expressed or implied, of DARPA or the U.S. Government. This work is partially supported by NSF grants 1527536 and 1545071. Yin Li is supported by the National Natural Science Foundation of China (Grant no. 61972090, 61972089, 61601396).

		Name	Age	Disease	Cost
i		T 1	-		400
	$ au_1$	John	4	Cancer	100
	τ2	Adam	6	Cancer	200
	- 2		-		
	τ_3	Mike	2	Heart	300

	Name	Age	Disease	Cost
ν_1	John	8	Cancer	100
ν_2	Adam	5	Fever	70
ν_3	Bob	4	Fever	50

		Name	Age	Disease	Cost
	ρ_1	Carl	8	Cancer	300
ľ	ρ_2	John	4	Cancer	700
	ρ_3	Lisa	5	Heart	500

Table 1: Hospital 1. Table 2: Hospital 2.

Note: τ_i , v_i , and ρ_i denote the i^{th} tuples of tables.

Table 3: Hospital 3.

aggregations (such as minimum, maximum, and median). Existing literature has only considered the problem of PSI Sum [39] and cardinality determination, *i.e.*, the size of the intersection or union [21, 24]. Techniques for exemplary aggregations (and even for summary aggregations) that may compute over multiple attributes have not been explored.

Many of the existing solutions do not deal with a large amount
of data, due to either inefficient cryptographic techniques or multiple communication rounds amongst DB owners. For instance,
recent work [48, 49, 72] dealt with data that is limited to sets of
size less than or equal to ≈1M in size.

This paper introduces PRISM − a novel approach for computing collaboratively over multiple databases. Prism is designed for both PSI and PSU, and it supports both summary, as well as, exemplar aggregations. Unlike existing SMC techniques (wherein DB owners compute operations privately through a sequence of communication rounds), in PRISM, DB owners outsource their data in secret-shared form to multiple *non-colluding/(communicating)* public servers. As will become clear, Prism exploits the homomorphic nature of secret-shares (both additive and multiplicative) to enable servers to compute private set operations independently (to a large degree). These results are then returned to DB owners to compute the final results. In PRISM, any operator requires at most two communication rounds between DB owners and servers, where the first round finds tuples that are in the intersection or union of the set, and the second round computes the aggregation function over the objects in the intersection/union.

By using public servers for computation over secret-shared data, Prism achieves the identical security guarantees as existing SMC systems (e.g., Sharemind [7], Jana [4], and Conclave [68]). The key advantage of Prism is that by outsourcing data in secret shared form and exploiting homomorphic properties, Prism does not require communication among server before/during/after the computation, which allows Prism to perform efficiently even for large data sizes and for a large number of DB owners (as we will show in experiment section). Since Prism uses the public servers, which may act maliciously, Prism supports oblivious result verification methods.

In summary, Prism offers the following benefits: (i) Information-theoretical security: It achieves information-theoretical security at the servers and prevents them to learn anything from input/output/access-patterns/output-size. (ii) No communication among servers: It does not require any communication among servers, unlike SMC based solutions. (iii) No trusted entity: It does not require any trusted entity that performs the computation on the cleartext data, unlike the recent SMC system Conclave [68]. (iv) Several DB owners and large-sized dataset: It deals with several DB owners having a large-size dataset.

Outline. Different sections of this papers are organized as follows:
(1) §2 provides the definitions and examples of PSI, PSU, and aggregation operations over PSI/PSU.

- (2) §3.1 provides an overview of existing techniques (such Shamir's secret-sharing, additive sharing, cyclic group, permutation function, and pseudorandom number generator) that we will use in developing our algorithms. §3.2 provides details about entities involved in PRISM. §3.3 provides an overview of PRISM system. §3.4 provides security properties.
- (3) §4 provides details of assumptions and parameters related to different entities.
- (4) §5.1 and §5.2 provide PSI algorithm and PSI output verification algorithm, respectively.
- (5) §6.1 and §6.1.1 provide PSI sum algorithm and PSI sum output verification algorithm, respectively. §6.2 extends PSI sum algorithm for computing PSI average algorithm.
- (6) §6.3 provides PSI maximum algorithms. §6.4 extends PSI maximum algorithm for computing PSI median algorithm.
- (7) §6.5 provides PSI count and verification algorithms.
- (8) §6.6 extends PSI algorithm of §5.1 for computing PSI over multiple columns and proposes *bucketization-based PSI*.
- (9) §5.1 provides PSU algorithm. Note: Aggregations queries over PSU can be executed in a similar way and by following the methods of aggregation over PSI (§6). Also, using bucketization-based method, PSU method can be executing over multiple columns. Thus, we do not explicitly provide aggregation algorithm over PSU and bucketization-based PSU.
- (10) §8.1 provides experimental evaluation of PRISM. §8.2 compares PRISM against existing PSI/PSU techniques.

2 PRIVATE SET OPERATIONS

We, first, define the set of operations supported by Prism. Let DB_1, \ldots, DB_m be m > 2 independent DBs owned by m DB owners $\mathcal{DB}_1, \ldots, \mathcal{DB}_m$. We assume that each DB owner is (partially) aware of the schema of data stored at other DB owners. Particularly, DB owners have knowledge of the attribute(s) of the data stored at other DB owners on which the set-based operations (*i.e.*, intersection or union) can be performed. Also, DB owners know about the attributes on which aggregation functions (*e.g.*, sum, min, max) be supported. Such an assumption is needed to ensure that PSI/PSU and aggregation queries are well defined. Other than the above requirement, the schema of data at different databases may be different.

Now, we define the private set operations supported by Prism formally and their corresponding privacy requirements (corresponding SQL statements are shown in Table 4). In defining the operators (and in the rest of the paper), we will use the example tables shown in Tables 1, 2, and 3 that are owned by three different DB owners (in our case, hospitals).

(1) **Private set intersection (PSI)** (§5). PSI finds the common values among m DB owners for a specific attribute A_c , *i.e.*, $DB_1.A_c \cap ... \cap DB_m.A_c$. For example, PSI over disease column of Tables 1, 2, and 3 will return {Cancer} as a common disease treated by all

PSI	SELECT A_c FROM db_1 INTERSECT INTERSECT SELECT A_c FROM db_m
PSU	SELECT A_c FROM db_1 UNION \dots UNION SELECT A_c FROM db_m
PSI count	SELECT COUNT(A_c) FROM db_1 INTERSECT \dots INTERSECT SELECT A_c FROM db_m
PSI θ $\theta \in (AVG, SUM, MAX, MIN, Median)$	CREATE VIEW $CommonA_c$ as SELECT A_c FROM db_1 INTERSECT INTERSECT SELECT A_c FROM db_m SELECT A_c , $\theta(A_X)$ FROM (SELECT A_X , A_c FROM db_1 , $CommonA_c$ WHERE $db_1.A_c$ = $CommonA_c.A_c$ UNION ALL UNION ALL SELECT A_X , A_C FROM db_m , $CommonA_c$ WHERE $db_m.A_c$ = $CommonA_c.A_c$) as inner_relation Group By A_c

Table 4: SQL syntax of operations supported by PRISM.

hospitals. Note that a hospital computing PSI on disease should not gain any information about other possible disease values (except for the result of the PSI) associated with other hospitals.

- (2) Private set union (PSU) (§7). PSU finds the union of values among m DB owners for a specific attribute A_c, i.e., DB₁.A_c ∪ . . . ∪ DB_m.A_c. For example, PSU over disease column returns {Cancer, Fever, Heart} as diseases treated by all hospitals. Again, a hospital computing PSU over other hospitals must not gain information about the specific diseases treated by other hospitals, or how many hospitals treat which disease.
- (3) Aggregation over private set operators (§6.) Aggregation $A_c \mathcal{G}_{\theta}(A_x)$ computes the aggregation function θ on the attribute A_x ($A_c \neq A_x$) for the groups corresponding to the output of set-based operations (PSI or PSU) on attribute A_c . For example, the aggregation function sum on cost attribute corresponding to PSI over disease attribute (i.e., $disease G_{sum}(cost)$) returns a tuple {Cancer,1400}. The same aggregation function over PSU will return {\langle Cancer, 1400\rangle, \langle Fever, 120\rangle, \langle Heart, 800\rangle \rangle. Likewise, the output of aggregation $_{\text{disease}}\mathcal{G}_{max}(\text{age})$ over PSI would return {Cancer,8}, while the same over PSU would return $\{\langle Cancer, 8 \rangle, \langle Fever, 5 \rangle, \langle Heart, 5 \rangle\}$. Note that the count operation does not require specifying an aggregation attribute A_x and can be computed over the attribute(s) associated with PSI or PSU. For example, count over PSI (PSU) on disease column will return 1 (3) respectively. From the perspective of privacy requirement, in case of PSI on disease column, a hospital executing an aggregation query (maximum of age or sum of cost) should only gain information about the answer, i.e., elements in the PSI and the corresponding aggregate value. It should not gain information about other diseases that are not in the intersection. Likewise, for PSU, the hospital will gain information about all elements in the union and their corresponding aggregate values, but will not gain any specific information about which database contains which disease values, or the number of databases with a specific disease.

3 PRELIMINARY

This section describes the cryptographic concepts that serve as building blocks for Prism, provides an overview of Prism approach, and discusses its security properties.

3.1 Building Blocks

Prism is based on additive secret-sharing (SS), Shamir's secret-sharing (SSS), cyclic group, and pseudorandom number generator. We provide an overview of these techniques, below.

Additive Secret-Sharing (SS). Additive SS is the simplest type of the SS. Let δ be a prime number. Let \mathbb{G}_{δ} be an Abelian group under modulo addition δ operation. All additive shares are defined over \mathbb{G}_{δ} . In particular, the DB owner creates c shares $A(s)^1, A(s)^2, \ldots, A(s)^c$

over \mathbb{G}_{δ} of a secret, say s, such that $s = A(s)^1 + A(s)^2 + \ldots + A(s)^c$. The DB owner sends share $A(s)^i$ to the i^{th} server (belonging to a set of c non-communicating servers). These servers cannot know the secret s until they collect all c shares. To reconstruct s, the DB owner collects all the shares and adds them. Additive SS allows additive homomorphism. Thus, servers holding shares of different secrets can locally compute the sum of those shares. Let $A(x)^i$ and $A(y)^i$ be additive shares of two secrets x and y, respectively, at a server i, then the server i can compute $A(x)^i + A(y)^i$ that enable DB owner to know the result of x + y. The precondition of additive homomorphism is that the sum of shares should be less than δ . Example. Let $\mathbb{G}_5 = \{0, 1, 2, 3, 4\}$ be an Abelian group under the

Example. Let $\mathbb{G}_5 = \{0, 1, 2, 3, 4\}$ be an Abelian group under the addition modulo 5. Let 4 be a secret. The DB owner may create two shares, such as 3 and 1 (since $4 = (3 + 1) \mod 5$), and sends them to two servers.

Shamir's Secret-Sharing (SSS) [65]. In SSS [65], the DB owner randomly selects a polynomial of degree c' with c' random coefficients, *i.e.*, $f(x) = a_0 + a_1x + a_2x^2 + \cdots + a_{c'}x^{c'}$, where $f(x) \in \mathbb{F}_p[x]$, p is a prime number, \mathbb{F}_p is a finite field of order p, $a_0 = s$, and $a_i \in \mathbb{N}$ $(1 \le i \le c')$. The DB owner distributes the secret s into c shares by computing f(x) ($x = 1, 2, \ldots, c$) and sends an i^{th} share to the i^{th} server (belonging to a set of c non-communicating servers). The secret can be reconstructed using any c' + 1 shares using Lagrange interpolation [18].

SSS, also, allows *additive homomorphism*, *i.e.*, if $S(x)^i$ and $S(y)^i$ are SSS of two secrets x and y, respectively, at a server i, then the server i can compute $S(x)^i + S(y)^i$, which will result in x + y at DB owner.

Cyclic group under modulo multiplication. Let η be a prime number. A group \mathbb{G} is called a cyclic group, if there exists an element $g \in \mathbb{G}$, such that all $x \in \mathbb{G}$ can be derived as $x = (g^i)$ (where i in an integer number \mathbb{Z}) under modulo multiplicative η operation. The element g is called a generator of the cyclic group, and the number of elements in \mathbb{G} is called the *order* of \mathbb{G} . Based on each element x of a cyclic group, we can form a cyclic subgroup by executing $x^i \mod \eta$.

Example. g = 2 is a generator of a cyclic group under multiplication modulo $\eta = 11$ for the following group: $\{1, 2, 3, 4, 5, 6, 7, 8, 9, 10\}$. Note that the group elements are derived by 2^i mod 11. By taking the element 5 of this cyclic group, we form the following cyclic subgroup $\{1, 3, 4, 5, 9\}$, under multiplication modulo $\eta = 11$, by 5^i mod 11.

Permutation function \mathcal{PF} . Let A be a set. A permutation function \mathcal{PF} is a bijective function that maps a permutation of A to another permutation of A, *i.e.*, $\mathcal{PF}: A \to A$.

Pseudorandom number generator PRG. A pseudorandom number generator is a deterministic and efficient algorithm that

generates a pseudorandom number sequence based on an input seed [6, 30].

3.2 Entities and Trust Assumption

PRISM assumes the following four entities:

- The *m* database (DB) owners (or users), who wish to execute computation on their joint datasets. We assume that each DB owner is trusted and does not act maliciously.
- (2) A set of c ≥ 2 servers that store the secret-shared data outsourced by DB owners and execute the requested computation from authenticated DB owners. The data transmission between a DB owner and a server takes place in encrypted form or by using anonymous routing [32] to prevent the locations of servers and the shares from an adversary, eavesdropping on the communication channel between DB owners and servers.

We assume that servers do not maliciously communicate (*i.e.*, noncommunicating servers) with each other in violation of Prism protocols. Unlike other MPC mechanisms [7], (as will be clear soon), Prism protocols do not require the servers to communicate before/during/after the execution of the query. The security of secret-sharing techniques requires that out of the c servers, no more than c' < c communicate maliciously or collude with each other, where c' is a minority of servers (*i.e.*, less than half of c). Thus, we assume that a majority of servers do not collude and communicate with each other, and hence, a legal secret value cannot be generated/inserted/updated/deleted at the majority of the servers.

Also, note that the collusion of servers in violation of the protocol is a general requirement for secret-sharing based protocols, and a similar assumption is made by many prior work [7, 16, 65, 70]. This assumption is based on factors such as economic incentivization (violation is against their economic interest), law (illegal to collude), and jurisdictional boundaries. Such servers can be selected on different clouds, which make the assumption more realistic.

For the purpose of simplicity, we assume that none of the servers collude with each other – that is they not communicate directly. Thus, to reconstruct the original secret value from the shares, *two additive shares* suffice. In the case of PSI sum (as will be clear in §6.1), we need to multiply two shares (each of degree one) and that increases the degree of the polynomial to two. To reconstruct the secret value of degree two, we need at least three multiplicative (Shamir's secret) shares.

While we assume that servers do not collude, we will consider two types of adversarial models for the servers in the context of the computation that they perform: (i) **Honest-but-curious** (HBC) servers that correctly compute the assigned task without tampering with data or hiding answers. It may, however, exploit side information (e.g., the internal state of the server, query execution, background knowledge, and output size) to gain as much information as possible about the stored data/computation/results. The HBC adversarial model is considered widely in many cryptographic algorithms and in DaS model [12, 34, 69]. (ii) **Malicious** adversarial servers that can delete/insert tuples from the relation, and hence, is a stronger adversarial model than HBC.

- (3) An *initiator* or *oracle*, who knows m DB owners and servers. Before data outsourcing by DB owners, the initiator informs the identity of servers to DB owners and vice versa. Also, the initiator informs the desired parameters (e.g., a hash function, parameters related to Abelian and cyclic groups, \mathcal{PF} , and \mathcal{RRG}) to servers and DB owners. The initiator is an entity trusted by all other entities and plays a role similar to the trusted certificate authority in the public-key infrastructure. The initiator never knows the data/results, since it does not store any data, or data/results are not provided to servers via the initiator. The role of the initiator has also been considered in existing PSI work [63, 73].
- (4) An **announcer** S_a that participates only in maximum, minimum, and median queries to announce the results. S_a communicates (not maliciously) with servers and the initiator (and not with DB owners).

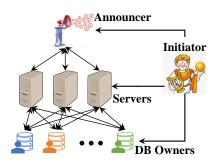


Figure 1: PRISM model.

3.3 Prism Overview

Let us first understand the working of PRISM at the high-level. PRISM contains four phases (see Figure 1), as follows:

PHASE 0: *Initialization.* The initiator sends desired parameters (see details in §4) related to additive SS, SSS, cyclic group, \mathcal{PF} , and \mathcal{PRG} to all entities and informs them about the identity of others from/to whom they will receive/send the data.

PHASE 1: Data Outsourcing by DB owners. DB owners create additive SS or SSS of their data, by following the methods given in §5 for PSI and PSU, §6.1 for PSI/PSU-sum, and §6.3 for PSI/PSU-maximum/minimum. Then, they outsource their secret-shared date to non-communicating servers. Note that for the purpose of explanations, we will write the data outsourcing method with query execution. However, it is not required to outsource the data at the time of query.

PHASE 2: *Query Generation by the DB owner.* A DB owner who wishes to execute SMC over datasets of different DB owners, sends the query to the servers. For generating secret-shared queries for PSI, PSU, count, sum, maximum, and for their verification, the DB owner follows the method given in §5, 6.

PHASE 3: *Query Processing.* The servers process an input query and respective verification method in an oblivious manner, such that neither the query nor the results satisfying the query/verification are revealed to the adversary. Finally, servers transfer their outputs to DB owners.

Algorithms	Scan	at a server		Communication		Interpolation at a DB owner
	Rounds	Cost	Rounds	Cost from server to a DB owner	Round	Cost
PSI §5.1, PSU §7, PSI/PSU count §6.5	1	b	1	b	1	b
PSI verification §5.2, PSI/PSU count verification §6.5	1	2b	1	2b	1	2b
PSI sum §6.1 †	2	b(k + 1)	1	bk	1	bk
PSI sum verification §6.1.1 †	2	2b(k+1)	1	2b(k+1)	1	2b(k+1)
PSI average §6.2 †	2	b(2k+1)	1	2bk	1	2bk
PSI average verification †	2	2b(2k+1)	1	2b(2k+1)	1	2b(2k+1)
PSI maximum §6.3	2	b(k + 1)	2	b + 1	2	b + 2
PSI maximum identity revealing §6.3	2	b(k+1) + m	3	b + m + 2	2	b + m + 2

Notations. $b = Dom(A_C)$. k = # columns involved in aggregation operations. m = # DB owners. \uparrow : Not including the communication cost for computing PSI, since it requires sending the output to only one of the DB owners. This table shows data scanning rounds at the servers for executing the algorithms, data scanning rounds at the DB owner for interpolation of the results, and communication rounds between a server and a DB owner. Also, this table shows the cost in terms of the number of values a server needs to read for algorithms' execution, the number of values a DB owner needs to reads for interpolation, and the number of values a server sends to a DB owner.

Table 5: Complexities of the algorithms.

PHASE 4: *Final processing at the DB owners.* The DB owner either adds the additive shares or performs Lagrange interpolation on SSS to obtain the answer to the query.

The complexity of algorithms is presented in Table 5.

3.4 Security Property

As mentioned in the adversarial setting in §3.2, an adversarial server wishes to learn the (entire/partial) input and output data, while a DB owner may wish to know the data of other DB owners. Hence, a secure algorithm must prevent an adversary to learn the data (i) from the ciphertext representation of the data, (ii) from query execution due to access-patterns (i.e., the adversary can learn the physical locations of tuples that are accessed to answer the query), and (iii) from the size of the output (i.e., the adversary can learn the number of tuples satisfy the query). The attacks on a dataset based on access-patterns and output-size are discussed in [13, 40]. In order to prevent these attacks, our security properties are identical to the standard security definition as in [11, 12, 28]. An algorithm is privacy-preserving if it maintains DB owners' privacy, data/computation privacy from the servers, and performs identical operations regardless of the inputs.

Privacy from servers requires that datasets of DB owners must be hidden from the server, before/during/after any computation. In addition, two or more occurrences of a value in the dataset must be different at the server to prevent frequency analysis. In PSI/PSU, servers must not know whether a value is common or not, the number of DB owners having a particular value in the result set. In the case of aggregation operations, the output of aggregation over an attribute A_x corresponding to the attributes A_c involved in PSI or PSU should not be revealed to servers. Additionally, in the case of maximum/median/minimum query, servers must not know the maximum/minimum value and the idenity of the DB owner who possesses such values. Further, the protocol must ensure that the server's behavior in reading/sending the data must be identical for a particular type of query (e.g., PSI or PSU), thereby the server should not learn anything from query execution (i.e., hiding accesspatterns and output-sizes).

DB owner privacy requires that the DB owners must not learn anything other than their datasets and the final output of the computation. For example, in PSI/PSU queries, DB owners must only learn the intersection/union set, and they must not learn the number of DB owners that does not contain a particular value in their

datasets. Similarly, in the case of aggregation operations, DB owners must only learn the output of aggregation operation, not the individual values on which aggregation was performed.

Properties of verification. A verification method must be oblivious and find any misbehavior of servers when computing a query. We follow the verification properties from [41] that the verification method cannot be refuted by the majority of the malicious servers and should not leak any additional information.

4 ASSUMPTIONS & PARAMETERS

Different entities in Prism protocols are aware of the following parameters to execute the desired task, and commonly used parameters in this paper are presented in Table 6:

Parameters known to the initiator. The initiator knows all parameters used in Prism and distributes them to different entities (only once) as they join in PRISM protocols. Note that the initiator can select these parameters (such as η , δ) to be large to support increasing DB owners over time without updating parameters. Thus, when new DB owners join, the initiator simply needs to inform DB owners/servers about the increase in the number of DB owners in the system, but does not need to change *all* parameters.

Additionally, the initiator does the following: (i) Selects a polynomial ($\mathcal{F}(x) = a_{m+1}x^{m+1} + a_mx^m + \ldots + a_1x + a_0$, where $a_i > 0$) of degree more than m, where m is the number of DB owners, and sends the polynomial to all DB owners. This polynomial will be used during the maximum computation. Importantly, this polynomial $\mathcal{F}(x)$ generates values at different DB owners in an order-preserving manner, as will be clear in §6.3, and the degree of the polynomial must be more than m to prevent an entity, who has m different values generated using this polynomial, to reconstruct the secret value (a condition similar to SSS); and beyond m+1, the degree of the polynomial does not impact the security, in this case. (ii) Generates a permutation function \mathcal{PF}_i , and produces four different permutation functions that satisfy Equation 1:

$$\mathcal{PF}_{s1} \odot \mathcal{PF}_{db1} = \mathcal{PF}_{s2} \odot \mathcal{PF}_{db2} = \mathcal{PF}_{i}$$
 (1)

Here, the symbol \odot represents composition of the permutations, and these functions can be selected over a permutation group. The initiator provides \mathcal{PF}_{s1} and \mathcal{PF}_{s2} to all servers and \mathcal{PF}_{db1} and \mathcal{PF}_{db2} to all DB owners.

Parameters known to the announcer. The announcer S_a knows δ , a prime number used to define modulo addition for an Abelian group (§3.1). The announcer helps in maximum and median algorithms.

Notation	Meaning
$A_{\mathcal{C}}$	An attribute on which PSI/PSU executes
$Dom(A_c)$	domain of attribute A_c
$A_{\mathcal{X}}$	An attribute used in aggregation
m	Number of DB owners
\mathcal{DB}_i	The i th DB owner
$A(m)^{\phi}$	ϕ^{th} additive share of the number m
δ	A prime number defining modulo addition δ operation
$\mathbb{G}_{\mathcal{S}}$	Abelian group under modulo addition δ operation
g	Generator of a cyclic group
η	A prime number defining modulo multiplicative η operation
$\frac{\eta}{\eta'}$	$\eta \times \alpha$, where $\alpha > 1$
PRG	Pseudo-random number generator
S_a	The announcer
$egin{array}{c} \mathcal{S}_a \ \mathcal{S}_\phi \end{array}$	A server ϕ , where $\phi \in \{1, 2, 3\}$
$\mathcal{PF}_{s1}, \mathcal{PF}_{s2}$ $\mathcal{PF}_{db1}, \mathcal{PF}_{db2}$	The permutation functions known to servers
$\mathcal{PF}_{db1}, \mathcal{PF}_{db2}$	The permutation functions known to all DB owners.
$\mathcal{F}\mathcal{F}_i$	A permutation function known to the initiator
PF	A permutation function known to both servers and DB owners
$\chi = \{x_1, x_2, \dots, x_b\}$	A hash table at the j^{th} DB owner of length $b = \text{Dom}(A_c) $
$\chi = \{x_1, x_2, \dots, x_b\}$ $A(x_i)_i^{\phi}$	The ϕ^{th} additive share of an i^{th} element of χ_j of \mathcal{DB}_j
$\overline{x_i}$	The complement value of x_i
$\frac{\overline{x_j}}{\overline{\chi_j}}$	A table having the complement values of χ_j
$A(\chi)_{j}^{\phi}$	The ϕ^{th} additive share of the table χ_j
$A(\overline{\chi})_{j}^{\phi}$	The ϕ^{th} additive share of the table $\overline{\chi_j}$
$output_i^{S_{\phi}}$	The output computed for the i -th value at server \mathcal{S}_ϕ
θ	The modular subtraction operation
0	The modular addition operation

Table 6: Frequently used notations in the paper.

Parameters known to DB owners. All DB owners know the following parameters: (*i*) m, *i.e.*, the number of DB owners. (*ii*) $\delta > m$, (*iii*) η , where η is a prime number used to define modular multiplication for a cyclic group (§3.1). Note that DB owners do not know the generator g of the cyclic group. (*iv*) A common hash function. (*v*) The domain of the attribute A_c on which they want to execute PSI/PSU. Note that knowing the domain of the attribute A_c does not reveal that which of the DB owner has a value of the domain or not. (Such an assumption is also considered in prior work [37].) (*vi*) Two permutation functions \mathcal{PF}_{db1} and \mathcal{PF}_{db2} . (*vii*) The polynomial $\mathcal{F}(x)$ given by the initiator. (*viii*) A permutation function \mathcal{PF} , and the same permutation function will also known to servers.

PSI, PSU, sum, average, count algorithms are based on the assumptions 1-5. PSI verification, sum verification, count, and count verification algorithms are based on the assumptions 1-6. Maximum, maximum verification, and median algorithms are based on the assumptions 1-8.

Further, we assume that any DB owner or the initiator provides additive shares of m to servers for executing PSI, and the DB owners have only positive integers to compute the maximum. Since the current PSI maximum method uses modular operations (as will be clear in §6.3), we cannot handle floating point values directly. Nevertheless, we can find the maximum for a large class of practical situations, where the precision of decimal is limited, say k>0 digits by simply multiplying each number by 10^k and using the current PSI maximum algorithm. For example, we can find the maximum over $\{0.5, 8.2, 8.02\}$ by computing the maximum over $\{50, 820, 802\}$. Designing a more general solution that does not require limited precision is non-trivial.

Parameters known to servers. Servers know the following parameters: (*i*) m, $\delta > m$, the generator g of the cyclic (sub)group of order δ and $\eta' = \alpha \times \eta$ and $\alpha > 1$. Also, based on the group

theory, $\eta-1$ should be divisible by δ . Note that servers do not know η . (ii) A permutation function \mathcal{PF} , and recall that the same permutation function is also known to DB owners. (iii) Two permutation functions \mathcal{PF}_{s1} and \mathcal{PF}_{s2} . (iv) A common pseudo-random number generator \mathcal{PRG} that generates random numbers between 1 and $\delta-1$. Note that \mathcal{PRG} is unknown to DB owners. PSI, sum, and average algorithms are based on the assumptions 1. Maximum, maximum verification, and median algorithms are based on the assumptions 1,2. Count and its verification are based on the assumptions 1,3. PSU and its verification are based on the assumptions 1,4.

5 PRIVATE SET INTERSECTION (PSI) QUERY

This section, first, develops a method for finding PSI among m > 2 different DB owners on an attribute A_c (which is assumed to exist at all DB owners, §5.1) and presents a result verification method (§5.2). Later in §6.6, we present a method to execute PSI over multiple attributes and a method to reduce the communication cost of PSI.

5.1 PSI Query Execution

This section explains the method to execute PSI queries. Before going into details of the method, we first describe our proposed idea to compute PSI.

High-level idea. Each of m>2 DB owners uses a publicly known hash function to map distinct values of A_c attribute in a table of cells at most $|\mathrm{Dom}(A_c)|$, where $|\mathrm{Dom}(A_c)|$ refers to the size of the domain of A_c . Thus, if a value $a_j \in A_c$ exists at any DB owner, all DB owners must map a_j to an identical cell of the table. Then, all values of the table are outsourced in the form of additive shares to two non-communicating servers \mathcal{S}_{ϕ} , $\phi \in \{1,2\}$, that obliviously find the common items/intersection and return shared output vector (of the same length as the length of the received shares from DB owners). Finally, each DB owner adds the results to know the final answer.

Construction. We create the following construction over the elements of a group under addition and the elements of a cyclic group under multiplication. Note that we can select any cyclic group such that $\eta > m$.

$$(x+y) \bmod \delta = 0, (g^x \times g^y) \bmod \eta = 1$$
 (2)

Based on this construction, below, we explain PSI finding algorithm:

STEP 1: DB owners. Each DB owner finds distinct values in an attribute $(A_c,$ which exists at all DB owners, as per our assumption given in §4) and executes the hash function on each value a_i to create a table $\chi = \{x_1, x_2, \ldots, x_b\}$ of length $b = |\text{Dom}(A_c)|$. The hash function maps the value $a_i \in A_c$ to one of the cells of χ , such that the cell of χ corresponding to the value a_i holds 1; otherwise 0. It is important that each cell must contain only a single one corresponding to the unique value of the attribute A_c , and note that if a value $a_i \in A_c$ exists at any DB owner, then one corresponding to a_i is placed at an identical cell of χ at the DB owner. The table at \mathcal{DB}_j is denoted by χ_j . Finally, \mathcal{DB}_j creates additive secret-shares of each value of χ_j (i.e., additive secret-shares of either one or zero) and outsources the ϕ^{th} , $\phi \in \{1,2\}$, share to the server \mathcal{S}_{ϕ} . We use the notation $A(x_i)_i^{\phi}$ to refer to ϕ^{th} additive share of an i^{th} element

of χ_j of \mathcal{DB}_j . Recall that before the computation starts, the initiator informs the locations of servers to DB owners and vice versa (§3.2).

STEP 2: Servers. Each server S_{ϕ} ($\phi \in \{1, 2\}$) holds the ϕ^{th} additive share of the table χ (denoted by $A(\chi)_{j}^{\phi}$) of j^{th} (1 $\leq j \leq m$) DB

owners and executes Equation 3: $output_i^{\mathcal{S}_{\phi}} \leftarrow g^{((\oplus_{j=1}^{j=m}A(x_i)_j^{\phi})\ominus A(m)^{\phi})} \bmod \eta', (1 \leq i \leq b)$ where \oplus and \ominus show the modular addition and modular subtraction operations, respectively. We used the symbols \oplus and \ominus to distinguish them from the normal addition and subtraction. Particularly, each server S_{ϕ} performs the following operations: (i) modular addition (under δ) of the i^{th} additive secret-shares from all m DB owners, (ii) modular subtraction (under δ) of the result of the previous step from the additive share of m (i.e., $A(m)^{\phi}$), (iii) exponentiation by q to the power the result of the previous step and modulo by η' , and (iv) sends all the computed b results to the m DB owners.

STEP 3: DB owners. From two servers, DB owners receive two vectors, each of length b, and perform modular multiplication (under

 η) of outputs $output_i^{S_1}$ and $output_i^{S_2}$, where $1 \le i \le b$, i.e., $fop_i \leftarrow (output_i^{S_1} \times output_i^{S_2}) \bmod \eta \qquad (4)$ This step results in an output array of b elements, which may contain any value. However, if an i^{th} item of χ_j exists at all DB owners, then fop_i must be one, since \mathcal{S}_ϕ have added additive shares

of m ones at the i^{th} element and subtracted from additive share of *m* that results in $(q^0 \mod \eta') \mod \eta = 1$ at DB owner. Please see the correctness argument below after the example.

Value	Share 1	Share 2	Value	Share 1	Share 2	Value	Share 1	Share 2
1	4	-3	1	3	-2	1	2	-1
0	2	-2	1	4	-3	0	3	-3
1	3	-2	0	3	-3	1	4	-3
Table 7: DB.			Tal	ale 8. I	\mathcal{R}_{\circ}	Tak	1e 9. 1	\mathcal{R}_{α}

Example 5.1. Assume three DB owners: \mathcal{DB}_1 , \mathcal{DB}_2 , and \mathcal{DB}_3 ; see Tables 1, 2, and 3. For answering a query to find the common disease that is treated by each hospital, DB owners create their tables χ as shown in the first column of Tables 7, 8, and 9. For example, in Table 8, $\langle 1, 1, 0 \rangle$ corresponds to cancer, fever, and heart diseases, where 1 means that the disease is treated by the hospital. We select $\delta = 5$, $\eta = 11$, and $\eta' = 143$. Hence, the Abelian group under modulo addition contains {0, 1, 2, 3, 4}, and the cyclic (sub)group (with g = 3) under modulo multiplication contains $\{1, 3, 4, 5, 9\}$. Assume additive shares of $m = 3 = (1 + 2) \mod 5$.

STEP 1: DB Owners. DB owners generate additive shares as shown in the second and third columns of Tables 7, 8, and 9, and outsource all values of the second and third columns to S_1 and S_2 , respectively. STEP 2: Servers. The server S_1 will return the three values 27, 27, 81, by executing the following computation, to all three DB owners:

$$3((((4+3+2) \mod 5)-1) \mod 5) \mod 143 = 27$$

 $3((((2+4+3) \mod 5)-1) \mod 5) \mod 143 = 27$
 $3((((3+3+4) \mod 5)-1) \mod 5) \mod 143 = 81$

The server S_2 will return values 9, 1, and 1 to all three DB owners: $3((((-3-2-1) \mod 5)-2) \mod 5) \mod 143 = 9$ $3((((-2-3-3) \mod 5)-2) \mod 5) \mod 143 = 1$ $3((((-2-3-3) \mod 5)-2) \mod 5) \mod 143 = 1$

STEP 3: DB owners. The DB owner obtains a vector $\langle 1, 5, 4 \rangle$, by executing the following computation (see below). From the vector $\langle 1, 5, 4 \rangle$, DB owners learn that cancer is a common disease treated by all three hospitals. However, the DB owner does not learn anything more than this; note that in the output vector, the values 5 and 4 correspond to zero. For instance, \mathcal{DB}_1 , i.e., hospital 1, cannot learn whether fever and heart diseases are treated by hospital 2, 3, or not.

$$(27 \times 9) \mod 11 = 1$$

 $(27 \times 1) \mod 11 = 5$
 $(81 \times 1) \mod 11 = 4$

Correctness. When we plug Equation 3 into Equation 4, we obtain: $fop_{i} = (g^{(\bigoplus_{j=1}^{j=m} A(x_{i})_{j}^{1}) \ominus A(m)^{1}}$

$$\times g^{\left(\bigoplus_{j=1}^{j=m} A(x_i)_j^2\right) \ominus A(m)^2} \mod \eta') \mod \eta$$

$$= \left(g^{\left(\bigoplus_{j=1}^{j=m} (x_i)_j - m\right)} \mod \eta'\right) \mod \eta$$

We utilize the modular identity, i.e., $(x \mod \alpha \eta) \mod \eta = x \mod \eta$ η ; thus, $fop_i = g^{\left(\sum_{j=1}^{j=m} (x_i)_j - m\right)} \mod \eta$. Only when $\sum_{j=1}^{j=m} (x_i)_j = m$, the result of above expression is one. Otherwise, it is a nonzero

Information leakage discussion. We need to prevent information leakage at the server and at the DB owners.

- (1) Server perspective. The servers only know the parameters $\langle g, \delta, \eta' \rangle$ and may utilize the relations between q and η to guess η from η' . However, it will not give any meaningful information to servers, since the DB owner sends the elements of χ in additive shared form, and since servers do not communicate with each other, they cannot obtain the cleartext values of χ . Also, an identical operation is executed on all shares of m DB owners. Hence, access-patterns are hidden from servers, thereby the server cannot distinguish between any two values based on access-patterns. Further, the output of query is also in shared form and contains an identical number of bits. Thus, based on the output size, the server cannot know whether the value is common among DB owners or not.
- (2) DB owner perspective. When all DB owners do not have one at the i^{th} position of χ , we need to inform DB owners that there is no common value and not to reveal that how many DB owners do not have one at the i^{th} position. Note that the DB owner can learn this information, if they know g and α , since based on these values, they can compute what the servers have computed. However, unawareness of g and α makes it impossible to guess the number of DB owners that do not have one at the i^{th} position of χ . We can formally prove it as follows:

Lemma. A DB owner cannot deduce how many other DB owners do not have one at the i^{th} position of χ without knowing g.

Proof. According to the precondition, g is a generator of a cyclic group of order δ , where δ is a prime number. Thus, C = $\{g^0, g, g^2, \dots, g^{\delta-1}\}$ represents all items in the cyclic group. Assume that the output of Equation 4 is a number other than one, say β . Thus, we have $\beta = g^{x-m} \mod \eta$, where x represents the number of one at the *i*th position of χ_j , $1 \le j \le m$. When DB owners wish to know x, they must compute $\log_a \beta$. To solve it, they need to know g. Note that based on the characteristic of the cyclic group, there are less than $\delta - 1$ generators of C and co-prime to

 δ . Thus, $g^2, \dots, g^{\delta-1}$ may also be generators of the cyclic group. However, DB owners cannot distinguish which generator is used by the servers. Thus, DB owners cannot deduce the value of x, except knowing that $x \in [0, m-1]$. \blacksquare

5.2 PSI Result Verification

A malicious adversary or a hardware/software bug may result in the following situations, when computing PSI: (i) skip processing the i^{th} additive shares of all DB owners, (ii) replacing the result of the i^{th} additive shares by the computed result for j^{th} share, (iii) injecting fake values, or (iv) falsifying the verification method. This section provides a method for verifying the result of PSI.

High-level idea. Let g be a generator of a cyclic group under modulo multiplicative η operation, and $\eta' = \alpha \times \eta$, $\alpha > 1$. Thus, $(g^x \mod \eta) \times (g^{-x} \mod \eta) = 1$, and the idea of PSI verification lies in this equation. Recall that in PSI (§5.1), we used $(g^x \mod \eta)$, whose value 1 shows that the item exists at all DB owners. Now, we will use the term $(g^{-x} \mod \eta)$ for verification. Specifically, if the servers has performed their computations correctly, then Equation 5 must hold to be true:

$$((g^{(\bigoplus_{j=1}^{j=m} A(x_i)_j^{\phi}) - A(m)^{\phi}} \bmod \eta') \times (g^{\bigoplus_{j=1}^{j=m} \overline{A(x_i)_j^{\phi}}} \bmod \eta')) \bmod \eta = 1$$
(5)

where m is the number of DB owners, x_j is either 1 or 0 (as described in §5.1), and $\overline{x_j}$ is the complement value of x_j . Below, we describe the steps executed at the servers and DB owners.

STEP 1: DB owners. On the distinct values of an attribute A_c of their relations, the DB owner \mathcal{DB}_j executes a hash function to create the table χ_j that contains $b = |\mathrm{Dom}(A_c)|$ values (either 0 or 1). Further, \mathcal{DB}_j creates a table $\overline{\chi_j}$ containing b values, such that i^{th} value of $\overline{\chi_j}$ must be the complement of i^{th} value of χ_j . Then, \mathcal{DB}_j permutes the values of $\overline{\chi_j}$ using a permutation function \mathcal{PF}_{db1} (known to all DB owners only) and creates additive shares of each value of χ_j and $\overline{\chi_j}$, prior to outsourcing to servers. The reason of using \mathcal{PF}_{db1} will be clear soon.

STEP 2: Servers. Each server \mathcal{S}_{ϕ} holds the ϕ^{th} additive share of χ (denoted by $A(\chi)_j^{\phi}$) and $\overline{\chi}$ (denoted by $A(\overline{\chi})_j^{\phi}$) of j^{th} DB owner and executes the following operation:

and executes the following operation:
$$output_{i}^{S_{\phi}} \leftarrow g^{((\bigoplus_{j=1}^{j=m} A(x_{i})_{j}^{\phi}) \ominus A(m)^{\phi})} \mod \eta', (1 \le i \le b) \qquad (6)$$

$$Vout_{i}^{S_{\phi}} \leftarrow g^{((\bigoplus_{j=1}^{j=m} A(\overline{x_{i}})_{j}^{\phi}))} \mod \eta', (1 \le i \le b) \qquad (7)$$

Equation 6 is used to find the common item at the server and is identical to Equation 3, given in §5.1. In Equation 7, each server \mathcal{S}_{ϕ} performs the following operations: (i) modular addition (under δ) of the i^{th} additive shares of $\overline{\chi}$ from m DB owners, (ii) exponentiation by g to the power the result of the previous step, under modulus η' ; and (iii) sends the computed results $output^{\mathcal{S}_{\phi}}[]$ and $Vout^{\mathcal{S}_{\phi}}[]$ to all DB owners.

STEP 3: DB owners. From two servers, DB owners receive $output^{S_{\phi}}[]$ and $Vout^{S_{\phi}}[]$ (each of length b), permute back the values of $Vout^{S_{\phi}}[]$ (using the reverse permutation function, since they

used \mathcal{PF}_{db1} on $\overline{\chi}$, which results in $Vout^{S_{\phi}}[]$ at servers) to obtain $pvout^{S_{\phi}}[]$, and execute the following:

$$r_1 \leftarrow output_i^{S_1} \times output_i^{S_2} \mod \eta$$
 (8)

$$r_2 \leftarrow pvout_i^{S_1} \times pvout_i^{S_2} \mod \eta$$
 (9)

$$r_1 \times r_2 \bmod \eta ? 1 \tag{10}$$

If the DB owner finds the output of $r_1 \times r_2$ equals to one for all b values, it shows that the servers have executed the computation correctly.

	Value	Share 1	Share 2		Value	Share 1	Share 2	Value	Share 1	Share 2	
- 1	0	2	-2	Ш	0	2	-2	0	4	-4	
	1	0	1		0	3	-3	1	1	0	
	0	1	-1		1	4	-3	0	1	-1	
	Table 10: \mathcal{DB}_1				Tab	le 11: '	$\overline{\mathcal{D}\mathcal{B}_{2}}$.	Tab	Table 12: \mathcal{DB}_2		

Example 5.2.1. We verify PSI results of Example 5.1.1. Suppose $\delta = 5$, $\eta = 11$, and $\eta' = 143$, as assumed in Example 5.1.1.

STEP 1: DB owners. DB owners find the reverse of χ (as shown in the first column of Tables 10, 11, and 12) and generate additive shares; see the second and third columns of Tables 10, 11, and 12. Note that here for simplicity, we do not permute the values or shares.

STEP 2: Servers. The server S_1 will return the three values 27, 81, 3, by executing the following computation, to all three DB owners:

$$3^{((2+2+4) \mod 5)} \mod 143 = 27$$

 $3^{((0+3+1) \mod 5)} \mod 143 = 81$
 $3^{((1+4+1) \mod 5)} \mod 143 = 3$

The server S_2 will return three values 7, 27, and 1 to all three DB owners:

$$3^{((-2-2-4) \mod 5)} \mod 143 = 9$$

 $3^{((1-3+0) \mod 5)} \mod 143 = 27$
 $3^{((-1-3-1) \mod 5)} \mod 143 = 1$

STEP 3: DB owners. The DB owner obtains a vector $\langle 1, 9, 8 \rangle$, by executing the following computation:

$$(27 \times 9) \mod 11 = 1$$

 $(81 \times 27) \mod 11 = 9$
 $(3 \times 1) \mod 11 = 3$

Now, the DB owner executes the following for verifying PSI results, $1 \times 1 \mod 11 = 1$, $5 \times 9 \mod 11 = 1$, and $4 \times 3 \mod 11 = 1$, where 1, 5, 4 are the final output at DB owner in Example 5.1.1. The output 1 indicates that the servers executed the computation correctly. \blacksquare

Correctness. First, we need to argue that the processing at servers works correctly. Assume that the DB owner does not implement \mathcal{PF}_{db1} on elements of $\overline{\chi}$, and computation at servers is executed in cleartext. Thus, on the values of χ , servers add i^{th} value of each $\chi_j = \{x_i\}$ $(1 \leq j \leq m, 1 \leq i \leq b)$ and subtract the results from m. It will result in a number, say $a \in \{-m+1,0\}$. On the other hand, servers add i^{th} values $\overline{\chi}_j$, and it will result in a number, say $b \in \{0,m\}$, i.e., the number of ones at DB owners at the i^{th} position of χ . To hide the value of a and b from servers, they execute operations on additive shares of χ and $\overline{\chi}$, and take a modulus exponent (i.e., $r_1 \leftarrow g^a$ and $r_2 \leftarrow g^b$) to hide a and b from DB owners. Since a = -b or a = b = 0, $r_1 \times r_2 \mod \eta = 1$, and this shows that the server executed the correct operation.

Now, we show why the verification method will detect any abnormal computation executed by servers. Note that servers may skip to

The consider i^{th} , j^{th} , and k^{th} values of $\chi_1 = \{1,0,0\}$, $\chi_2 = \{0,1,0\}$, $\chi_3 = \{1,1,1\}$. Here, after Step 3, DB owners will learn three random numbers, such that the first two random numbers will be identical. Based on this, DB owner can only know that the sum of i^{th} and j^{th} position of χ is identical. However, it will not reveal how many positions have 0 or 1 at i^{th} or j^{th} positions.

process all/some values of χ and $\overline{\chi}$. For example, servers may process only $x_1 \in \chi, \overline{x_1} \in \overline{\chi}$, and send the results corresponding to x_1 , $\overline{x_1}$ as the results of all remaining b-1 values. Such a malicious operation of servers will provide a legal proof (i.e., $r_1 \times r_2 \mod \eta = 1$) at DB owners that servers executed the computation correctly, (since values of $\overline{\chi}$ was not permuted). Thus, we used permutation over the values of $\overline{\chi}$ and/or additive shares of $\overline{\chi}$. Now, to break the verification method and to produce $r_1 \times r_2 \mod \eta = 1$ for an i^{th} value of χ , servers need to find the correct value in $\overline{\chi}$ corresponding to an i^{th} value of χ (among the randomly permuted shares). Hence, the removal of any results from the output will be detected.

Now, we show why the verification method can detect fake data insertion by servers. For a malicious server S_1 to successfully inject a fake tuple (*i.e.*, undetected during verification), it should know the correct position of some element in both $A(\chi)_j^1$ and $A(\overline{\chi})_j^1$. Since $A(\overline{\chi})_j^1$ is a permuted vector of size $b = |\mathrm{Dom}(A_c)|$, the probability of finding the correct element in $A(\overline{\chi})_j^1$ corresponding to an element of $A(\chi)_j^1$ will be $1/b^2$. E.g., in our experiments, the domain size is 5M (or 20M) values, making the above probability infinitesimal ($< 10^{-13}$).²

Additional security. We implemented \mathcal{PF}_{db1} on the elements of $\overline{\chi}$. We can, further, permute additive shares of both χ and $\overline{\chi}$ using different permutation functions, to make it impossible for both servers to find the position of a value in $A(\chi)_j^{\phi}$ and $A(\overline{\chi})_j^{\phi}$, $\phi \in \{1, 2\}$. Thus, servers cannot break the verification method, and any malicious activities will be detected by DB owners.

Information leakages discussion. The verification method will not reveal any non-desired information to servers and DB owners, and arguments for information leakage follow the similar ways as given for PSI computation in §5.1.

6 AGGREGATION OPERATION OVER PSI

Prism supports both summary and exemplar aggregations. Below, we describe how Prism implements sum §6.1, average §6.2, maximum §6.3, median §6.4 and count operations §6.5. Also, in our discussion below, we will consider set-based operation PSI on a single attribute A_c . §6.6 will extend the discussions to support PSI over on multiple attributes and over a large-size domain.

6.1 PSI Sum Query

A PSI sum query computes the sum of values over an attribute corresponding to common items in another attribute; see example given in §2. This section develops a method based on additive, as well as, multiplicative shares, where additive shares find common items over an attribute A_c and multiplicative shares (SSS) finds the sum of shares of an attribute A_x corresponding to the common items in A_c . This method contains the following steps:

STEP 1: DB owners. \mathcal{DB}_j creates their χ_j table over the distinct values of A_c attribute by following STEP 1 of PSI; see §5. Here, $\chi_j = \{\langle x_{i1}, x_{i2} \rangle\}$, where $1 \leq i \leq b$ and $b = |\text{Dom}(A_c)|$, *i.e.*, the i^{th} cell of χ_j contains a pair of values, $\langle x_{i1}, x_{i2} \rangle$, where (i) $x_{i1} = 1$, if a value $a_i \in A_c$ is mapped to the i^{th} cell, otherwise, 0; and (ii)

 x_{i2} contains the sum of values of A_x attribute corresponding to a_i ; otherwise, 0. \mathcal{DB}_j creates additive shares of x_{i1} (denoted by $A(x_{i1})_j^{\phi}$, $\phi = \{1, 2\}$) and sends to two servers \mathcal{S}_1 and \mathcal{S}_2 . Also, \mathcal{DB}_j creates SSS of x_{i2} (denoted by $S(x_{i2})_j^{\phi}$, $\phi = \{1, 2, 3\}$) and sends to three servers \mathcal{S}_1 , \mathcal{S}_2 , and \mathcal{S}_3 .

STEP 2: Servers. Servers S_1 and S_2 find common items using additive shares by implementing Equation 3 and send all computed b results to all DB owners. Since the result is in additive shared form, it cannot be multiplied to SSS. Thus, servers send the output of PSI to one of the DB owners selected randomly and wait to receive multiplicative shares corresponding to common items. The reason of randomly selecting only one DB owner is just to reduce the communication overhead of sending/receiving additive/multiplicative shares, and it does not impact the security. Note that all DB owners can receive the PSI outputs and generate multiplicative shares.

STEP 3: DB owners. On receiving b values, the DB owner finds the common items by executing Equation 4 and generates a vector of length b having 1 or 0 only, where 0 is obtained by replacing random values of fop. Finally, the DB owner creates three SSS of each of the b value, denoted by $S(z_i)^{\phi}$, $\phi = \{1, 2, 3\}$, and sends to three servers.

STEP 4: Servers. Servers $S_{\phi,\phi=\{1,2,3\}}$, execute the following:

$$sum_i^{\mathcal{S}_{\phi}} \leftarrow \sum_{j=1}^{j=m} S(x_{i2})_j^{\phi} \times S(z_i)^{\phi}, 1 \le i \le b$$
 (11)

Each server multiplies $S(z_i)^{\phi}$ by $S(x_{i2})^{\phi}_{j}$ of each DB owner, adds the results, and sends them to all DB owners.

STEP 5: DB owners. From three servers, all DB owners receive three vectors, each of length b, and perform Lagrange interpolation on each i^{th} value of the three vectors. Thus, the DB owner knows two things: (i) the common item in A_c attribute, and (ii) the sum of the value in A_x corresponding to the common items in A_c . §6.1.2 will extend this method in which we will reveal to DB owners only the sum of the values corresponding to the common items, but not the common items.

Example 6.1.1 Consider the three DB owners: \mathcal{DB}_1 , \mathcal{DB}_2 , and \mathcal{DB}_3 ; see Tables 1, 2, and 3, and consider a query to find the sum of the cost corresponding to the common disease that is treated by each hospital. In this example, we select $\delta = 5$, $\eta = 11$, and $\eta' = 143$. Hence, the Abelian group under modulo addition contains $\{0, 1, 2, 3, 4\}$, and the cyclic (sub)group (with g = 3) under modulo multiplication contains $\{1, 3, 4, 5, 9\}$. Assume additive shares of $m = 3 = (1 + 2) \mod 5$.

STEP 1: DB Owners. DB owners generate additive shares corresponding to the diseases, as we did in Example 5.1, and shown in the second and third columns of Tables 13, 14, and 15. Also, DB owners find the cost group by diseases, as shown in the fourth column of Tables 13, 14, and 15. Then, DB owners select polynomials of the same degree and create three multiplicative shares of the cost, as shown in sixth, seventh, and eighth columns of Tables 13, 14, and 15. Additive shares and multiplicative shares are outsourced to the servers.

STEP 2: Servers. Servers S_1 and S_2 compute PSI as we did in STEP 2 of Example 5.1 and send the output to one of the DB owners, say \mathcal{DB}_1 .

 $^{^2}$ If the domain size is small, we can increase its size by adding fake values to bind the probability of adversary being able to inject fake data.

Value	Share 1	Share 2	Cost	Polynomial	CShare 1	CShare 2	CShare 3
1	4	-3	300	x + 300	301	302	303
0	2	-2	0	300x + 0	300	600	900
1	3	-2	300	2x + 300	302	304	306

Table 13: \mathcal{DB}_1 shares for PSI sum.

-	Value	Share 1	Share 2	Cost	Polynomial	CShare 1	CShare 2	CShare 3
	1	3	-2	100	2x + 100	102	104	106
	1	4	-3	120	x + 120	121	122	123
	0	3	-3	0	50x + 0	50	100	150

Table 14: \mathcal{DB}_2 shares for PSI sum.

Value	Share 1	Share 2	Cost	Polynomial	CShare 1	CShare 2	CShare 3
1	2	-1	1000	x + 1000	1001	1002	1003
0	3	-3	10	10 + x	10	20	30
1	4	-3	500	x + 500	501	502	503

Table 15: \mathcal{DB}_3 shares for PSI sum.

STEP 3: DB owner. \mathcal{DB}_1 finds PSI as we did in STEP 3 of Example 5.1, replaces random values (the output of STEP 3 computation in Example 5.1 by zero), and creates multiplicative of one and zero, as shown in Table 16:

PSI output		Polynomial	PSIShare 1	PSIShare 2	PSIShare 3
1	1	x + 1	2	3	4
9	0	2x + 0	2	4	6
3	10	$3x \pm 0$	3	6	0

Table 16: \mathcal{DB}_1 creating multiplicative shares of PSI outputs.

STEP 4: Servers. On receiving multiplicative shares of PSI outputs from \mathcal{DB}_1 , servers execute the following computations. \mathcal{S}_1 executes the following computation and returns 2808, 862, 2559 to all DB owners.

$$2 \times (301 + 102 + 1001) = 2808$$

 $2 \times (300 + 121 + 10) = 862$
 $3 \times (302 + 50 + 501) = 2559$

 \mathcal{S}_2 executes the following computation and returns 4224, 2968, 5436 to all DB owners.

$$3 \times (302 + 104 + 1002) = 4224$$

 $4 \times (600 + 122 + 20) = 2968$
 $6 \times (304 + 100 + 502) = 5436$

 \mathcal{S}_3 executes the following computation and returns 4224, 2968, 5436 to all DB owners.

$$4 \times (303 + 106 + 1003) = 5648$$

 $6 \times (900 + 123 + 30) = 6318$
 $9 \times (306 + 150 + 503) = 8631$

STEP 5: DB owner. DB owners perform Lagrange interpolation over ⟨2808, 4224, 5648⟩, ⟨862, 2968, 6318⟩, ⟨2559, 5436, 8631, and it results in values 1400, 0, 0, i.e., the sum of the cost corresponding to the common disease, i.e., cancer, is 1400. ■

Correctness. The correctness of PSI method can be argued similarly as presented in §5. PSI operation produces one (if an item is common at all DB owners) or random numbers (otherwise) that will be replaced by zero. Such 0 or 1 values are converted into multiplicative shares using SSS in STEP 3. Since servers multiply an i^{th} SSS (which is zero or one, according to PSI output) in STEP 4 to the i^{th} SSS of A_x and then add all i^{th} values of A_x , it will result in either zero or the sum of shares over the A_x attribute (outsourced by DB owners). Thus, servers computes the sum of the shares corresponding to only common items among DB owners.

Information leakage. Below we discuss what the servers and DB owners should not learn during PSI sum query execution.

(1) Server perspective. Servers must not learn: (i) the actual values in A_X attribute, and it is achieved since the values in the A_X attribute are in SSS form. (ii) the common item by observing the multiplicative shares received from one of the DB owners in STEP 3, and

it is achieved since each server receives $\mathrm{Dom}(A_c)$ multiplicative shares regardless of the number of common items. (iii) the sum of A_x 's values corresponding to common items in the A_c attribute, and it is achieved since servers perform identical operations on each SSS value (in Step 4) that prevent any information leakage based on access-patterns. Thus, servers neither learn the common item nor the sum of shares.

(2) DB owners perspective. DB owners must not learn anything more than the sum of values over A_x attribute corresponding to common items in A_c attribute. Since DB owners receive the result of multiplication of SSS values, any non-common value (which is represented as zero in multiplicative share form after STEP 3) in A_c attribute results in zero as the sum of all the value in A_x, while only common values (which are represented as one in multiplicative share form after STEP 3) produce the legal output.

Note: Sum of all the values corresponding to all common items. Assume that there are multiple common values (e.g., diseases such as cancer and flu are common diseases in our example), and the DB owner wishes to know the sum of cost corresponding to all common disease. It means that the DB owner wish to learn the sum of the cost corresponding to cancer and flu. Note that for doing this the DB owner does not first need to know the cost corresponding of cancer and flu, and then, add the cost at their end. Of course, it will reveal the cost corresponding to individual common items. In our approach, the servers can add all the values (i.e., the sum corresponding to the common diseases) after executing the abovementioned Step 4 and send the final output to the DB owners. After interpolation, the DB owner will receive the desired answer under complete security requirements, i.e., the DB owner will learn the sum of the cost corresponding to cancer and flu. Note that such an operation is possible because the cost is stored using multiplicative sharing techniques that is also additive homomorphic.

6.1.1 PSI Sum Verification. PSI sum verification requires to verify two things: the common items in A_c and the sum of value of A_x corresponding to the common items. We verify common items using PSI verification method §5.2. For sum verification, we do the following:

STEP 1: DB owner. \mathcal{DB}_j creates three vectors: (i) $\chi_j = \{\langle x_{i1}, x_{i2} \rangle\}$ as in STEP 1 of PSI Sum, (ii) $\overline{\chi_j} = \{\langle \overline{x_{i1}} \rangle\}$, i.e., $\overline{\chi_j}$ contains complement of each value x_{i1} in a permuted order using a permutation function \mathcal{PF}_{db1} , as we did in STEP 1 of PSI verification, and (iii) $\chi'_j = \{\langle px_{i2} \rangle\}$ that contain x_{i2} of χ_j in a permuted order using a permutation function \mathcal{PF}_{db2} . Recall that \mathcal{PF}_{db1} and \mathcal{PF}_{db2} are only known to all DB owners. Here, x_{i1} and $\overline{x_{i1}}$ are used to verify

PSI, as explained in §5.2. The values x_{i2} and χ'_j are used to verify the sum. \mathcal{DB}_j creates SSS of $\langle x_{i2}, px_{i2} \rangle$ and additive shares of $\langle x_{i1}, \overline{x_{i1}} \rangle$.

STEP 2: Servers. Servers find PSI, execute PSI verification method by Equations 3,6,7, and send two output vectors each of length *b* to all DB owners.

STEP 3: DB owners. DB owners verify PSI output using Equations 8-10. Additionally, *only one of the DB owners* generates two vectors Γ_1 and Γ_2 , each of length b having 1 or 0 only, corresponding to common items outputs. Also, it permutes Γ_2 using \mathcal{PF}_{db2} , and creates SSS of each value in both vectors, prior to send to three servers. We denote SSS of $\gamma_i \in \Gamma_1$ by $S(\gamma_i)^{\phi}$ and SSS of $\rho \in \Gamma_2$ by $S(\rho_i)^{\phi}$.

Step 4: Servers. Servers $S_{\phi,\phi=\{1,2,3\}}$, execute the following:

$$sum_{i}^{\mathcal{S}_{\phi}} \leftarrow \sum_{j=1}^{j=m} S(x_{i2})_{j}^{\phi} \times S(\gamma_{i})^{\phi}, 1 \le i \le b$$
 (12)

$$vsum_i^{S_{\phi}} \leftarrow \sum_{j=1}^{j=m} S(px_{i2})_j^{\phi} \times S(\rho_i)^{\phi}, 1 \le i \le b$$
 (13)

STEP 5: DB owners. On receiving $sum_i^{S_\phi}$ and $vsum_i^{S_\phi}$ from three servers, DB owners perform Lagrange interpolation on each i^{th} $sum_i^{S_\phi}$ and on each i^{th} $vsum_i^{S_\phi}$. This step will result in two output vectors, say o_1 and o_2 , each of length b. The values of the vector o_2 are permuted back, using a function that was used by DB owners in STEP 1 above to permute the values of $\overline{\chi}_j$. If all i^{th} positions of both the vectors match, it shows servers have executed the computation correctly.

Correctness. We can argue PSI result verification, as in the case of §5.2, using x_{i1} values of the vector χ_j and $\overline{\chi_j}$. Recall that to verify the sum, DB owners outsource two vectors each of size $b = \text{Dom}(A_c)$, where the first vector contains multiplicative shares x_{i2} (i.e., the sum of A_x values corresponding to $a_i \in A_c$) and the another is χ'_j containing all values of the first vector in a permuted order. For a malicious server S_1 to successfully inject fake sum of values or executing a wrong computation (i.e., undetected during verification), it should know the correct position of some elements in both the first and second vectors. Due to the permuted second vector, the probability of finding the correct element in the second vector is $1/b^2$. Also, a wrong computation or fake value insertion at any position, say i, will result in non-identical i^{th} values of the vectors o_1 and o_2 in Step 5 above.

Information leakage discussion. The verification method will not reveal any non-desired information to servers and DB owners, and arguments for information leakage follow the similar ways as given for PSI sum computation in §6.1.

6.1.2 A Variant of PSI Sum. A variant of PSI sum problem is one in which we wish to reveal only the sum of values in A_x attribute corresponding to the common items without revealing the common item. For example, if we wish to find the only the cost of treatment corresponding to the common disease treated by all hospitals (see Table 1, 2, 3), then the output should be 1400, and the DB owner must not learn that this amount is corresponding to cancer. Such a problem has been motivated and considered in [39].

Our PSI sum method can be easily extended to support such a query, as follows: In Step 2 of §6.1, severs S_1 and S_2 perform a

permutation function, say \mathcal{PF}_{s1} on the output of Step 2 before sending them to one of the DB owners. In Step 4, on receiving the multiplicative shares from the DB owners, servers first permute back the multiplicative shares and then execute the computation given in Step 4 of §6.1. Finally, before sending the output of Step 4, servers perform a permutation function, say \mathcal{PF}_{s2} . Thus, in Step 5 of §6.1, after executing Lagrange interpolation, DB owners only learn the sum of values corresponding to the common items in A_c .

6.2 PSI Average Query

A PSI average query on cost column corresponding to the common disease in Tables 1-3 returns {Cancer, 280}. PSI average query works in a similar way as PSI sum query. In short, \mathcal{DB}_j creates $\chi_j = \{\langle x_{i1}, x_{i2}, x_{i3} \rangle\}$, where $1 \leq i \leq b$, $b = |\mathrm{Dom}(A_c)|$, and x_{i1}, x_{i2} are identical to the values we created in Step 1 of PSI sum (§6.1). The new value x_{i3} contains the number of tuples at \mathcal{DB}_j corresponding to x_{i1} . For example, in case of Table 1, one of the values of χ_1 will be { $\langle \mathrm{Cancer}, 300, 2 \rangle$ }, *i.e.*, Table 1 has two tuples corresponding to Cancer and cost 300. All values x_{i3} are outsourced in multiplicative share form. Then, we follow Steps 2 and 3 of PSI sum. In Step 4, the servers also multiply the received i^{th} SSS values corresponding to the common value to x_{i2}, x_{i3} and add the values. Finally, in Step 5, DB owners interpolate vectors corresponding to all b values of x_{i2}, x_{i3} and find the average by dividing the values appropriately.

Correctness: can be argued similar to PSI sum.

Information leakage: can be argued similar to PSI sum. Note that here we reveal the total number of tuples and the sum of values corresponding to the common values.

6.3 PSI Maximum Query

This section develops a method for finding the maximum value in an attribute A_X corresponding to the common values in A_C attribute; refer to §2 for PSI maximum example. Here, our objective is to prevent the adversarial server from learning: (i) the actual maximum values outsourced by each DB owner, (ii) what is the maximum value among DB owners and which DB owners have the maximum value. We allow all the DB owners to know the maximum value and/or the identity of the DB owner(s) having the maximum value. We use pick color to highlight the part that is used to reveal the identity of DB owners having maximum to distinguish which part of the algorithm can be avoided based on the security requirements.

In this method, *each DB owner uses the polynomial* $\mathcal{F}(x)$ given by the initiator; see §4 to find how we created $\mathcal{F}(x)$. Note that we use this polynomial to generate values at different DB owners in an order-preserving manner by executing the following STEP 3 and Equation 14.

The method contains at most three rounds, where the first round finds the common values in an attribute A_c by using STEPS 1-3, the second round finds the maximum value in an attribute A_x corresponding to common items in A_c using STEPS 4-5a, the last round finds DB owners who have the maximum value using STEPS 5b-7. Note that **the third round is not always required**, if (i) we do not want to reveal the identity of the DB owner having the maximum value, or (ii) values in A_x column across all DB owners are unique.

STEP 1 at DB owner and STEP 2 at servers. These two steps are identical to STEP 1 and STEP 2 of PSI query execution method (given in §5).

STEP 3: DB owner. On the received outputs (of STEP 2) from servers, DB owners find the common item in the attribute A_c , as in STEP 3 of PSI query execution method (§5). Now, to find the maximum value in the attribute A_x corresponding to the common item in A_c , DB owners proceeds as follows:

For the purpose of simplicity, we assume that there is only one common item, say y^{th} item. \mathcal{DB}_i finds the maximum, say \mathcal{M}_{iy} , in the attribute A_x of their relation corresponding to the common item y. Note that since we assume only one common element, we refer to the maximum element \mathcal{M}_{iy} by \mathcal{M}_i . \mathcal{DB}_i executes Equation 14 to produce values at DB owners in an order-preserving manner:

$$v_i \leftarrow \mathcal{F}(\mathcal{M}_i) + r_i \tag{14}$$

 \mathcal{DB}_i implements the polynomial $\mathcal{F}()$ on \mathcal{M}_i and adds a random number r_i (selected in a range between 0 and \mathcal{M}_i^m), and it produces a value v_i . Finally, \mathcal{DB}_i creates additive shares of v_i (denoted by $A(v)_i^{\phi}$) and sends them to servers S_{ϕ} , $\phi = \{1,2\}$. Note that even if $k \geq 2$ DB owners have the same maximum value \mathcal{M}_i , by this step, the value v will be different at those DB owners, with a high probability, $1 - \frac{1}{(\mathcal{M}_i)^{(k-1)m}}$, (depending on the range of r_i). Also, if any two numbers $\mathcal{M}_i < \mathcal{M}_j$, then $\mathcal{F}(\mathcal{M}_i) + r_i < \mathcal{F}(\mathcal{M}_j)$ will hold.

STEP 4: Servers. Each server S_{ϕ} executes the following operation: $input^{S_{\phi}}[i] \leftarrow A(v)_{i}^{\phi}, 1 \leq i \leq m; output^{S_{\phi}}[] \leftarrow \mathcal{PF}(input^{S_{\phi}}[])$ Server S_{ϕ} collects additive shares from each DB owner and places them in an array (denoted by $input^{S_{\phi}}[]$), on which S_{ϕ} executes the permutation function \mathcal{PF} . Then, they send the output the permutation function, *i.e.*, $output^{S_{\phi}}[]$, to the announcer S_a that executes the following:

$$foutput^{S_a}[i] \leftarrow output^{S_1}[i] + output^{S_2}[i], 1 \le i \le m$$

$$max, index \leftarrow FindMax(foutput^{S_a}[])$$
(15)

 \mathcal{S}_a adds the i^{th} outputs received from \mathcal{S}_1 and \mathcal{S}_2 , and compares all those numbers to find the maximum number (denoted by max). Also, \mathcal{S}_a produces the index position (denoted by index) corresponding to the maximum number in $foutput^{\mathcal{S}_3}[]$. Finally, \mathcal{S}_a creates additive secret-shares of max (denoted by $A(max^{\mathcal{S}_\phi})$, $\phi \in \{1,2\}$), as well as, of index (denoted by $A(index)^{\mathcal{S}_\phi}$), and sends them to \mathcal{S}_ϕ ($\phi \in \{1,2\}$) that forwards such additive shares to DB owners. Note that if the protocol does not require to reveal the identity of the DB owner having the maximum value, \mathcal{S}_a does not send additive shares of index.

STEP 5a: DB owner. Now, the DB owners' task is to find the maximum value and/or the identity of the DB owner who has the maximum value. To do so, each DB owner performs the following:

$$\max \leftarrow A(\max)^{S_1} + A(\max)^{S_2} \tag{17}$$

index $\leftarrow A(index)^{S_1} + A(index)^{S_2}$, $pos \leftarrow \mathcal{RPF}(index)$ (18) The DB owner finds the identity of the DB owner having the maximum value by adding the additive shares and by implementing reverse permutation function \mathcal{RPF} . Note that \mathcal{RPF} works since \mathcal{PF} is known to DB owners and servers (see Assumptions given in §4). To find the maximum value, they implement $\mathcal{F}(z)$ and $\mathcal{F}(z+1)$ and

evaluate $\mathcal{F}(z) \leq \max \langle \mathcal{F}(z+1)$, where $z \in \{1, 2, ...\}$. If this condition holds to be true, then z is the maximum value, and if $z = \mathcal{M}_i$, then the i^{th} DB owner knows that he/she holds the maximum value. Obviously, if the i^{th} DB owner does not hold the maximum value, then $\mathcal{M}_i < \mathcal{F}(\mathcal{M}_i) + r_i < \mathcal{F}(\mathcal{M}_i+1) \leq \mathcal{F}(z) \leq \max$.

STEP 5b: DB owner. Note that by the end of STEP 5a, the DB owners know the maximum value and the identity of the DB owner having the same maximum value, due to pos. However, if there are more than one DB owner having the maximum value, the other DB owners cannot learn about it. The reason is: the server S_a can find only the maximum value, while, recall that, if more than one DB owners have the same maximum value, say \mathcal{M} , they produce a different value, due to using different random numbers in STEP 3 (Equation 14). Thus, we need to execute this step 5b to know all DB owners having the maximum value.

After comparing its maximum values against max, \mathcal{DB}_i knows whether it possesses the maximum value or not. Depending on this, \mathcal{DB}_i generates a value $\alpha_i = 0$ or $\alpha_i = 1$, creates additive shares of α_i , and sends to \mathcal{S}_{ϕ} , $\phi \in \{1, 2\}$.

STEP 6: Servers. Server S_{ϕ} allocates the received additive shares to a vector, denoted by fpos, and sends the vector fpos to all DB owners, *i.e.*, $fpos^{S_{\phi}}[i] \leftarrow A(\alpha)_{i}^{S_{\phi}}$, $1 \le i \le m$.

STEP 7: DB owner. Each DB owner adds the received additive shares to obtain the vector fpos[].

fpos $[i] \leftarrow fpos^{S_1}[i] + fpos^{S_2}[i], 1 \le i \le m$ (19) By fpos[], DB owners discover which DB owners have the maximum value, since, recall that in STEP 5, \mathcal{DB}_i that satisfies the condition $(\mathcal{F}(\mathcal{M}_i) \le \max < \mathcal{F}(\mathcal{M}_i + 1))$ requests \mathcal{S}_{ϕ} to place additive share of 1 at $fpos^{S_{\phi}}[i]$.

Example 6.3.1. Assume $\eta = 5003$. Refer to Tables 1-3, and consider that all hospitals wish to find the maximum age of a patient corresponding to the common disease and which hospitals treat such patients. We assume that all hospitals know cancer as the common disease.

In Step 3, all hospitals, *i.e.*, DB owners, find their maximum values in the attribute Age corresponding to common disease and implement $\mathcal{F}(x) = x^4 + x^3 + x^2 + x + 1$, sent by the initiator.

$$\mathcal{F}(6) = 1555 + 216 = 1771 = (5000 - 3229) \mod 5003$$

 $\mathcal{F}(8) = 4681 + 1 = 4682 = (5500 - 818) \mod 5003$
 $\mathcal{F}(8) = 4681 + 319 = 5000 = (2500 + 2500) \mod 5003$

Further, they add random numbers (216, 1, 319) and create additive shares, which are outsourced to S_1 and S_2 . In Step 4, S_1 holds $\langle 5000, 5500, 2500 \rangle$, permutes them, and sends to S_a . S_2 holds $\langle -3229, -818, 2500 \rangle$, permutes them, and sends to S_a .

 S_a obtains $\langle 4682, 5000, 1771 \rangle$ by adding the received shares from S_1 , S_2 , and finds 5000 as the maximum value and 'Hospital 2' to which the value belongs. Finally, S_a creates additive shares of 5000 = (4000 + 1000) mod 5003, additive shares of the identity of the DB owner as 2 = (200 - 198) mod 5003, and sends to DB owners via S_1 , S_2 .

In Step 5a, all hospitals will know the maximum value as 5000 (with random value added) and identity of the DB owner as 2 on which they implement the reverse permutation function to obtain

 $[\]frac{1}{3}$ For reducing computation cost, we may select number z similar to binary search method.

the correct identity as 'Hospital 3'. Then, 'Hospital 1' knows that they do not hold the maximum, since $\mathcal{F}(6)+216<\mathcal{F}(7)<5000$. 'Hospital 2' knows that they hold the maximum, since $\mathcal{F}(8)<5000<\mathcal{F}(9)$. Also, 'Hospital 3' knows that they hold the maximum. To know which hospitals have the maximum value, in STEP 5b, Hospitals 1, 2, 3' create additive shares of 0, 1, 1, respectively, as: $0=(200-200) \mod 5003$, $1=(300-299) \mod 5003$, and $1=(200-199) \mod 5003$, and send to \mathcal{S}_1 and \mathcal{S}_2 . Finally, in STEP 6, \mathcal{S}_1 and \mathcal{S}_2 send $\langle 200, 300, 200 \rangle$ and $\langle -200, -299, -199 \rangle$ to all hospitals. In STEP 7, hospitals add received shares, resulting in $\langle 0, 1, 1 \rangle$. It shows that 'Hospitals 2, 3' have the maximum value 8.

Correctness. We need to show the proposed method will allow: (*i*) the DB owners to know the maximum value, and (*ii*) the identity of the DB owners who have the maximum value.

First, before showing that the DB owners will know the maximum value, we need to show that the server will find the maximum value. Recall that in Step 3, the random number addition to output of $\mathcal{F}(*)$ hides only the actual value from \mathcal{S}_a , (i.e., if a < b, then $\mathcal{F}(a) + r < \mathcal{F}(b) + r'$ and if a = b, then $\mathcal{F}(a) + r < \mathcal{F}(b) + r'$ or $\mathcal{F}(a) + r > \mathcal{F}(b) + r'$ will hold at \mathcal{S}_a , where r, r' are random numbers). Also, observe that the execution of the permutation function by \mathcal{S}_1 and \mathcal{S}_2 just hides the identity of DB owners from \mathcal{S}_a and does not affect the shares. Thus, in Step 5, \mathcal{S}_a will find the maximum value (among the permuted shares, received from \mathcal{S}_1 and \mathcal{S}_2) and provide additive shares of the maximum value and additive shares of the identity of the DB owner.

Second, we show that each DB owner will know the maximum value — by comparing her maximum value from the summation of the maximum value's additive shares, received from \mathcal{S}_1 and \mathcal{S}_2 . Consider three values a < b = c at three DB owners \mathcal{DB}_1 , \mathcal{DB}_2 , \mathcal{DB}_3 , respectively, and these values become $v_1 < v_2 < v_3$ using Step 3, Equation 14. Here, of course, \mathcal{S}_a will announce v_3 as the maximum value, and thus, on receiving additive shares of the maximum value, via \mathcal{S}_1 and \mathcal{S}_2 , \mathcal{DB}_3 will know it has the maximum values. Also, \mathcal{DB}_2 will know that it has the maximum value, since $\mathcal{F}(b) \leq v_3 < \mathcal{F}(b+1)$ (see Step 5a). Also, \mathcal{DB}_1 will know that it does not hold the maximum value, since $\mathcal{F}(a) < \mathcal{F}(a+1) \leq v_3$.

Finally, once all DB owners will know whether they hold the maximum value or not, using STEPS 5a-7, they will also know the identity of each DB owner who has the maximum value, by checking the value of fpos[] (STEP 7), since \mathcal{DB}_i with the maximum value has requested S_{ϕ} to place additive shares of 1 at the $fpos^{S_{\phi}}[i]$ (STEP 5b).

Information leakage discussion. We discuss information leakage at the servers and at the DB owner.

(1) Server perspective. Here, our objective is to hide: (i) the actual values, (ii) the number of DB owners having the same value, (iii) the maximum value and the identity of the DB owners who have the maximum value from the servers, and (iv) S_a cannot reconstruct the actual value, since it receives the output of Step 3. In order to achieve the first two objectives, in Step 3, the DB owners use a polynomial and add a random number to the output of the polynomial. Thus, even if two or more DB owners have the same or different value, their final output value will be different. Since S_a finds the maximum value and the identity over the permuted values, S_a cannot deduce that which value is related to

which DB owner. Since S_a sends additive shares of the maximum value and identity to S_1 and S_2 , they cannot learn that which DB owner has the maximum value. Thus, we achieve the third objective.

In order to achieve the fourth objective, the DB owners use a polynomial of degree more than m, where m is the number of DB owners. Thus, even collecting values from all m DB owners, S_a cannot interpolate the received values to know the actual value. Observe that this statement is akin to Shamir's secret-sharing, where an adversary cannot learn a secret, until collecting t+1 shares, if a polynomial of degree t is used for creating shares of a secret

(2) DB owner perspective. DB owners' objectives are (i) the servers will not learn their actual values \mathcal{M} , (ii) each DB owner will not learn other DB owners' values, except the maximum value, and (iii) if they are not interested in learning the identity of the DB owner having the maximum value, it should not be revealed. Due to not revealing any value \mathcal{M} to $\mathcal{S}_{\phi} = \{1,2\}$ or \mathcal{S}_{a} , as argued previously, we satisfy the first objective. Since \mathcal{S}_{a} sends only additive shares of the maximum value, any DB owner cannot learn other DB owner's value, except the maximum value.

PSI Maximum Verification. Appendix A provides a method to verify the maximum value.

6.4 PSI Median Query

A PSI median query over cost column corresponding to disease column over Tables 1-3 returns { $\langle Cancer, 300 \rangle$ }. Note that here we first add the cost of treatment at each DB owner. However, the approach can be extended to deal with individual tuples. For solving PSI median, we extend the method of finding maximum by executing all steps as specified in §6.3 with an additional process in STEP 2. Particularly, S_a in STEP 2 of §6.3 after adding shares, sorts them, and finds the median value. If the number of DB owners is odd (even), then S_a finds the middle value (two middle values) in the sorted shares.

6.5 PSI Count Query

We extend PSI method (§5) to only reveal the count of common items among DB owners (i.e., the cardinality of the common item), instead of revealing the common items. Recall that servers S_{ϕ} know a permutation function \mathcal{PF}_{s1} that is not known to DB owners. The idea behind this is to find the common items over γ and to permute the final output at servers before sending the vector (of additive share form) to DB owners. Thus, when DB owners perform computation on the vector received from servers to know the final output, the position of one in the vector will not reveal common items, while the count of one will reveal the cardinality of the common items. Thus, PSI count method follows all steps of PSI as described in §5.1 with an addition of the same permutation function execution by both the servers (in STEP 2 §5.1) before sending the output to DB owners. Furthermore, DB owners execute the identical computations as given in STEP 3 §5.1, and then, count the ones to know the answer.

Correctness. Correctness of PSI count can be argued identically to the correctness of PSI method given in §5.1. In addition, since

both servers use the same permutation function, it will produce the correct answer at DB owner.

Information leakage discussion. We can argue information leakage at servers and DB owners like §5.1. Moreover, PSI count method hides information about which item is common or not in the attribute A_C , among DB owners. Thus, DB owners will only know the number of common items.

PSI Count Verification

While verifying PSI count, we cannot reveal the exact common items. Thus, in this method, we use different permutations for servers and for DB owners for hiding the exact position of the common item in χ . Particularly, each server uses two permutation functions \mathcal{PF}_{s1} and \mathcal{PF}_{s2} , and each DB owner utilizes two permutation functions \mathcal{PF}_{db1} and \mathcal{PF}_{db2} . Recall that these permutation function satisfy Equation 1. PSI count verification works as follows:

STEP 1: DB owners. Like PSI verification, \mathcal{DB}_j creates and sends additive shares of two tables χ_j and $\overline{\chi_j}$ to servers. Prior to sending shares of $\overline{\chi_j}$, \mathcal{DB}_j executes \mathcal{PF}_{db2} on $\overline{\chi_j}$.

STEP 2: Servers. Severs execute Equations 6, 7 on additive shares of χ_j and $\overline{\chi_j}$, implement \mathcal{PF}_{s1} on $output^{\mathcal{S}_{\phi}}[]$ and \mathcal{PF}_{s2} on $Vout^{\mathcal{S}_{\phi}}[]$, and send permuted output vectors (each of length b) to all DB owners.

STEP 3: DB owners. Finally, \mathcal{DB}_j implements \mathcal{PF}_{db1} on $output^{S_{\phi}}[]$ and executes Equations 8-10 on permuted vector $output^{S_{\phi}}[]$ and $Vout^{S_{\phi}}[]$. Note that due to the implementation of Equation 1 $(\mathcal{PF}_{s1} \odot \mathcal{PF}_{db1} = \mathcal{PF}_{s2} \odot \mathcal{PF}_{db2})$, any k^{th} value of $output^{S_{\phi}}[]$ and $Vout^{S_{\phi}}[]$ will satisfy Equations 8-10, and thus, we can verify PSI count.

Correctness. The correctness argument of PSI count verification is similar to PSI result verification §5.2.

Information leakage discussion. Below we discuss what the servers and DB owners must not learn during PSI count query execution

- (1) Server perspective. Servers must not know the linking between the elements of χ and $\overline{\chi}$, which both are in additive share form at the server. Since servers do not know \mathcal{PF}_{db2} , servers cannot permute back the elements of $\overline{\chi}$. Further, information leakage arguments can be followed as for PSI and PSI verification methods §5.1.
- (2) DB owner perspective. DB owners must not learn the index of χ corresponding to the common item after the execution of the above-mentioned Step 3. Since DB owners do not know PF_i or PF_{s1} and PF_{s2} to permute back the output sent by the servers. Thus, DB owners cannot link the final output to the original elements of χ, which was formed in the above-mentioned Step 1.

6.6 Extending PSI over Multiple Attributes

In the previous sections, we explained PSI over a single attribute (or a set). We can trivially extend it to multiple attributes (or multisets). Particularly, such a query can be expressed in SQL as follows:

SELECT A_c , A_x FROM db_1 INTERSECT ... INTERSECT SELECT A_c , A_x FROM db_m

Recall that in PSI finding method §5.1, \mathcal{DB}_j sends additive shares of a table χ_j of length $b = |\text{Dom}(A_c)|$, where A_c was the attributes

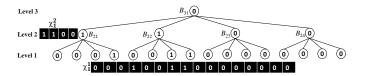


Figure 2: Bucket tree for 16 values.

on which we executed PSI. Now, we can extend this method by creating a table χ_j of length $b = |\Pi_{i>0} \text{Dom}(A_i)|$, where A_i are attributes on which we want to execute PSI. However, as the domain size and the number of attributes increase, such a method incurs the communication overhead. Thus, to apply the PSI method over a large (and real) domain size, as well as, to reduce the communication overhead, we provide a method, named as bucketization-based PSI.

Optimization: bucketization-based PSI. Before going to steps of this method, let us consider the following example:

Example 6.6.1. Consider two attributes A with |Dom(A)| = 8 and B with |Dom(B)| = 2. Thus, DB owners can create χ_j of 16 cells. Assume that there are two DB owners: \mathcal{DB}_1 with χ_1 whose only positions 4, 7, 8 have one; and \mathcal{DB}_2 with χ_2 whose only positions 1, 6, 8 have one. Thus, each DB owner sends/receives a vector of length 16 from each server.

Now, to reduce communication, we create buckets over the cell of χ and build a tree, called *bucket-tree*, of depth $\log_{\kappa}|\chi|$, where κ is the number of the maximum number of child nodes that a node can have. Bucket-tree in created in a bottom-up manner by a non-overlap grouping of κ nodes, and for each level of bucket-tree a hash table (similar to χ) is created. Notation χ^i_j denotes this table for i^{th} level of bucket-tree at \mathcal{DB}_j , and $\chi^i_j[k] = 1$, if the k^{th} node at the i^{th} level has 1.

Figure 2 shows bucket-tree for \mathcal{DB}_j , $|\chi|=16$, and $\kappa=4$, with appropriate one and zero in χ_1^i . Note that the second level shows four nodes B_{21} , B_{22} , B_{23} , B_{24} corresponding to 1-4, 5-8, 9-12, and 13-16. Since \mathcal{DB}_1 has one at 4, 7, 8 leaf nodes, we obtain $\chi_1^2=\langle 1,1,0,0\rangle$, *i.e.*, $B_{21}=1$, $B_{22}=1$, $B_{23}=0$, $B_{24}=0$. Here, $B_{21}=1$, since its one of the child nodes has one. Now, when computing PSI, \mathcal{DB}_j can start the same computation as shown in STEP 2 of §5.1 over the specified i^{th} levels' χ_j^i . Next, they continue the computation only for those child nodes, whose parent nodes resulted in one in STEP 3 of §5.1.

For example, in Figure 2, \mathcal{DB}_j can execute PSI for χ_j^2 and know that the only desired bucket nodes are B_{21} and B_{22} that contain common items. Thus, in the next round, they execute PSI over the first eight items of χ_j^1 , *i.e.*, child nodes of B_{21} and B_{22} . Hence, while we use two communication rounds, DB owners/servers send 4+8=12 numbers instead of 16 numbers.

Bucketization-based PSI has the following steps:

STEP 1A: DB owner. Build the tree as specified in Example 6.6.1. **STEP 1B: DB owner.** Outsource additive shares of i^{th} level's χ_i^i .

Step 2: Servers. Servers compute PSI using Step 2 of §5.1 over χ_j^i $(1 \le j \le m)$ and provide answers to DB owners.

STEP 3: DB owner. \mathcal{DB}_j computes results to find the common items in χ^i_j and discards all non-common values of χ^i_j and their child nodes. \mathcal{DB}_j requests servers to execute the above STEP 2 for

 χ_j^{i-1} that has values corresponding to all non-discarded nodes of $(i-1)^{th}$ level node.

Note: The role of DB owners in traversing the tree (*i.e.*, the above STEP 3) can be eliminated by involving S_a .

Open problem. In bucketization, we perform PSI at layers of the tree for eliminating ranges where corresponding child nodes have zero. However, if the data is dense (i.e., data covers most of the domain values), then bucketization-based PSI may incur overhead, since all nodes in the tree may correspond to one, leading to execute PSI on all those nodes including leaf nodes. Nevertheless, if the data is sparse (i.e., the domain is much larger than the data, as is the case of the domain to be a cartesian product of domains of two or more attributes), then higher-level nodes in the tree may have 0, leading to eliminate ranges of domain on which PSI is performed. Developing an optimal bucketization strategy that minimizes PSI execution is an interesting open problem.

PRIVATE SET UNION (PSU) QUERY

This section develops a method for finding union (denoted by PSU) among m > 1 different DB owners over an attribute A_c (which is assumed to exist at all DB owners.

High-level idea. Likewise PSI method (as presented in §5), each DB owner uses a publicly known hash function to map distinct values of A_c attribute in a table of cells at most $|Dom(A_c)|$, where $|\text{Dom}(A_c)|$ refers to the size of the domain of A_c , and outsources each element of the table in additive share form to two servers S_{ϕ} , $\phi \in \{1, 2\}$. S_{ϕ} computes the union obliviously, thereby DB owners will receive a vector of length $|Dom(A_c)|$ having either 0 or 1 of additive shared form. After adding the share for an ith element, DB owners only know whether the element is in the union or not; nothing else.

STEP 1: DB owner. This step is identical to STEP 1 of PSI (§5.1).

Step 2: Server. Each server S_{ϕ} ($\phi \in \{1, 2\}$) holds the ϕ^{th} additive share of the table χ of m DB owners and executes the following operation:

$$\begin{aligned} & rand[] \leftarrow \mathcal{PRG}(seed) \\ & output_i^{\mathcal{S}_\phi} \leftarrow ((\sum_{j=1}^{j=m} A(x_i)_j^\phi) \times rand[i]) \bmod \delta \end{aligned} \end{aligned} \tag{20}$$
 Each server \mathcal{S}_ϕ performs the following operations: (i) generates b

pseudorandom numbers that are between 1 and δ – 1, (*ii*) performs (arithmetic) addition of the i^{th} additive secret-shares from all DB owners, (iii) multiplies the resultant of the previous step with i^{th} pseudorandom number and then takes modulo, and (iv) sends b results to all DB owners.

STEP 3: DB owner. On receiving two vectors, each of length b, from two servers, DB owners execute modular addition over ith shares of both vectors to know the final answer (Equation 21). It results in either zero or any random number, where zero shows that the i^{th} element of χ is not present at any DB owner, while a random number shows the i^{th} element of χ is present at one of the DB owners.

$$fop_i \leftarrow (output_i^{S_1} + output_i^{S_2}) \bmod \delta$$
 (21)

Example. Assume three DB owners: \mathcal{DB}_1 , \mathcal{DB}_2 , and \mathcal{DB}_3 ; see Tables 1, 2, and 3. Also, assume that the domain of diseases contain

[Value	Share 1	Share 2		Value	Share 1	Share 2	[Value	Share 1	Share 2
ſ	1	4	-3	-	1	3	-2	ſ	1	2	-1
Ì	0	2	-2		1	4	-3	Ì	0	3	-3
Ì	1	3	-2		0	3	-3	Ì	1	4	-3
ſ	0	1	-1		0	2	-2		0	3	-3

Table 17: \mathcal{DB}_1 .

Table 18: \mathcal{DB}_2 .

Table 19: \mathcal{DB}_3 .

cancer, fever, heart, and kidney diseases. Three hospitals wish to know the union of diseases treated by all hospitals, i.e., the name of diseases treated by any hospital. We select $\delta = 5$.

STEP 1: DB Owners. DB owners create their table γ as shown in the first column of Tables 17, 18, and 19. For example, $\langle 1, 1, 0, 0 \rangle$ in Tables 18 corresponds to cancer, fever, heart, and and kidney diseases, where 1 means that the disease is treated by the hospital. After that, DB owners generate additive shares as shown in the second and third columns of Tables 17, 18, and 19, and outsource all values of the second and third columns to S_1 and S_2 , respectively. STEP 2: Servers. Assume the servers generate the following four pseudorandom numbers: $\langle 2, 3, 1, 4 \rangle$. The server S_1 will return the four values 3, 2, 0, 4 by executing the following computation, to all three DB owners:

$$4+3+2=9\times 2=18 \mod 5=3$$

 $2+4+3=9\times 3=27 \mod 5=2$
 $3+3+4=10\times 1=10 \mod 5=0$
 $1+2+3=6\times 4=24 \mod 5=4$

Server S_2 will return values 3, 1, 2, and 1 to all three DB owners:

$$-3 - 2 - 1 = -6 \times 2 = -12 \mod 5 = 3$$

 $-2 - 3 - 3 = -8 \times 2 = -24 \mod 5 = 1$
 $-2 - 3 - 3 = -8 \times 2 = -8 \mod 5 = 2$
 $-1 - 2 - 3 = -6 \times 2 = -24 \mod 5 = 1$

STEP 3: DB owners. The DB owner obtains a vector $\langle 1, 3, 2, 0 \rangle$, by executing the following computation (see below). From the vector (1, 3, 2, 0). DB owners learn that cancer, fever, and heart are the disease treated by at least one of the hospitals. However, the DB owner does not learn anything more than this; i.e., they do not learn whether any disease treated by all hospitals or any disease treated by at least two hospitals.

$$3+3=6 \mod 5=1$$

 $2+1=3 \mod 5=3$
 $0+2=2 \mod 5=2$
 $4+1=5 \mod 5=0$

Correctness. When we plug Equation 20 into Equation 21, we

$$\begin{split} &fop_i = ((((\sum_{j=1}^{j=m} A(x_i)_j^1) \times rand[i]) \bmod \delta) \\ &+ (((\sum_{j=1}^{j=m} A(x_i)_j^2) \times rand[i]) \bmod \delta)) \bmod \delta \\ &= (((\sum_{j=1}^{j=m} A(x_i)_j^1) \times rand[i]) \\ &+ ((\sum_{j=1}^{j=m} A(x_i)_j^2) \times rand[i])) \bmod \delta \\ &= ((\sum_{j=1}^{j=m} (x_i)_j) \times rand[i]) \bmod \delta \end{split}$$

Thus, whenever the i^{th} element of χ will present at any DB owner, it will result in a random number; otherwise, zero due to $\sum_{i=1}^{j=m} (x_i)_j = 0$. Further, since servers generated random numbers between 1 to δ – 1, any fop_i that should be a random number, will never be zero at DB owners, due to not using a random number δ , i.e., $((\sum_{i=1}^{j=m} A(x_i)_i^{\phi}) \times \delta) \mod \delta$.

Information leakage discussion. We need to prevent information leakage at servers and at DB owners.

- (1) Server perspective. The servers only know δ . However, based on δ , an individual server cannot reconstruct χ that is sent by DB owners in additive shared form. Servers execute an identical operation on all shares of m DB owners; thus, access-patterns are hidden from servers preventing them to know anything based on access-patterns. Since each output contains an identical number of bits, it does not reveal to the adversary based on the output size.
- (2) DB owner perspective. We need to hide from all DB owners the fact that how many DB owners do not have one at the i^{th} position of χ . Revealing this can reveal the intersection of all elements in χ and provide additional information to DB owners. Note that DB owners can learn such information, if they receive the following: $output_i^{S_\phi} \leftarrow (\sum_{j=1}^{j=m} A(x_i)_j^\phi) \mod \delta$. Since servers multiply the result of this by a random number, DB owner cannot learn the actual number of ones at the i^{th} position of χ , unless they know the random number.

8 EXPERIMENTAL EVALUATION

This section evaluates the scalability of PRISM on different-sized datasets and a different number of DB owners. Also, we evaluate the verification overhead and compare it against other MPC-based systems. We used a 16GB RAM machine with 4 cores for each of the DB owners and three AWS servers of 32GB RAM, 3.5GHz Intel Xeon CPU with 16 cores to store shares. The communication between DB owners and servers were done using the scp protocol, and η , δ were 227, 113, respectively.

8.1 Prism Evaluation

Dataset generation. We used five columns (Orderkey (OK), Partkey (PK), Linenumber (LN), Suppkey(SK), and Discount (DT)) of LineItem table of TPC-H benchmark. We experimented with domain sizes (*i.e.*, the number of values) of 5M and 20M for the **OK column** on which we executed PSI and PSU. Further, we selected at most **50 DB owners**. To the best of our knowledge, this is the first such experiment of multi-owner large datasets. OK column is used for PSI/PSU, and other columns were used for aggregation operations. To generate secret-shared dataset, each DB owner maintained a LineItem table containing at most 5M (20M) OK values. To outsource the database, each DB owner did the following:

- (1) Created a table of 11 columns, as shown in Table 20, in which the first five columns contain the secret-shared data of LineItem table, the next five columns contain the verification data for the first five columns, and the last column (aOK) was used for computing the average. All verification column names are prefixed with the character 'v.'
- (2) First column of Table 20 was created over OK column of LineItem table (by following STEP 1 of §5.1) for executing PSI/PSU over OK. vOK column was created to verify PSI results (by following STEP 1 of §5.2).
- (3) Columns PK and vPK were created using the following command: select OK, sum(PK) from LineItem group by OK. Other columns (LN, SK, DT, vLN, vSK, vDT) were created by using similar SQL commands.

- (4) Columns aOK was created using the following command: select count(*) from LineItem group by OK.
- (5) Finally, permute all values of verification columns and create additive shares of 〈OK and vOK〉, as well as, multiplicative shares of all remaining columns.

	Real	data co	lumn			Average				
OK	PK	LN	SK	DT	vOK	vPK	vLN	vSK	vDT	aOK

Table 20: Table structure created by PRISM.

Share generation time. The time to generate two additive shares and three multiplicative shares of the respective first five columns of Table 20 in the case of 5M (or 20M) OK domain size was 121s (or 548s). Furthermore, the time for creating each additional column for verification took 20s (or 90s) in the case of 5M (or 20M) domain values.

Exp 1. Prism performance on multi-threaded implementation at AWS. Since identical computations are executed on each row of the table, we exploit multiple CPU cores by writing a parallel implementation of Prism. The parallel implementation divides rows into multiple blocks with each thread processing a single block. We increased the number of threads from 1 to 5; see Figure 3, while fixing DB owners to 10. Increasing threads more than 5 did not provide speed-up, since reading/writing of data quickly becomes the bottleneck as the number of threads increase. Observe that the data fetch time from the database remains (almost) identical; see Figure 3.

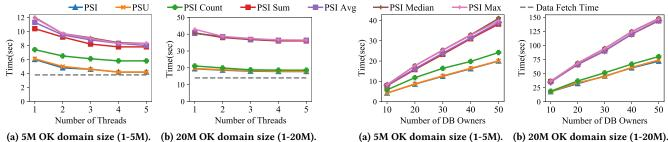
PSI and *PSU* queries. Figure 3 shows the time taken by *PSI/PSU* over the OK column. Observe that as the number of values in OK column increases (from 5M to 20M), the time increases (almost) linearly from 4s to 18s, respectively.

Aggregation queries over PSI. We executed PSI count, average, sum, maximum, and median queries; see Figure 3. Observe that the processing time of PSI count is almost the same as that of PSI, since it involves only one round of computation in which we permute the output of PSI. In contrast, other aggregation operations (sum, average, maximum, and median) incur almost twice processing cost at servers, since they involve computing PSI over OK column in the first round and, then, computing aggregation in the second round. For this experiment, we computed sum only over DT column and maximum/median over PK column. Table 21 shows the impact of computing sum and maximum over multiple attributes (from 1 to 4). As we increase the number of attributes, the computation of respective aggregation operation also increases, due to additional addition/multiplication/modulo operations on additional attributes.

Data size	Sum	over dif	ferent a	ttributes	Max over different attributes				
Data Size	1	2	3	4	1	2	3	4	
5M	8.2	12.1	15.9	20.4	10	14.6	19	23.5	
20M	33.4	48.6	63.5	81.9	36.6	53.3	70	87.4	

Table 21: Exp 1. Multi-column aggregation query performance (time in seconds).

Exp 2. Impact of the number of DB owners. Since we developed Prism to deal with multiple DB owners, we investigated the impact of DB owners by selecting 10, 20, 30, 40, 50 DB owners, for two different domain sizes of OK column. Figure 4 shows the server



(a) 5M OK domain size (1-5M). (b) 20M OK domain size (1-20M).

Figure 3: Exp 1. Prism performance on multi-threaded implementation at AWS.

processing time for PSI, PSU, and aggregation over PSI. Note that as the number of DB owners increases, the computation time at the server increases linearly, due to linearly increasing number of addition/multiplication/modulo operations; e.g., on 5M OK values, PSI processing took 4.2s, 8.6s, 12.5s, 16.2s, and 20s in the case of 10, 20, 30, 40, 50 DB owners.

Exp 3. Result verification overheads. Figure 5 shows the overheads of the result verification approaches on 5M and 20M domain values of OK column and 10 DB owners. PSI verification and PSI count verification took almost twice processing time than respective non-verification methods, due to executing additional operations on the same amount of data for verification. PSI sum verification took (≈20s on 5M) more than two times than non-verification based PSI sum (\approx 7s on 5M), since we verified both PSI and sum.

Exp 4. DB owner processing time in result construction. Prism requires DB owners to perform computation on additive or multiplicative shares. Table 22 shows the processing time at a DB owner over 5M and 20M domain values for different operations. It is clear that the DB owner processing time is significantly less than the server processing time. In case of 5M (20M) OK values and 50 DB owners, each DB owner took at most 4s (13s) in PSI Sum (PSI Sum) query, while servers took at least 20s (72s) in PSI (PSI) query; see Figure 4.

Data Size	PSI	Count	Sum	Avg	Max	PSU	vPSI	vCount	vSum
5M	1.3	1.7	3.1	3.2	2.8	1.3	2.8	1.7	4.1
20M	4.8	5.4	10.3	10.3	9.5	4.8	11.6	5.6	13.2

Table 22: Exp 4. DB owner processing time in result construction (time in seconds).

Exp 5. Impact of communication cost. Prism protocols involve at most two rounds, where servers send data of size equal to the domain size in the first and second rounds of query execution. Thus, it is required to measure the impact of communication cost, since it may affect the overall performance. Among the proposed protocols, the maximum amount of data flows for maximum/median queries, due to first receiving the answers of PSI, then additive share transmission from each DB owner to a server, and finally, receiving the answer of the maximum query from a server to DB owners. Here, the overall data was transmitted of size 60MB (240MB) in the case of 5M (20M) OK values and took 1.2s (4.8s), 0.6s (2.4s), 0.1s (0.4s) on slow (50MB/s), medium (100MB/s), and fast (500MB/s) speed of data transmission. To measure the communication cost, we simulated network cost by finding appropriate delays in the



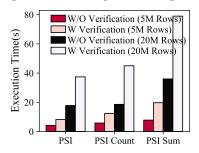


Figure 5: Exp 3. Result verification overheads.

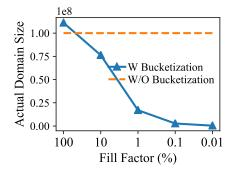


Figure 6: Exp 6. Impact of bucketization.

transmission, where delay was determined by dividing data size by the network speed.

Exp 6. Impact of bucketization. Figure 6 shows the reduction in the number of values on which we need to execute PSI when using bucketization technique (explained in §6.6). For our experiment, we created a tree with fanout of 10, height 9 and 100M values at the leaf level. In Figure 6, we refer to the percentage of leaf nodes of the tree that containing one as fill factor. We use a term actual domain size (in Figure 6) that refers to the number of items on which we execute PSI. Note that actual domain size is different from real domain size that refers to the domain values given to us, i.e., 100M. Note that the actual domain size depends on the fill factor and impacts the performance of PSI. Observe that when the fill factor is 100% (i.e., all leaf nodes have one, and thus, the entire tree has one), the actual domain size was 111M. In contrast, if the fill factor was only 0.01% of 100M values (i.e., 10K), then most of the tree contained zero; thus, we run PSI only on actual domain size equal to 400K, instead of real domain size of 100M. Note that for this experiment, we generated the data randomly. If there is a correlation in the data (which is the

Papers	[44] & [53]	[63]	[2]	[1]	[42]	[43]	Jana [4]†	SMCQL [5]	Sharemind [7]	Conclave [68]‡	Prism
Operations supported	PSI	PSI	PSI	PSI	PSI	PSI	PSI, PSU,	PSI via join &	PSI via join &	PSI via join &	PSI, PSU,
							aggregation	aggregation	aggregation	aggregation	aggrega- tion
Verification Support	×	×	×	✓	✓	×	×	×	×	×	√
Scalability based on	N/A	32768	1 million	32768	1 billion	1000 (≈9	1 million	>23 million	30000 (>2 h)	4 million (8	20 million
experiments reported		(≈50 m)	(≈2 h)	(≈16 m)	(≈10 m)	m)	(≈1 h)	(≈23 h)		m)	(At most 8
(dataset size & time)											s)
Communication among	N/A	N/A	N/A	N/A	N/A	N/A	Yes *	Yes *	Yes *	Yes *	No
servers											
Computational Complexity	$O(n^m)$	$O(\alpha mn)$	$O(n^m)$	$O(mn^2)$	O(mn) ‡‡	$O(n^m)$	$O(n^m)$	N/A *	$O(n^m)$	N/A *	O(mX)

Table 23: Comparison of existing cloud-based techniques against PRISM. Notes. (i) The scalability numbers are taken from the respective papers. (ii) Results of Sharemind [7] are taken from Conclave [68] experimental comparison. (ii) #DB owners were in each paper was reported two; thus, we executed PRISM for two DB owners for this table. (iv) Only Jana, SMCQL, Sharemind, and Conclave provide identical security like PRISM. (v) h: hours. m: minutes. s: seconds. †: We setup Jana for two DB owners each with 1M values in our experiments. ‡: Conclave [68] uses a trusted party. Yes: Requires communication among servers. No: No communication among servers. *: Based on MPC-based systems. **: N/A because executing operation in cleartext or at the trusted party. m: #DB owners. n: DB size. X: domain size. ‡: A insecure technique that reveals the size of the intersection, and hence fast. a: The cost of Bilinear Map pairing technique.

case in most real-world datasets), bucketization results will be even better

8.2 Comparing with Other Works

We compare Prism against the state-of-the-art cloud-based industrial MPC-based systems: Galois Inc.'s Jana [4], since it provides the identical security guarantees at servers as Prism. To evaluate Jana, we inserted two LineItem tables (each of 1M rows) having 〈OK, PK, LN, SK, DT〉 columns and executed join on OK column. However, the join execution took more than 1 hour to complete.

[1, 2, 42-44, 53, 63] provide cloud-based PSI/PSU/aggregation techniques/systems. We could not experimentally compare PRISM against such systems, since none of them is not open source.4 Thus, in Table 23, we report experimental results from those papers, just for intuition purposes. With the exception of [42], none of the techniques supports large-sized dataset, has quadratic/exponential complexity or uses expensive cryptographic techniques [63]. While [42] scales better, it does not support aggregation and, moreover, reveals which item is in the intersection set. For a fair comparison, we report Prism results only for two DB owners in Table 23, since other papers do not provide experimental results for more than two DB owners. Recall that in our experiments (Figure 4a), PRISM supports 50 DB owners and takes at most ≈41 seconds on 5M values. Further note that, in the case of 1B values and two DB owners, Prism takes ≈ 7.3mins, unlike [42] that took ≈10mins.

There are several non-cloud-based PSI approaches. However, *such approaches cannot be directly compared against* PRISM, due to a different model used (in which DB owners communicate amongst themselves and do not outsource data to the cloud) and/or different security properties. Just to put some numbers in this context, recent work [48] took 304s in the case of 14 DB owners each with 1M values, and [39] took at least ≈400s for PSI sum on 100K values.

Comparison with other PSI/PSU finding approaches. A survey of PSI protocols may be found in [58]. Existing PSI protocols are based on homomorphic encryption [14], polynomial evaluation [27], a special encryption technique for comparing value [51], garbled-circuit techniques [37], hashing [26, 59, 67], hashing and oblivious pseudorandom functions (OPRF) [47], a variant of OPRF

known as programmable OPRF [48] Bloom-filter (for PSI and union finding) [55], oblivious Bloom-filter [23], circuit evaluation (e.g., GMW [31] and [3]), and oblivious transfer [58, 61]. Polynomial evaluation-based approach [27] can also be extended the model to deal with multiple DB owners. However, these techniques may suffer from one or more of the following problems: multiple communication rounds, lack of support for multiple DB owners [17], and/or incapable to execute computation like PSI-count or sum queries (except [68] that uses a trusted third party and [39] that is based on homomorphic encryption).

[42] proposed an encryption-based approach that deals with a large-size dataset, but either reveals the size of the intersection to the adversary or defer the intersection finding to only DB owners. [1, 42] provided watermark-based verification approach for encrypted datasets, where DB owners insert negotiated values (among them) in the real dataset. [21] proposed Diffie Hellman assumption-based PSI cardinality finding for two DB owners under malicious server. [20] also proposed public-key encryption-based PSI for malicious adversary, where one of the two DB owners can behave maliciously during protocol execution. There are other works under a similar model that consider one of the DB owners out of at most three DB owners is malicious [29, 49, 62, 64] and provide algorithms for PSI. Such a model is extended for multiple DB owners using Bloom filter in [72] and using homomorphic encryption in [36, 44, 45]. [50, 56] proposed information-theoretically secure PSI for multiple DB owners, who communicate with each other during the computation. [50, 56] require more than one round to obtain the answer. However, all such techniques either do not support multiple DB owners [17], limited to PSI, or cannot be deployed at the cloud (except [44]).

Only techniques given in [1, 2, 4, 5, 7, 42–44, 53, 63, 68] are developed for the cloud settings; as we compared in Table 23.

In contrast, Prism is applicable to the cloud setting, deals with a malicious adversarial cloud, provides result verification methods, supports different aggregation operations, and requires at most one round between the server and DB owner to answer PSI, PSU, count. Prism requires at most two rounds in answering PSI sum, maximum, and median queries.

Comparison with maximum/minimum finding approaches. Since the classic Millionaire's problem (for finding the maximum number between two DB owners) has been proposed by Yao [71], many schemes about comparison/maximum finding have been proposed. [22] and [57] proposed bit-wise less than operation that

⁴None of these techniques have open sources implementations, except [5]. We installed [5] that works for a very small data and incurs runtime errors. We have reported this issue to the author as well

may be used to find the maximum number. Sepia [10] modified the approach of [57] for fining less than operation. [66] extended the approach of [25] and used Yao's approach [71] for finding top-k items. Similarly, [9] proposed top-k items finding approach based on [66]. Several SMC sorting algorithms have been proposed (e.g. [8, 35]), such algorithms may also be used to find the maximum number. [19] proposed a technique for confirming the maximum number, if the maximum number is known; however, [19] cannot compute the maximum/minimum. All such techniques show limitations: many communication rounds, restricted to two DB owners, quadratic computation cost at servers, not dealing with malicious adversaries in the cloud setting, and/or no support for result verification.

Comparison between PRISM and OBSCURE We compare PRISM and Obscure [33]. Both are based on secret-sharing; however, they are significantly different from each other in terms of: (i) purposes: PRISM is for computing PSI/PSU queries over multi-owner databases, while Obscure is for query processing over outsourced data and does not support PSI/PSU queries; (ii) implementation of secretsharing: Prism is based on domain-based representation, while OBSCURE is based on unary representation; (iii) offered functionalities: PRISM provides aggregation over PSI/PSI, while OBSCURE provides complex conjunctive and disjunctive aggregation queries; and (iv) query execution complexities: PRISM complexity is upper bounded by $m \times Dom(A_c)$, where m is the number of DB owners and $Dom(A_c)$ is the domain of the attribute A_c , while Obscure complexity is upper bounded by $n \times L$, where n is the number of tuples and L is the length of a value in unary representation. Thus, a direct comparison between the two non-identical systems is infeasible.

9 CONCLUSION

This paper describes Prism based on secret-sharing that allows multiple DB owners to outsource data to (a majority of) non-colluding servers that can behave like honest-but-curious servers and malicious servers in terms of the computation that they perform. It exploits the additive and multiplicative homomorphic property of secret-sharing techniques to implement both set operations and aggregation functions efficiently. Experimental results show Prism scales to both a large number of DB owners and to large datasets, compared to existing systems. Future directions include dealing with: (i) multiple attributes more efficiently than bucketization, (ii) dealing with malicious DB owners, and (iii) a broader set of SQL queries.

REFERENCES

- [1] A. Abadi et al. VD-PSI: verifiable delegated private set intersection on outsourced private datasets. In FC, pages 149–168, 2016.
- [2] A. Abadi et al. Efficient delegated private set intersection on outsourced private datasets. IEEE TDSC, 16(4):608–624, 2019.
- [3] T. Araki et al. High-throughput semi-honest secure three-party computation with an honest majority. In CCS, pages 805–817, 2016.
- [4] D. W. Archer et al. From keys to databases real-world applications of secure multi-party computation. Comput. 7, 61(12):1749-1771, 2018.
- [5] J. Bater et al. SMCQL: secure query processing for private data networks. Proc. VLDB Endow., 10(6):673–684, 2017.
- [6] M. Blum et al. How to generate cryptographically strong sequences of pseudorandom bits. SIAM J. Comput., 13(4):850–864, 1984.
- [7] D. Bogdanov et al. Sharemind: A framework for fast privacy-preserving computations. In ESORICS, pages 192–206, 2008.

- [8] D. Bogdanov et al. A practical analysis of oblivious sorting algorithms for secure multi-party computation. In NordSec, pages 59–74, 2014.
- [9] M. Burkhart et al. Fast privacy-preserving top-k queries using secret sharing. In ICCCN, pages 1–7, 2010.
- [10] M. Burkhart et al. SEPIA: privacy-preserving aggregation of multi-domain network events and statistics. In USENIX Security, 2010.
- [11] R. Canetti. Security and composition of multiparty cryptographic protocols. J. Cryptology, 13(1):143–202, 2000.
- [12] R. Canetti et al. Adaptively secure multi-party computation. In G. L. Miller, editor, STOC, pages 639–648, 1996.
- [13] D. Cash et al. Leakage-abuse attacks against searchable encryption. In CCS, pages 668-679, 2015.
- [14] H. Chen et al. Fast private set intersection from homomorphic encryption. In CCS, pages 1243–1255, 2017.
- [15] J. H. Cheon et al. Multi-party privacy-preserving set intersection with quasi-linear complexity. IEICE Trans. Fundam. Electron. Commun. Comput. Sci., 95-A(8):1366– 1378, 2012.
- [16] K. Chida et al. An efficient secure three-party sorting protocol with an honest majority. IACR Cryptol. ePrint Arch., 2019:695, 2019.
- [17] S. G. Choi et al. Efficient three-party computation from cut-and-choose. In CRYPTO, pages 513–530, 2014.
- [18] R. M. Corless and N. Fillion. A graduate introduction to numerical methods. AMC, 10:12, 2013.
- [19] H. Corrigan-Gibbs et al. Prio: Private, robust, and scalable computation of aggregate statistics. In NSDI, pages 259–282, 2017.
- [20] E. D. Cristofaro et al. Linear-complexity private set intersection protocols secure in malicious model. In ASIACRYPT, pages 213–231, 2010.
- [21] E. D. Cristofaro et al. Fast and private computation of cardinality of set intersection and union. In CANS, pages 218–231, 2012.
- [22] I. Damgård et al. Unconditionally secure constant-rounds multi-party computation for equality, comparison, bits and exponentiation. In TCC, pages 285–304, 2006.
- [23] C. Dong et al. When private set intersection meets big data: an efficient and scalable protocol. In CCS, pages 789–800, 2013.
- [24] R. Egert et al. Privately computing set-union and set-intersection cardinality via bloom filters. In ACISP, pages 413–430, 2015.
- [25] R. Fagin. Combining fuzzy information from multiple systems. J. Comput. Syst. Sci., 58(1):83–99, 1999.
- [26] B. H. Falk et al. Private set intersection with linear communication from general assumptions. In WPES@CCS, pages 14–25, 2019.
- [27] M. J. Freedman et al. Efficient private matching and set intersection. In EURO-CRYPT, pages 1–19, 2004.
- [28] M. J. Freedman et al. Keyword search and oblivious pseudorandom functions. In TCC, pages 303–324, 2005.
- [29] J. Furukawa et al. High-throughput secure three-party computation for malicious adversaries and an honest majority. In EUROCRYPT, 2017.
- [30] O. Goldreich et al. How to construct random functions. J. ACM, 33(4):792–807, 1986.
- [31] O. Goldreich et al. How to play any mental game or A completeness theorem for protocols with honest majority. In STOC, 1987.
- 32] D. M. Goldschlag et al. Onion routing. Commun. ACM, 42(2):39–41, 1999.
- [33] P. Gupta et al. Obscure: Information-theoretic oblivious and verifiable aggregation queries. Proc. VLDB Endow., 12(9):1030–1043, 2019.
- [34] H. Hacigümüs et al. Executing SQL over encrypted data in the database-serviceprovider model. In SIGMOD, pages 216–227, 2002.
- [35] K. Hamada et al. Practically efficient multi-party sorting protocols from comparison sort algorithms. In ICISC, pages 202–216, 2012.
- [36] C. Hazay et al. Scalable multi-party private set-intersection. In PKC, pages 175–203, 2017.
- [37] Y. Huang et al. Private set intersection: Are garbled circuits better than custom protocols? In NDSS, 2012.
- [38] R. Inbar et al. Efficient scalable multiparty private set-intersection via garbled bloom filters. In SCN, pages 235–252, 2018.
- [39] M. Ion et al. On deploying secure computing commercially: Private intersectionsum protocols and their business applications. IACR Cryptol. ePrint Arch., 2019:723, 2019.
- [40] M. S. Islam et al. Access pattern disclosure on searchable encryption: Ramification, attack and mitigation. In NDSS, 2012.
- [41] W. Jiang et al. Transforming semi-honest protocols to ensure accountability. Data Knowl. Eng., 65(1):57–74, 2008.
- [42] S. Kamara et al. Scaling private set intersection to billion-element sets. In FC, pages 195–215, 2014.
- [43] F. Kerschbaum. Collusion-resistant outsourcing of private set intersection. In SAC, pages 1451–1456, 2012.
- [44] F. Kerschbaum. Outsourced private set intersection using homomorphic encryption. In ASIACCS, pages 85–86, 2012.
- [45] L. Kissner et al. Privacy-preserving set operations. In *CRYPTO*, pages 241–257, 2005.

- [46] V. Kolesnikov et al. Efficient batched oblivious PRF with applications to private set intersection. IACR Cryptol. ePrint Arch., 2016:799, 2016.
- [47] V. Kolesnikov et al. Efficient batched oblivious PRF with applications to private set intersection. In CCS, pages 818–829, 2016.
- [48] V. Kolesnikov et al. Practical multi-party private set intersection from symmetrickey techniques. In CCS, pages 1257–1272, 2017.
- [49] P. H. Le et al. Two-party private set intersection with an untrusted third party. In CCS, pages 2403–2420, 2019.
- [50] R. Li et al. An unconditionally secure protocol for multi-party set intersection. In ACNS, pages 226–236, 2007.
- [51] Y. Li et al. Delegatable order-revealing encryption. In AsiaCCS, pages 134–147, 2019
- [52] Y. Lindell. Secure multiparty computation (MPC). IACR Cryptol. ePrint Arch., 2020:300, 2020.
- [53] F. Liu et al. Encrypted set intersection protocol for outsourced datasets. In ICCE, pages 135–140, 2014.
- [54] S. Madden et al. TAG: A tiny aggregation service for ad-hoc sensor networks. In OSDI, 2002.
- [55] D. Many et al. Fast private set operations with sepia. ETZ G93, 2012.
- [56] G. S. Narayanan et al. Multi party distributed private matching, set disjointness and cardinality of set intersection with information theoretic security. In CANS, pages 21–40, 2009.
- [57] T. Nishide et al. Multiparty computation for interval, equality, and comparison without bit-decomposition protocol. In PKC, 2007.
- [58] B. Pinkas et al. Faster private set intersection based on OT extension. In USENIX Security, pages 797–812, 2014.
- [59] B. Pinkas et al. Phasing: Private set intersection using permutation-based hashing. In USENIX Security, pages 515–530, 2015.
- [60] B. Pinkas et al. Scalable private set intersection based on OT extension. ACM Trans. Priv. Secur. 21(2):7:1–7:35, 2018.
- [61] B. Pinkas et al. SpOT-Light: Lightweight private set intersection from sparse OT extension. In CRYPTO, pages 401–431, 2019.
- [62] B. Pinkas et al. PSI from paxos: Fast, malicious private set intersection. In EUROCRYPT, pages 739–767, 2020.
- [63] S. Qiu et al. Identity-based private matching over outsourced encrypted datasets. IEEE Trans. Cloud Comput., 6(3):747-759, 2018.
- [64] P. Rindal et al. Malicious-secure private set intersection via dual execution. In CCS, pages 1229–1242, 2017.
- [65] A. Shamir. How to share a secret. Communication of ACM, 22(11):612-613, 1979.
- [66] J. Vaidya et al. Privacy-preserving top-k queries. In ICDE, 2005.
- [67] J. Vaidya et al. Secure set intersection cardinality with application to association rule mining. J. Comput. Secur., 13(4):593-622, 2005.
 [68] N. Volgushev et al. Conclave: secure multi-party computation on big data. In
- [68] N. Volgushev et al. Conclave: secure multi-party computation on big data. In EuroSys, pages 3:1–3:18, 2019.
- [69] C. Wang et al. Secure ranked keyword search over encrypted cloud data. In ICDCS, pages 253–262, 2010.
- [70] F. Wang et al. Splinter: Practical private queries on public data. In NSDI, pages 299–313, 2017.
- [71] A. C. Yao. How to generate and exchange secrets (extended abstract). In FOCS, pages 162–167, 1986.
 [72] F. Thong et al. Efficient multi-party private set intersection against multiparty.
- [72] E. Zhang et al. Efficient multi-party private set intersection against malicious adversaries. In CCSW, page 93–104, 2019.
- [73] Q. Zheng et al. Verifiable delegated set intersection operations on outsourced encrypted data. In IC2E, pages 175–184, 2015.

A MAXIMUM VERIFICATION ALGORITHM

This section develops a method to verify the maximum query result produced by servers. First, note that in this section, we will use blue color to refer to steps and variables of PSI Maximum Query (§6.3) and pick color to indicate steps for revealing DB owner identity. Now, recall that during computation in STEP 2 of §6.3, S_1 or S_2 may do at least one of the following: (i) not implement the permutation function, (ii) skip some values to permutate, (iii) skip some values to send to S_a , (iv) change the maximum value or the identity of the DB owner having the maximum value by generating fake shares, (v) skip some values to store in $fpos^{S_\phi}[]$ in §6.3. In addition, S_a can do the following: (i) generate a fake maximum value with the fake identity of the DB owner, and (ii) tries to prove that S_1 and/or S_2 are not sending some/all values.

Thus, our objective is to verify that servers have executed the protocol correctly. The verification process involves both additive and multiplicative shares, and uses an additional server S_3 (which communicates with only S_a and DB owners).

PART 1. The first part is used to verify the above-mentioned first four tasks of S_1 and/or S_2 , and to verify the above-mentioned second task of S_a .

STEP 1: DB owner. The DB owners execute two tasks: (*i*) *securely* find the sum of the maximum values at all DB owners, without knowing the maximum values of others, and (*ii*) outsourcing data. *Securely finding sum of the maximum values*. The *i*th DB owner executes the following:

$$\ell_i \leftarrow \mathcal{PF}(id[]), \beta_i \leftarrow f(\mathcal{M}_i) + r_i + \ell_i + rn_i, rn_i > 0$$
 (22)

$$\gamma_i \leftarrow \beta_i + \gamma_{i-1}, \gamma_0 = 0 \tag{23}$$

 \mathcal{DB}_i , first, executes the permutation function \mathcal{PF} on identities of DB owners to know the position (ℓ_i) on which its value's shares will be placed by \mathcal{S}_{ϕ} ($\phi \in \{1,2\}$) in STEP 2 of §6.3. Then, \mathcal{DB}_i implements the same function (i.e., $f(\mathcal{M}_i) + r_i$) as executed in STEP 1 of §6.3 and adds ℓ_i with a random number $rn_i > 0$. This step produces a value β_i .

Finally, the value γ_{i-1} , *i.e.*, the output of the same computation at the previous $(i-1)^{th}$ DB owner, is added to β_i , and results in γ_i that is sent to $(i+1)^{th}$ DB owner. Note that using m_i , \mathcal{DB}_i hides its maximum value, since just sending $f(\mathcal{M}_i) + r_i + \ell_i$ to \mathcal{DB}_{i+1} may reveal the maximum value at \mathcal{DB}_i , especially, when i = 1.

Consequently, the m^{th} DB owner knows the sum of the maximum values (denoted by sum_max) at all DB owners with their added random numbers. The m^{th} DB owner sends sum_max to all the DB owner.

Outsourcing data. \mathcal{DB}_i outsources the following to S_{ϕ} , $\phi \in \{1, 2\}$: (i) its maximum value of the attribute A_c by following STEP 1 of §6.3, i.e., $A(v)_i^{\phi}$, (ii) additive shares of m_i as $A(m)_i^{S_{\phi}}$, (iii) multiplicative share of β_i using a polynomial of degree one (denoted by $S(\beta^1)_i^{\phi}$) and using a polynomial of degree two (denoted by $S(\beta^2)_i^{\phi}$). (It will be clear soon that degree one (or two) shares are used to verify S_1 (or S_2) working to permute additive shares and sends all shares to S_{α_i})

STEP 2: Server. In addition to permute the shared maximum values received from the DB owners (as in STEP 2 of §6.3), S_{ϕ} ($\phi \in \{1, 2\}$) permutes the shared random values and sends both the permuted

shared random numbers ($output_rn^{S_{\phi}}[]$, Equation 25) and permuted maximum values ($output^{S_{\phi}}[]$) to S_a . Equation 24 is the same Equation 6.3 to permute shared maximum value.

$$input^{S_{\phi}}[i] \leftarrow A(v)_{i}^{\phi}, 1 \leq i \leq m,$$

$$output^{S_{\phi}}[] \leftarrow \mathcal{PF}(input^{S_{\phi}}[])$$
(24)

$$input_rn^{S_{\phi}}[i] \leftarrow A(rn)_i, 1 \le i \le m,$$
 $output \ rn^{S_{\phi}}[] \leftarrow \mathcal{PF}(input \ rn^{S_{\phi}}[])$

$$(25)$$

Also, (in Equation 26) S_1 permutes multiplicative shares of degree one using a different permutation function \mathcal{PF}' and sends to S_a , while S_2 only adds multiplicative shares of degree one and sends to all DB owners. Additionally, (in Equation 27) S_2 permutes multiplicative shares of degree two using a different permutation function \mathcal{PF}'' and sends to S_a , while S_1 only adds multiplicative shares of degree two and sends to all DB owners.

$$\begin{array}{l} in_deg1_share^{S_1}[i] \leftarrow S(\beta^1)_i^1, 1 \leq i \leq m, \\ out_deg1_share^{S_1}[] \leftarrow \mathcal{PF'}(in_deg1_share^{S_1}[]), \\ sum_deg1_share^{S_2} \leftarrow \sum_{1 \leq i \leq m} S(\beta^1)_i^2, 1 \leq i \leq m. \\ sum_deg2_share^{S_1} \leftarrow \sum_{1 \leq i \leq m} S(\beta^2)_i^1, 1 \leq i \leq m, \\ in_deg2_share^{S_2}[i] \leftarrow S(\beta^2)_i^2, 1 \leq i \leq m, \\ out_deg2_share^{S_2}[] \leftarrow \mathcal{PF''}(in_deg2_share^{S_2}[]). \end{array} \tag{27}$$

<u>Proof creation for the received shares at S_a .</u> S_a receives permuted additive shares of the maximum values $output^{S_{\phi}}[]$, permuted additive shares of random numbers $output_rn^{S_{\phi}}[]$, permuted multiplicative shares of β_i (= $f(\mathcal{M}_i) + r_i + \ell_i + rn_i$) of degree one $out_deg1_share^{S_1}[]$, and permuted multiplicative shares of β_i of degree two $out_deg2_share^{S_1}[]$. Here, S_a needs to create proof for two things: (i) it has received $k \leq m$ shares from S_1 and S_2 , and (ii) it has not created/deleted any share received from S_1 and S_2 .

To show that S_a has received shares from servers S_1 and S_2 , S_a executes:

$$sum_max \leftarrow \sum_{1 \le i \le k} (i + output^{S_{\phi}}[i] + output_rm^{S_{\phi}}[i]), k \le m$$
(28)

Then, S_a creates additive and multiplicative shares of sum_max (denoted by $A(sum_max)^{S_\phi}$ and $S(SSsum_max)^{S_\phi}$, respectively), and sends it to S_ϕ ($\phi \in \{1,2\}$), which, in turn, send them to all DB owners.

Further, to show that S_a has not created/deleted any share received from S_1 and S_2 , S_a adds all multiplicative shares of degree one with their position and sends the output to S_1 that sends it to all DB owners. Also, S_a adds all multiplicative shares of degree two with their position and sends the output to S_2 that sends it to all DB owners.

$$sum_deg1 \leftarrow \sum_{1 \le i \le k} (out_deg1_share^{S_1}[i]), k \le m$$
 (29)

$$sum_deg2 \leftarrow \sum_{1 < i < k} (out_deg2_share^{S_2}[i]), k \le m^5$$
 (30)

Proof creation for the correct maximum value finding at S_a . First, $\overline{S_a}$ needs to show that it is finding the correct maximum value (and the identity of the DB owner). To do so, we discuss the approach in ROUND 2 below. Second, S_a , also, needs to make sure that if the additive shares of maximum value $(A(max)^{S_{\phi}})$, computed in STEP 2 of §6.3) and the index of the DB owner $(A(index)^{S_{\phi}})$ are

altered by S_{ϕ} , it will be deleted by the DB owners. To do so, S_a also creates multiplicative secret-shares using SSS of max (denoted by $S(SSmax)^{S_{\phi}}$), as well as, of index (denoted by $S(SSindex)^{S_{\phi}}$), and sends them to DB owners via S_{ϕ} , $\phi \in \{1, 2\}$.

STEP 3: DB owner. DB owners receive the following from S_1 and S_2 :

- (1) Additive and multiplicative shares of the maximum value $A(max)^{S_{\phi}}$ and $S(SSmax)^{S_{\phi}}$, respectively.
- (2) Additive and multiplicative shares of the index $A(index)^{S_{\phi}}$ and $S(SSindex)^{S_{\phi}}$, respectively.
- (3) Additive and multiplicative shares of sum of all additive shares for maximum values and random numbers of DB owners with the current positive in the index $A(sum_max)^{S_{\phi}}$ and $S(Ssum_max)^{S_{\phi}}$, respectively.
- (4) Sum of multiplicative shares of degree one sum_deg1 from S_a and sum_deg1_share^{S₂} from S₂.
- (5) Sum of multiplicative shares of degree two sum_deg2 from S_a and $sum_deg2_share^{S_1}$ from S_1 . Now, we show how DB owners will detect malicious behavior of S_a or S_{ϕ} .

Case 1: S_a and S_ϕ work honestly. In this case, sum_max = $\overline{A(sum_max)^{S_1} + A(sum_max)^{S_2}}$, since the way sum_max computed by DB owners and sum_max computed by S_a is identical. Thus, if S_ϕ , $\phi \in \{1,2\}$ have executed the task correctly and S_a receives all shares sent by S_ϕ , the above equation must be true.

 $Case\ 2: S_a\ works\ honestly,\ but\ not\ S_\phi.$ In this case, sum_max $\neq A(sum_max)^{S_1} + A(sum_max)^{S_2} = Interpolate(S(SSsum_max)^{S_1}, S(SSsum_max)^{S_2}),$ where Interpolate() is a Lagrange interpolation function to recover the secret value.

Case 3: S_{ϕ} works honestly, but not S_a . In this case, while S_a may behave maliciously, it can try to prove malicious behavior of S_{ϕ} . We divide this case into three subcases based on what S_a can prove the malicious behavior of S_{ϕ} , as follows:

Subcase 3.1: S_{ϕ} skips to send $j^{th} \leq m$ share. In this case, S_a need to prove that

 $A(sum_max)^{S_1} + A(sum_max)^{S_2} - (j + output^{S_{\phi}}[j] + output_rn^{S_{\phi}}[j])$

- = $(sum_deg1 out_deg1_share^{S_1}[j]) + (sum_deg1_share^{S_2} sum_deg1_share^{S_2}[j])$
- = $(sum_deg2 out_deg2_share^{S_2}[j]) + (sum_deg2_share^{S_1} sum_deg2_share^{S_1}[j])$.

Note that this condition is impossible to hold unless $\mathcal{S}_{\phi=\{1,2\}}$ behaves maliciously. The reason is: if \mathcal{S}_a has received all shares from \mathcal{S}_ϕ and \mathcal{S}_a tries to show not receiving j^{th} share, then \mathcal{S}_a can trivially skip any j^{th} share from $output^{\mathcal{S}_\phi}[]$ and $output_rn^{\mathcal{S}_\phi}[]$. However, \mathcal{S}_a cannot predict the multiplicative share $S(\beta^1)^1_j$ from $out_deg1_share^{\mathcal{S}_1}[]$ and $S(\beta^2)^2_j$ from $out_deg2_share^{\mathcal{S}_2}[]$. Thus, the above equation cannot be true.

Subcase 3.2: S_1 skips to send $j^{th} \le m$ share. In this case, the following condition needs to be true: $A(sum_max)^{S_1} + A(sum_max)^{S_2} - (j + output^{S_1}[j] + output_rn^{S_1}[j]) = (sum_deg1 - out_deg1_share^{S_1}[j]) + (sum_deg1_share^{S_2} - output^{S_1}[j]) + (sum_deg1_share^{S_2} - output^{S_1}[j])$

sum deg1 share $S_2[j]$). The argument for this equation can be followed like subcase 3.1.

Subcase 3.3: S_2 skips to send $j^{th} \le m$ share. In this case, the following condition needs to be true: $A(sum_max)^{S_1}$ + $A(sum_max)^{S_2} - (j + output^{S_2}[j] + output_rn^{S_2}[j]) =$ $(sum \ deg2 - out \ deg2 \ share^{S_2}[j]) + (sum \ deg2 \ share^{S_1} - out \ deg2)$ sum deg2 share $S_1[i]$). The argument for this equation can be followed like subcase 3.1.

To verify that S_1 and S_2 forwarded the correct shares of the maximum value and the DB owner's identity, DB owners compare Interpolate($S(SSmax)^{S_1}$, $S(SSmax)^{S_2}$) against max and Interpolate($S(SSindex)^{S_1}$, $S(SSindex)^{S_2}$) against pos. If these values are equal, it shows that \mathcal{S}_{ϕ} has sent the shares that were sent by S_a .

PART 2. The second part verifies that the maximum value and the identity of the DB owner having the maximum value, found by S_a are correct.

STEP 4: DB owners. DB owners who find they have larger value compared to the announced maximum values max by S_a (due to Step 3 of §6.3), then they generate a value $\theta = 1$; otherwise $\theta = 0$. Also, they generate an additional value $\Delta = \beta_i - 1$, if $\theta = 1$; otherwise, $\Delta = \beta_i$, where $\beta = f(\mathcal{M}_i) + r_i + \ell_i + rn_i$; computed in Step 1 of verification; see Equation 22. Then, \mathcal{DB}_i creates the following additive shares: (i) additive share of θ_i , denoted by $A(\theta)_i^{\phi}$, (ii) additive shares of Δ_i (denoted by $A(\Delta)_i^{\phi}$). All shares are sent to S_{ϕ} , $\phi \in \{1, 2\}$. Also, \mathcal{DB}_i send additive shares $A(\alpha)i^{S_{\phi}}$, where $\alpha_i = 1$ indicates \mathcal{DB}_i has the maximum value and it was computed in Step 4 of §6.3).

Also, DB owners to verify the identity of the DB owner having the maximum value create a value, as follows: $\mu_i = \beta_i - 1$, if \mathcal{DB}_i has the maximum value according to STEP 3 of §6.3; otherwise, $\mu_i = \beta_i$. Then, \mathcal{DB}_i outsources additive shares of μ_i , denoted by $A(\mu)_{i}^{\mathcal{S}_{\phi}}$.

STEP 5: Server. This step will generate proof to verify that whether servers have eliminated any share or not, and whether it has processed the shares as desired or not. Servers do the following two

Task 1. Since server may skip all or some j^{th} shares, they need to generate proofs to show all inputs form m DB owners are processed. At the end of this task, they produce $sum\theta$, $sum\beta proof$, and $sum\theta \Delta$ and send to all DB owners.

$$sum\theta^{S_{\phi}} \leftarrow \sum_{1 \leq i \leq m} A(\theta)_{i}^{S_{\phi}}, sum\beta proof^{S_{\phi}} \leftarrow \sum_{1 \leq i \leq m} A(\beta)_{i}^{S_{\phi}},$$
$$sum\theta \Delta^{S_{\phi}} \leftarrow \sum_{1 \leq i \leq m} A(\theta)_{i}^{S_{\phi}} + A(\Delta)_{i}^{S_{\phi}}$$
(31)

Task 2. In order to generate a proof for the maximum value and identities of the DB owners having the maximum value, servers do the following in addition to creating $fpos^{S_{\phi}}[]$ in Step 5 of §6.3:

$$fpos^{S_{\phi}}[i] \leftarrow A(\alpha)_{i}^{S_{\phi}}, 1 \leq i \leq m$$

$$sum_fpos^{S_{\phi}} \leftarrow \sum_{1 \leq i \leq m} fpos[i]$$
(32)

$$sum_fpos^{S_{\phi}} \leftarrow \sum_{1 \le i \le m} fpos[i]$$
 (33)

$$fpos_proof^{S_{\phi}}[i] \leftarrow A(\mu)_{i}^{S_{\phi}}, 1 \leq i \leq m$$
Servers send $fpos^{S_{\phi}}[i], fpos^{S_{\phi}}[i], and sum_fpos^{S_{\phi}}.$
(34)

STEP 6: DB owner. In this step, DB owners verify: (i) S_a has not found a smaller or a larger value than the actual maximum value among DB owners, and (ii) fpos S_{ϕ} [] STEP 5 of §6.3 is correct. DB owners receives the following from servers: $sum\theta^{S_{\phi}}$, $sum\beta proof^{S_{\phi}}$, $sum\theta \Delta^{S_{\phi}}$, $fpos^{S_{\phi}}[]$, $fpos^{S_{\phi}}[i]$, and $sum\ fpos^{S_{\phi}}$. Af-Verifying the shares of maximum values and positions that are sent by S_a . ter adding both shares, it will result in $sum\theta$, $sum\beta proof$, $sum\theta'$, fpos[], fpos_proof[], and sum_fpos.

> Verifying that all inputs by m DB owners have been included. DB owners will verify that servers have received all the *m* shares from DB owners and sum θ is computed over all m shares of $A(\theta)_i$. If DB owners finds Equation 35 to be true, then it shows that servers computed above-mentioned task 1 in STEP 5 correctly, where sum max was computed in STEP 1.

$$sum\beta + sum\theta = sum\theta' = sum_max$$
 (35)

Note that the adversary wishes not to inform about the actual maximum value (say, c) to \mathcal{DB}_i that has a smaller value (say, a) than the announced maximum value (say, b); i.e., a < b < c. Thus, if \mathcal{DB}_i obtains sum $\theta = 0$, then \mathcal{DB}_i will consider b as the actual value. Thus, in this case, the verification method needs to produce $sum\theta > 0$ at \mathcal{DB}_i . However, for the adversary, it is hard create shares of $sum\theta$ such that the result will be zero, since the adversary is not aware of how many DB owners have sent $\theta = 1$ and so $\Delta = \beta - 1$. Thus, the adversary cannot create shares such that $sum\beta = sum\theta'$ equals to sum_max . Hence, servers cannot skip processing any $j^{t\bar{h}}$ share or select any i^{th} share to produce $sum\hat{\beta}$, $sum\theta\Delta$, and $sum\theta$.

Verifying max is not smaller than actual maximum value. If $sum\theta > 0$, then it shows that S_a has found a value that is smaller than the maximum value at one of the DB owners, since sum θ contains the number of DB owners that have a larger value than max, announced value by S_a .

Verifying max is not larger than actual maximum value. Note that if sum $\theta = 0$, then it does not ensure that S_a has announced the correct maximum value, since S_a may announce a value that is larger than the actual maximum value among DB owners. Note that in this case, sum fpos = 0, since no DB owner will find their value as the maximum value. Note that \mathcal{S}_ϕ may maliciously compute $sum_fpos^{S_{\phi}}$; however, we can verify it using the same method we used to verify sum θ in Equation 31.

Verifying max. Now, once the announced maximum is not smaller or larger than the actual maximum value, the DB owner verifies that he/she knows the correct maximum value.

Verifying fpos[]. If the maximum value is verified to be correct, then we verify the identity of DB owners having the maximum value. If DB owner finds: $\sum_{1 \le i \le m} fpos[i] + fpos_proof[i] =$ sum_max, then it shows servers correctly allocated $A(\alpha)_i$ shares in fpos[]. The correctness argument can be followed as we discussed in Equation 35.