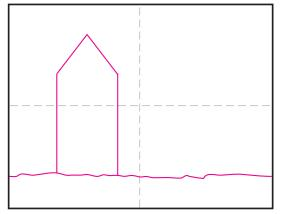
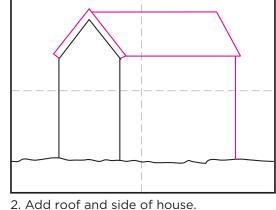
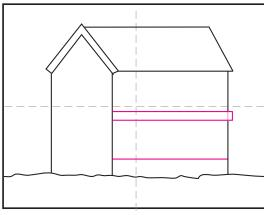
Paint a Haunted House



1. Draw ground line and end of house.





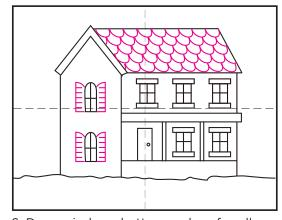
3. Draw porch divider lines.



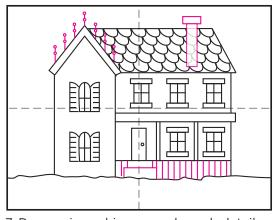
4. Add windows and front door.



5. Add more windows and detail.



6. Draw window shutters and roof scallops.



7. Draw spires, chimney and porch details.



8. Add moon and landscape around house.



9. Trace with a marker and add watercolors.

Haunted House



