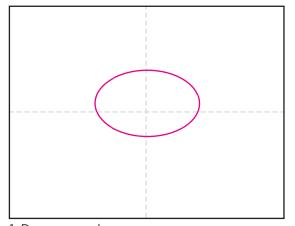
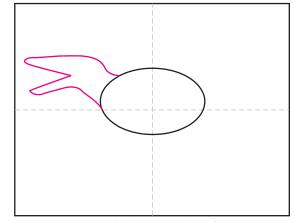
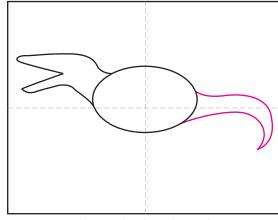
## Draw a Spinosaurus



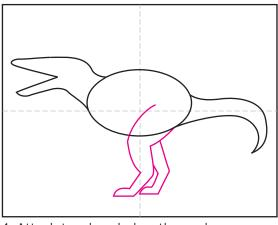
1. Draw an oval.



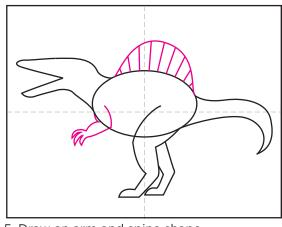
2. Attach a head shape to the left.



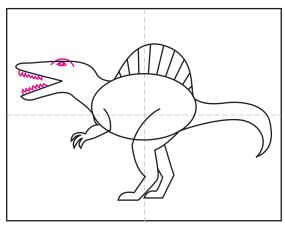
3. Draw a tail attached to the right.




4. Attach two legs below the oval.




5. Draw an arm and spine shape.




6. Add teeth and eye to the head.



7. Carefully erase all the gray lines shown.



8. Draw a background.



9. Trace with a marker and color.



## Spinosaurus

