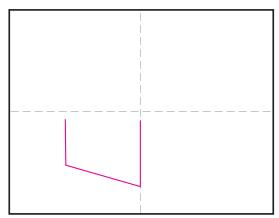
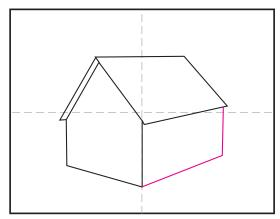
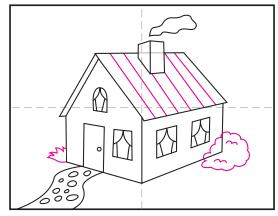
Draw a 3D House



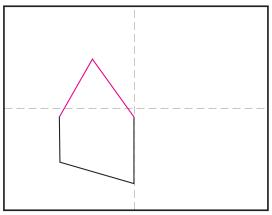
1. Start the side of the house.

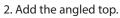


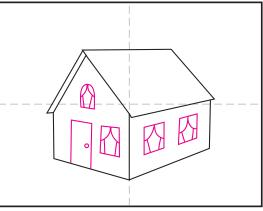
4. Finish the other side of the house.




7. Add the roof lines and bushes.



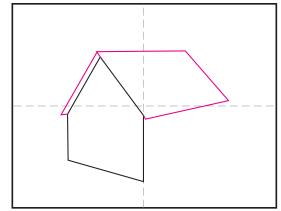




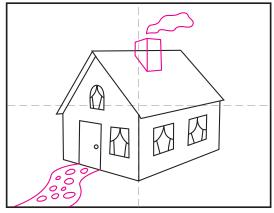
5. Draw a door and windows.



8. Finish with more landscaping.



3. Draw the roof lines.



6. Add the chimney and stone path.



9. Trace with a marker and color.

3D House

