
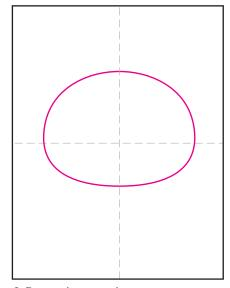
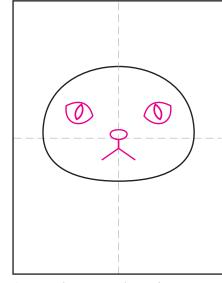
How to Draw a Cat Face



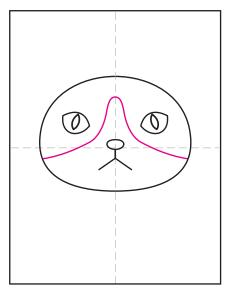
1. Scan to see this cat video on YouTube.




2. Draw a large oval.




3. Draw the nose and mouth.



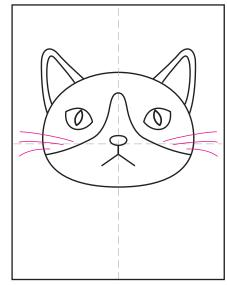
4. Add a line for the black fur.



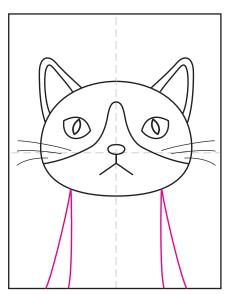
5. Draw two large ears.



6. Add an edge to the ears.



7. Draw the whiskers on each cheek.



8. Finish with shoulder lines.



9. Trace with a marker and color.

Draw a Cat Face

