

## Oregon Data extracted from the National Survey on Drug Use and Health, released December 2021

The National Survey on Drug Use and Health (NSDUH) provides national and state-level data on the use of tobacco, alcohol, illicit drugs (including the non-medical use of prescription drugs) and mental health in the United States. Information from NSDUH is used to support prevention and treatment programs, monitor substance use trends, estimate the need for treatment and inform public health policy.



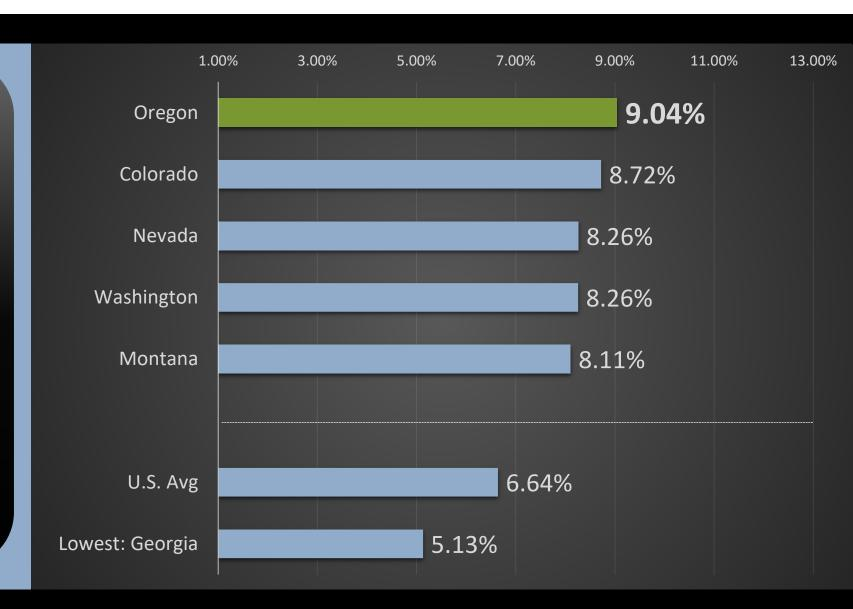


#### Illicit Drug Use Disorder Past Year,

NSDUH December 2021 Report (2019-2020, n=135,000, ages 12 and older) U.S. State Rankings

### Oregon Ranks 1<sup>st</sup>

Percent of population (teens & adults) with past year illicit drug use disorder



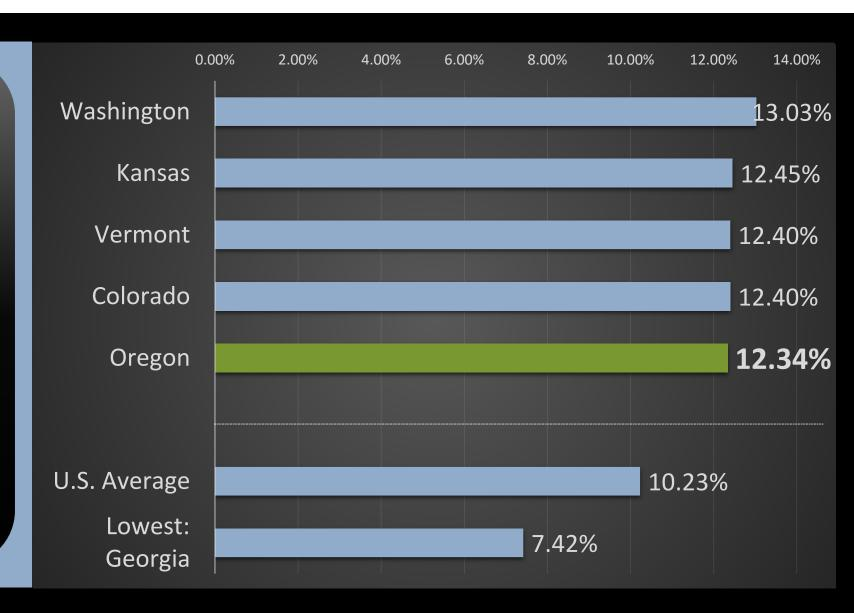


#### Alcohol Use Disorder Past Year,

NSDUH December 2021 Report (2019-2020, n=135,000, ages 12 and older) U.S. State Rankings

### Oregon Ranks 5<sup>th</sup>

Percent of population (teens & adults) alcohol use disorder past year



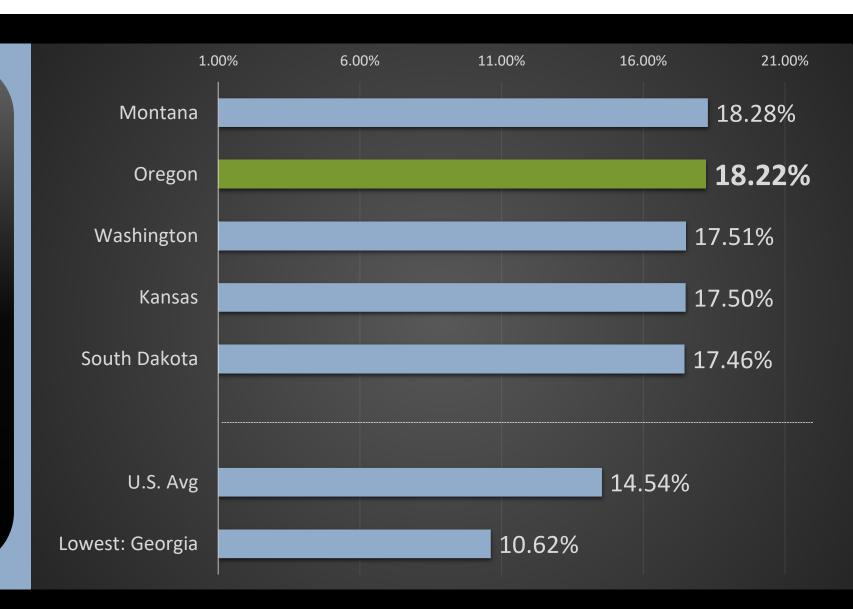


#### Any Substance Use Disorder Past Year,

NSDUH December 2021 Report (2019-2020, n=135,000, ages 12 and older) U.S. State Rankings

### Oregon Ranks 2<sup>nd</sup>

Percent of population (teens & adults) with past year substance use disorder





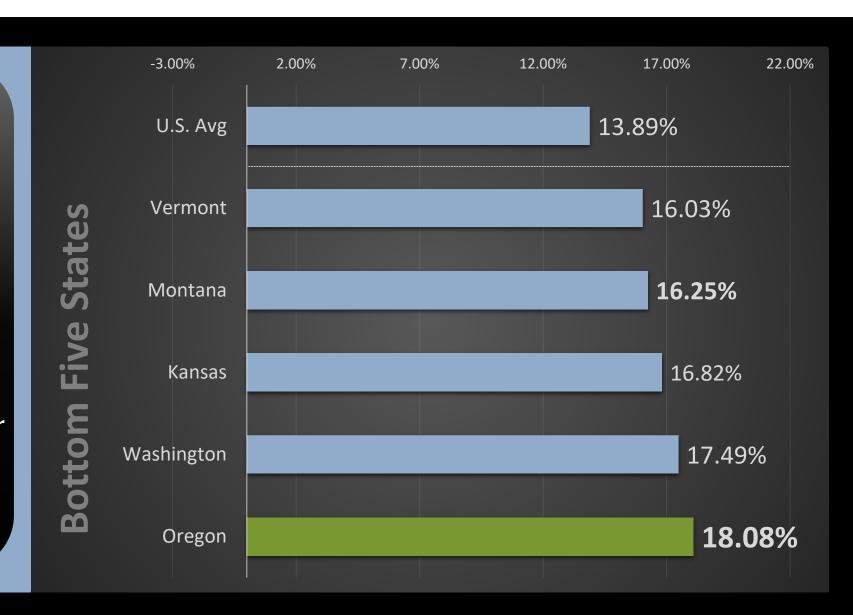


#### Needing but not Receiving Treatment for SUDs,

NSDUH December 2021 Report (2019-2020, n=135,000, ages 12 and older) U.S. State Rankings

### Oregon Ranks 50<sup>th</sup>

Percent of population
(teens & adults)
Needing but not
receiving treatment for
SUDs



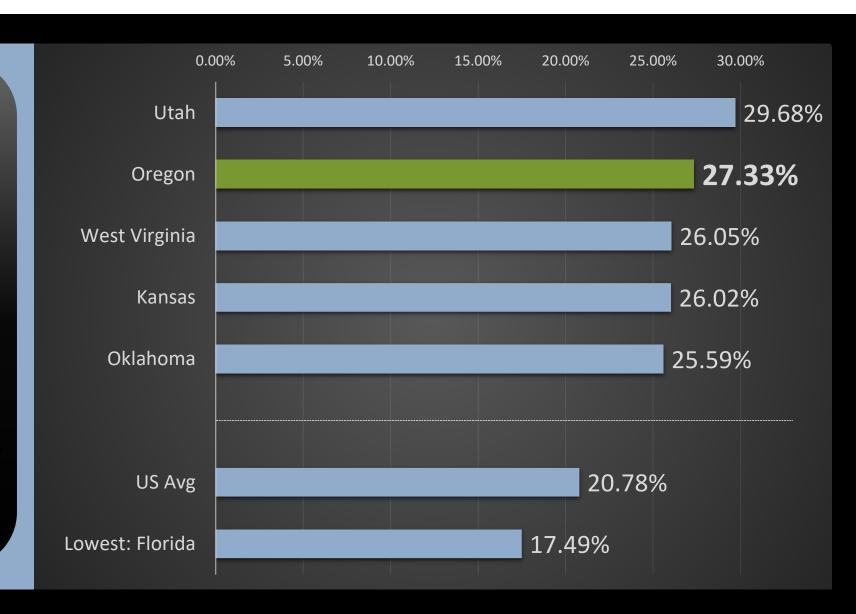


#### Any Mental Illness Past Year,

NSDUH December 2021 Report (2019-2020, n=135,000, ages 12 and older) U.S. State Rankings

### Oregon Ranks 2<sup>nd</sup>

Percent of population
(teens & adults)
with any mental
Illness in the past year



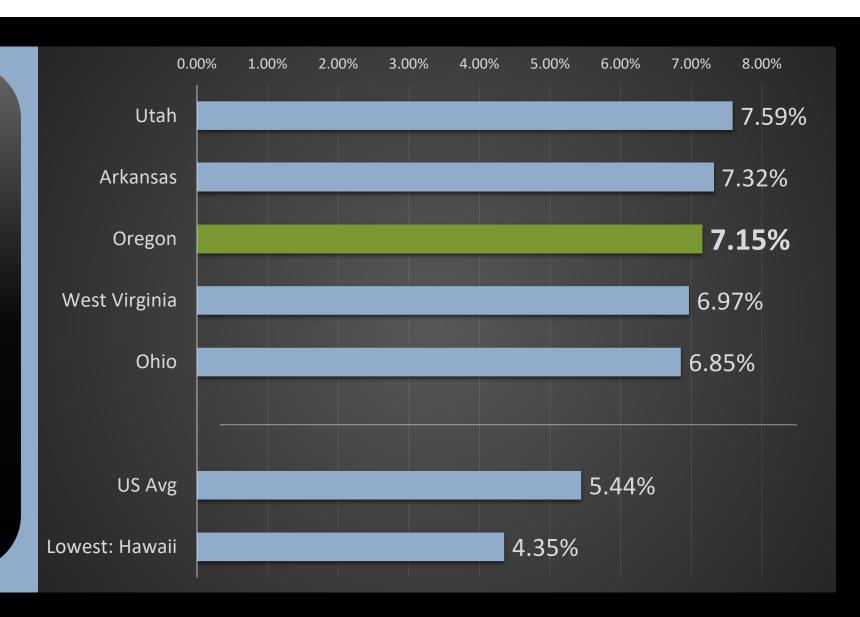


#### Serious Mental Illness Past Year,

NSDUH December 2021 Report (2019-2020, n=135,000, ages 12 and older) U.S. State Rankings

### Oregon Ranks 3<sup>rd</sup>

Percent of population (teens & adults) with past year serious mental illness





#### Any Mental Illness Past Year vs. Received Services,

*NSDUH December 2021 Report (2019-2020, n=135,000, ages 12 and older) U.S. State Rankings* 

### Oregon

Percent of population (teens & adults) with past year: any mental illness, and services for mental health



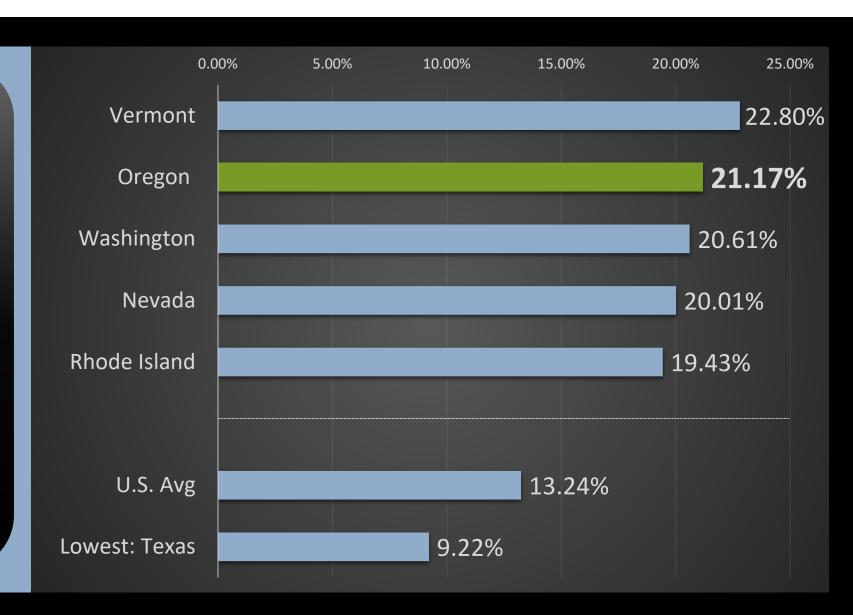


#### Illicit Drug Use in the Past Month,

NSDUH December 2021 Report (2019-2020, n=135,000, ages 12 and older) U.S. State Rankings

### Oregon Ranks 2<sup>nd</sup>

Percent of population (teens & adults) reporting past month Illicit drug use



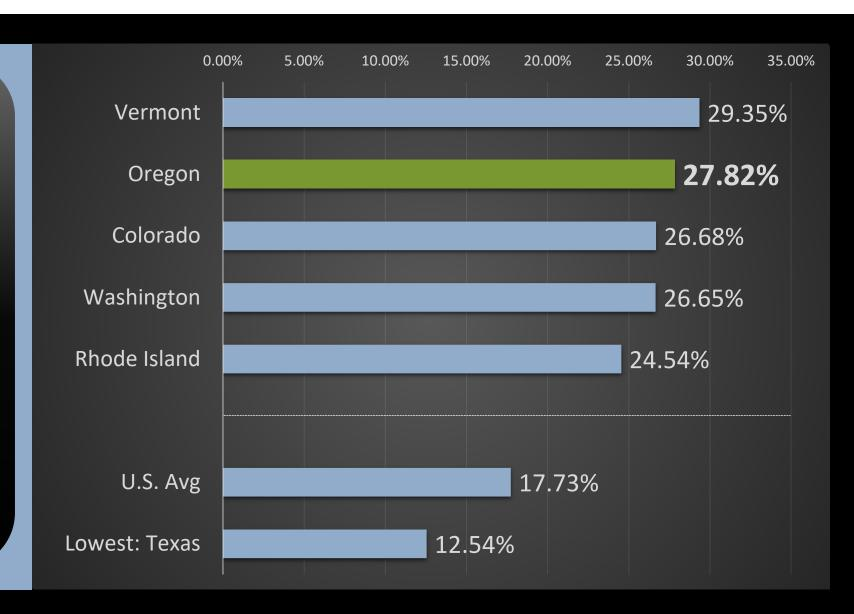


#### Marijuana Use in the Past Year,

*NSDUH December 2021 Report (2019-2020, n=135,000, ages 12 and older) U.S. State Rankings* 

### Oregon Ranks 2<sup>nd</sup>

Percent of population (teens & adults) reporting past year marijuana use



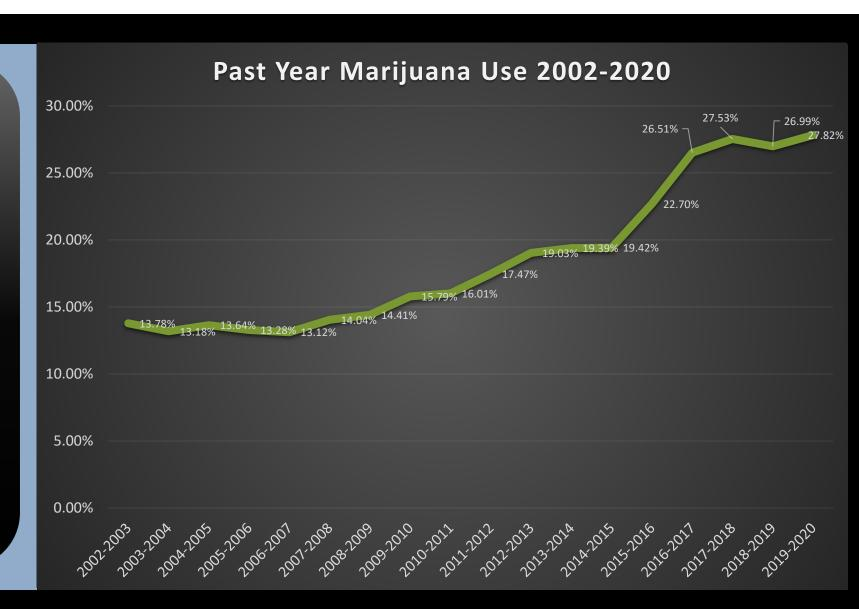


#### Marijuana Use in the Past Year,

NSDUH (2002-2020, n=135,000, ages 12 and older) U.S. State Rankings

## Oregon 2002-2020

Percent of population (teens & adults) reporting past year marijuana use



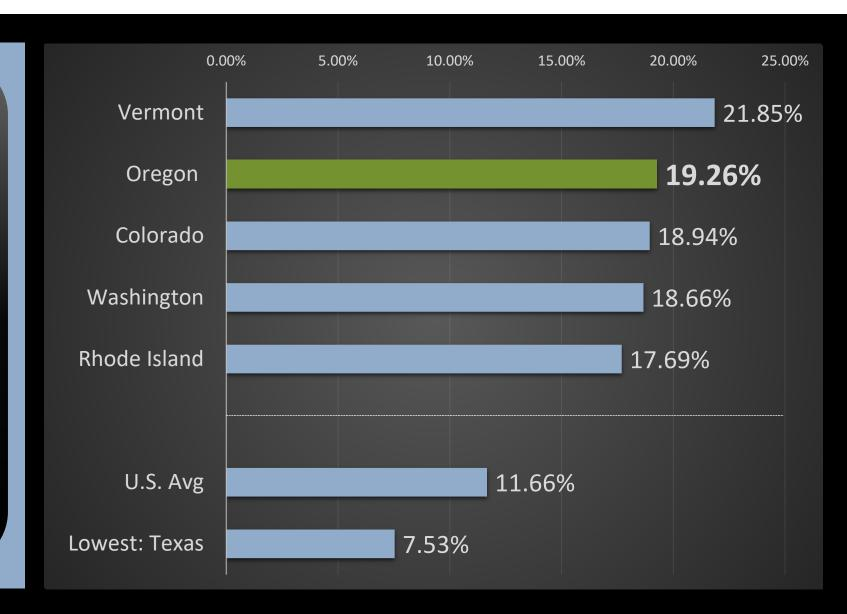


#### Marijuana Use in the Past Month,

NSDUH December 2021 Report (2019-2020, n=135,000, ages 12 and older) U.S. State Rankings

### Oregon Ranks 2<sup>nd</sup>

Percent of population (teens & adults) reporting past month marijuana use



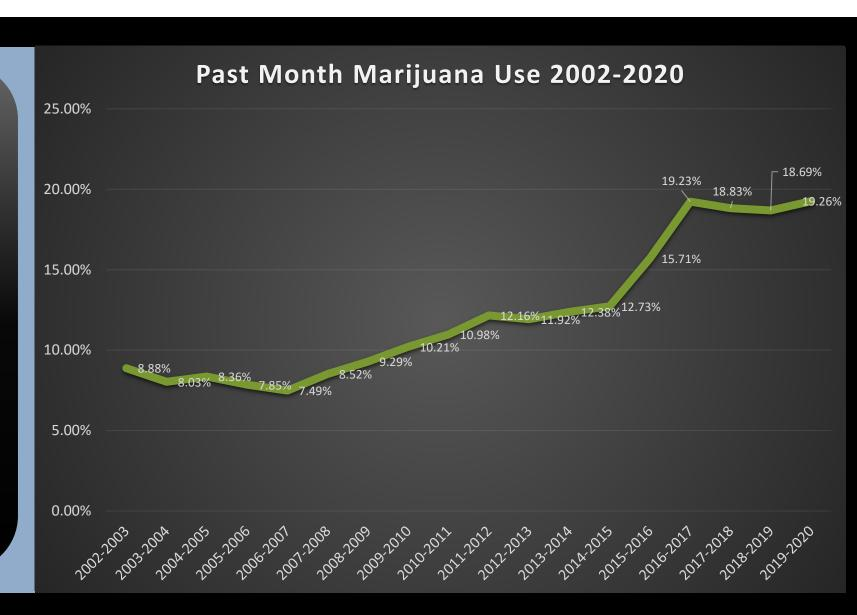


#### Marijuana Use in the Past Month,

NSDUH (2002-2020, n=135,000, ages 12 and older) U.S. State Rankings

# Oregon 2002-2020

Percent of
population
(teens & adults)
reporting
past month
marijuana use



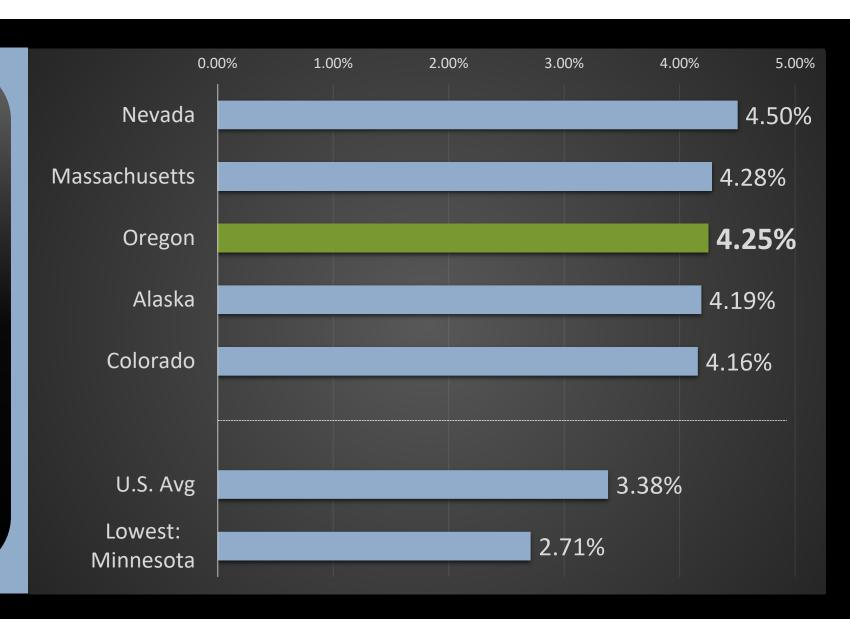


#### Illicit Drug Use other than Marijuana in the Past Month,

NSDUH December 2021 Report (2019-2020, n=135,000, ages 12 and older) U.S. State Rankings

### Oregon Ranks 3<sup>rd</sup>

Percent of
population
(teens & adults)
reporting past mo.
illicit drug use other
than marijuana



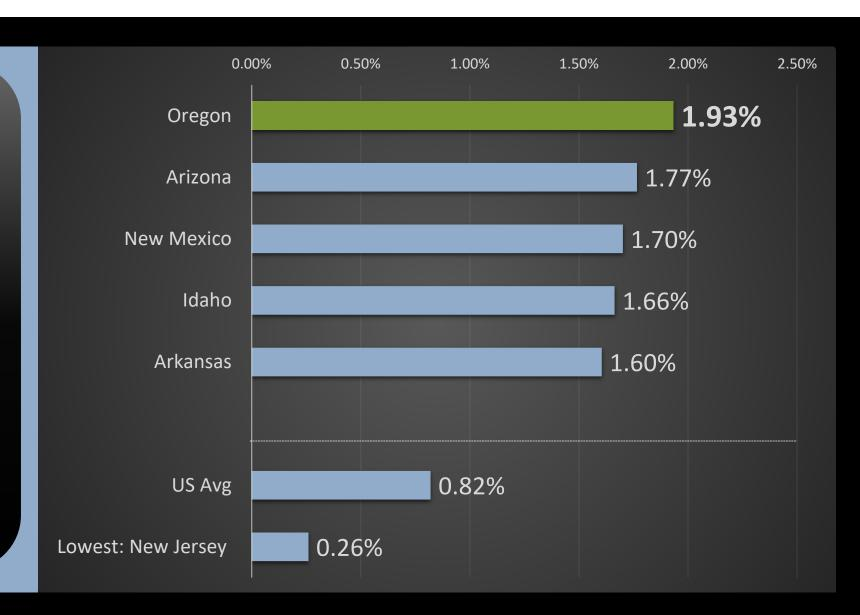


#### Methamphetamine use Past Year,

NSDUH December 2021 Report (2019-2020, n=135,000, ages 12 and older) U.S. State Rankings

### Oregon Ranks 1<sup>st</sup>

Percent of population (teens & adults) reporting past year methamphetamine use



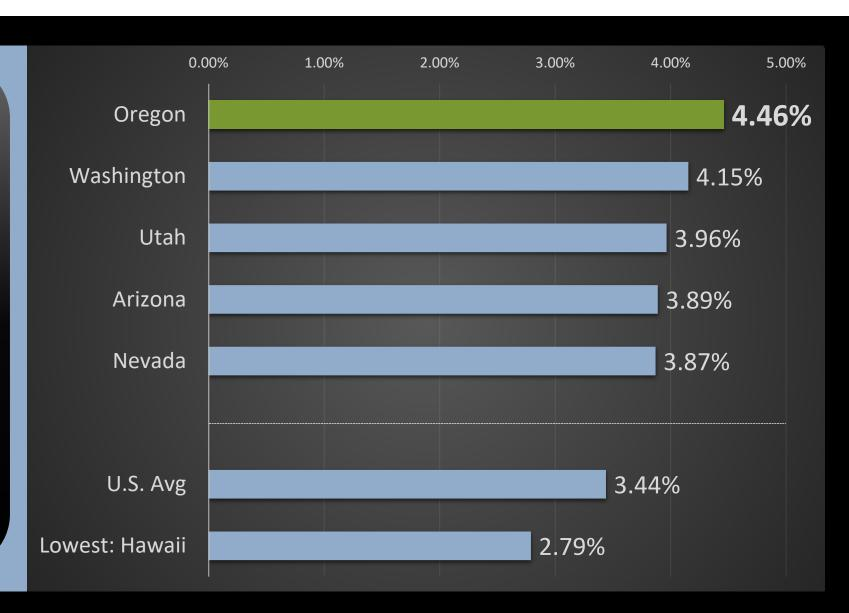


#### Rx Opioid misuse Past Year,

NSDUH December 2021 Report (2019-2020, n=135,000, ages 12 and older) U.S. State Rankings

### Oregon Ranks 1<sup>st</sup>

Percent of
population
(teens & adults)
reporting past year
Rx opioid misuse



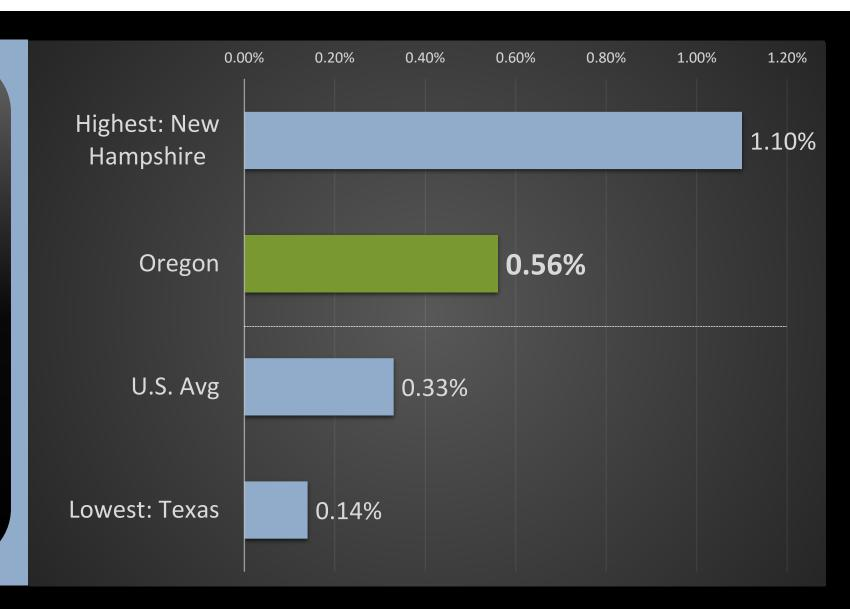


#### Heroin use in the Past Year,

NSDUH December 2021 Report (2019-2020, n=135,000, ages 18 and older) U.S. State Rankings

### Oregon Ranks 11<sup>th</sup>

Percent of
population
(adults)
reporting past year
heroin use.



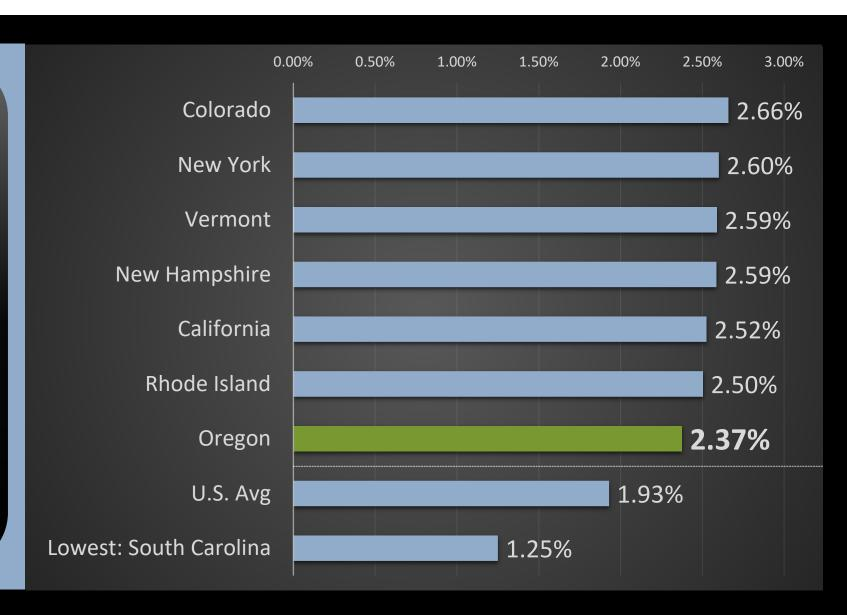


#### Cocaine use Past Year,

NSDUH December 2021 Report (2019-2020, n=135,000, ages 12 and older) U.S. State Rankings

### Oregon Ranks 7<sup>th</sup>

Percent of
population
(teens & adults)
reporting past year
cocaine use



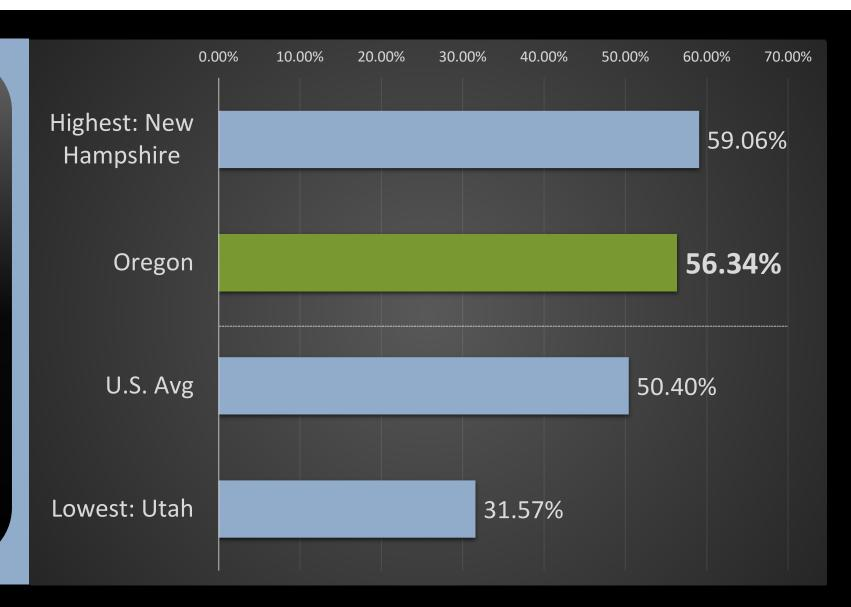


#### Alcohol use in the Past Month,

NSDUH December 2021 Report (2019-2020, n=135,000, ages 12 and older) U.S. State Rankings

### Oregon Ranks 10<sup>th</sup>

Percent of population (teens & adults) reporting past month alcohol use



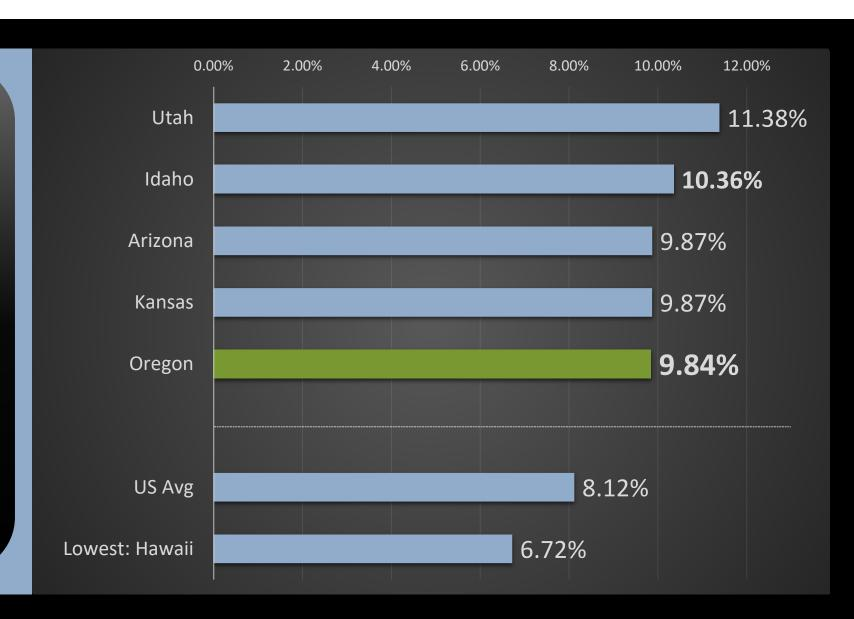


#### Major Depressive Episode Past Year,

NSDUH December 2021 Report (2019-2020, n=135,000, ages 12 and older) U.S. State Rankings

### Oregon Ranks 5<sup>th</sup>

Percent of population (teens & adults) with past year major depressive episode



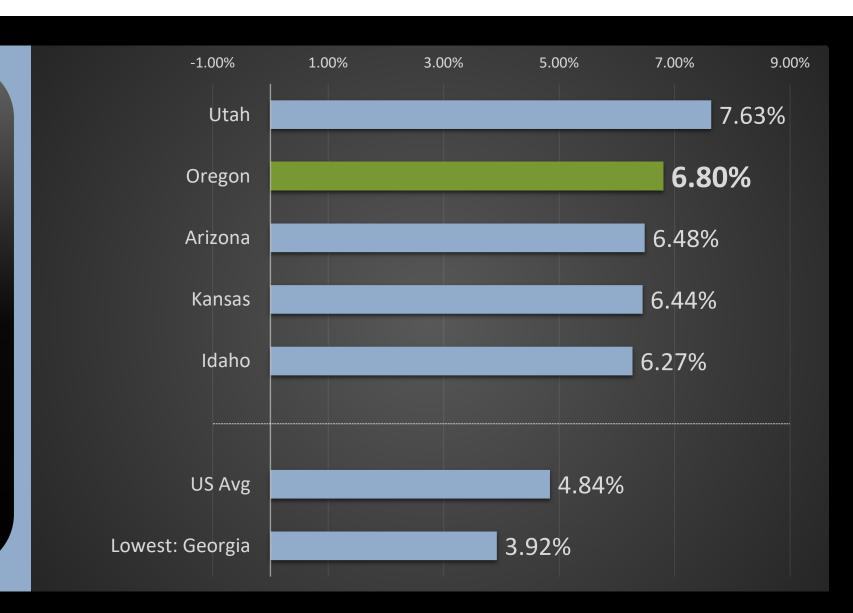


#### Had Serious Thoughts of Suicide Past Year,

NSDUH December 2021 Report (2019-2020, n=135,000, ages 12 and older) U.S. State Rankings

### Oregon Ranks 2<sup>nd</sup>

Percent of population (teens & adults) with past year serious mental illness





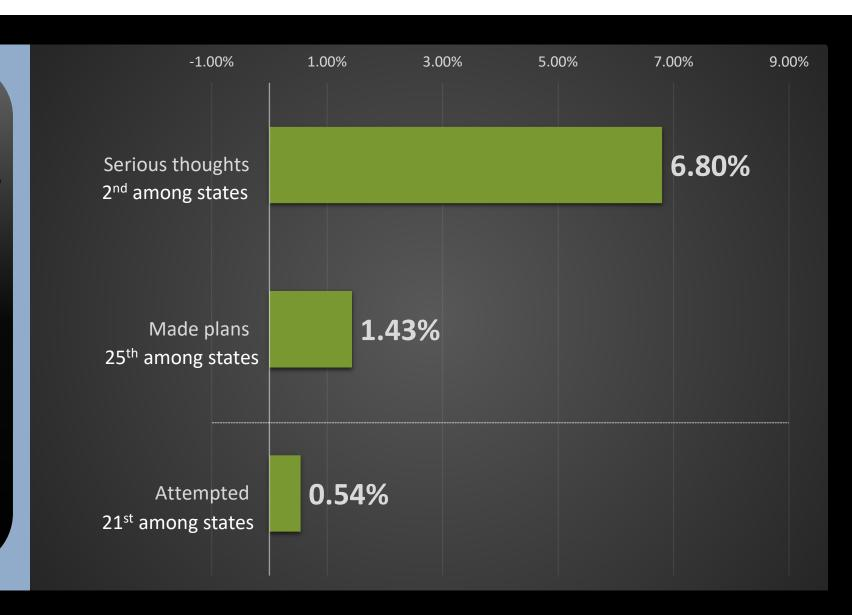
#### Suicide measures,

NSDUH December 2021 Report (2019-2020, n=135,000, ages 12 and older) U.S. State Rankings

Serious thoughts of suicide: 2<sup>nd</sup> among U.S. states

Made any suicide plans: 25<sup>th</sup> among U.S. states

Attempted suicide: 21<sup>st</sup> among U.S. states





NSDUH December 2021 Report (2019-2020, n=135,000, ages 12 and older) U.S. State Rankings

Oregon	Percent of population, ages 12 and older	U.S. Rank Among States	
Illicit Drug Use Disorder Past Year	9.04%	1 <sup>st</sup> in U.S.	TOP:Highest State
Needing but not Receiving Treatment for SUDs	18.08%	50 <sup>th</sup> in U.S.	TOP: Worst State
Any Mental Illness Past Year	27.33%	2 <sup>nd</sup> in U.S.	TOP 10: Very High
Serious Mental Illness Past Year	7.15%	3 <sup>rd</sup> in U.S.	TOP 10: Very High
Illicit Drug Use in the Past Month	21.17%	2 <sup>nd</sup> in U.S.	TOP 10: Very High
Marijuana Use in the Past Year	27.82%	2 <sup>nd</sup> in U.S.	TOP 10: Very High
Marijuana Use in the Past Month	19.26%	2 <sup>nd</sup> in U.S.	TOP 10: Very High
Illicit Drug Use other than Marijuana in the Past Month	4.25%	3 <sup>rd</sup> in U.S.	TOP 10: Very High
Rx Opioid misuse Past Year	4.46%	1 <sup>st</sup> in U.S.	TOP:Highest State
Heroin use in the Past Year	0.56%	11 <sup>th</sup> in U.S.	Higher State
Cocaine use Past Year	2.37%	7 <sup>th</sup> in U.S.	TOP 10: Very High
Methamphetamine use Past Year	1.93%	1 <sup>st</sup> in U.S.	TOP:Highest State
Alcohol use in the Past Month	56.34%	10 <sup>th</sup> in U.S.	TOP 10: Very High
Alcohol Use Disorder	12.34%	5 <sup>th</sup> in U.S.	TOP 10: Very High
Cigarette Use Past Month	15.60%	31st in the U.S.	Near U.S. Average
Serious Thought of Suicide Past Year	6.80%	2 <sup>nd</sup> in the U.S.	TOP 10: Very High
Attempted Suicide Past Year	0.54%	21st in the U.S.	Near U.S. Average
Major Depressive Episode Past Year	9.84%	5 <sup>th</sup> in the U.S.	TOP 10: Very High