# Differentiating Ourselves in the Photovoltaic Industry



# Common Challenges in the Photovoltaic Industry



## Common Challenges in the Photovoltaic Industry:

- Cable selection: Choosing the appropriate type of cable for a solar installation can be challenging, as it depends on various factors such as system voltage, current carrying capacity, environmental conditions, and cable length.
- Quality Control: One of the major concerns for retailers is ensuring the quality of the products they sell. Poor quality products can damage their reputation, lead to customer complaints and returns, and hurt their bottom line.
- Cable installation: Proper installation of PV cables is essential for system performance and reliability, but it can be time-consuming and costly. Poor installation can lead to cable damage, electrical inefficiencies, and system failure.

- Cable management: Managing cables in a solar system can be difficult, particularly for larger installations. Proper labeling, organization, and protection are necessary to ensure easy maintenance and prevent hazards such as tripping or electrocution.
- Environmental factors: Solar installations are often exposed to harsh environmental conditions such as extreme temperatures, UV radiation, moisture, and corrosion, which can damage cables over time and reduce their efficiency, leading to decreased system performance and reliability.

# How Can FRCABLE Help?



- FRCABLE offers competitive pricing for its solar cables. In addition, our use of E-Beam Crosslinking technology can increase the durability and lifespan of its cables, helping businesses to generate more electricity and reducing the need for costly replacements.
- Our solar cables design of high efficiency maximizes the amount of electricity generated from solar energy systems.
   This can help reduce your reliance on traditional energy sources and improve energy independence.
- FRCABLE works with your businesses to develop
   Customized Cable solutions, helping to ensure long-term and effecient installation.

- FRCABLE work with businesses to provide the right PV Accessories.
- By staying informed and providing guidance to its customers, FRCABLE help minimize the risks of its customers' investments in solar energy.
- By offering high-quality solar cables, working closely
  with customers to develop tailored solutions, and
  providing reliable support and guidance, FRCABLE we
  position ourselves as a trusted partner for businesses
  looking to invest in solar energy.

### Who We Are







# Reinventing the Manufacturing Process of Solar Cable



#### Raising the Bar Beyond The Industry Standards

**Get In Touch** 

+86 15557237258/Wechat/WhatsApp Huzhou, Zhejiang, China Email: info@fr-cable.com www.fr-cable.com

#### ABOUT US

FRCABLE is a trailblazing company in the solar photovoltaic industry, specializing in the production of high-quality cables and cross-linked cables, Pv accessories.

Based in China, the company has gained a reputation as a reliable and innovative manufacturer, consistently meeting the evolving needs of its customers. With a state-of-the-art production facility and a team of dedicated professionals, FRCABLE is committed to producing superior products that exceed industry standards.

From research and development to final production, the company's attention to detail and commitment to quality have made it a leader in its field.

Over the years, FRCABLE has continued to grow and expand its operations, consistently investing in research and development and upgrading its production facilities to stay at the forefront of the industry.





#### **16+ Years Experience**

Since 2007,FRCABLE has been in the business of Photovoltaic for more than 16 years and is proud of its track record of quality competitive price, timely and trustworthy service.



#### **Strick Quality Control**

Our Products have been designed and tested to ensure their safety and durability. They've passed industry- standard inspections as well as personalized testing, so that we provide the best quality.



#### **Certifications**









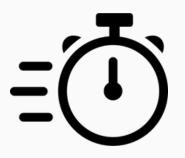






#### **Experienced R&D**

TeamWe Have a Team of Expert that works hand in hand with you to help you bring into existence all your projects.



#### **Quick Ordering**

Process We Always make sure that we choose the best delivery option for you and deliver on time.



#### **Customer Support**

With a Team of Professional to help you answer all your Questions and provide all the support that you deserve on time.

#### SUSTAINABILITY AT FRCABLE

#### OUR COMMITMENT

FRCABLE encourages everyone to play their part in our Sustainability Movement.

The only way we succeed is when the change comes from within, and we want to empower you to take an active role.

#### OUR FOCUS ON CIRCULAR ECONOMY

- 1. Reduction of CO2 emissions over the entire manufacturing process is FRCABLE's top priority in its quest for climate neutrality.
- 2. Driven by impacting and inspiring change, our Sustainability Movement is constantly expanding our understanding of contemporary issues and developing campaigns pushing for positive solutions.
- 3. By the end of August 2022, Our cumulative shipments of PV cables had exceeded 925,000KM, which is close to the installed capacity of 100GW and equivalent to planting 7.29 billion trees worldwide.

#### FEATURED PROJECTS



**Location:** EL Robledo -Ciudad Real, Spain

**System Size**: 1,428MW



Location: Penas de san Pedro -Albacete, Spain

**System Size**: 1,432MW



**Location:** Y Pres -Belgium.

**System Size**: 1,2MW



**Location:** Zottegem , Belgium

**System Size**: 428,4KWP



Location: Takhi District, Nakhon Sawan

Province

**System Size**: 90MW PV PLANT 2013



**Location:** Prompiram District, Phisanulok

Province

**System Size**: 90MW PV PLANT 2015



Location: Muang District, Lampang

Province

**System Size**: 110MW PV PLANT 2015



Location: Shouxian PV Plant ,China

System Size: 220 MW

### PRODUCTION LINE





### OUR PRODUCT



#### TüV Solar Cable

From the PV panels to the inverter, FRCABLE offers a complete cabling solution. The tailored, high-quality cables contribute to the long-term and increased availability of your PV system.

#### TÜV EN50618 H1Z2Z2-K DC 1.5KV

#### Your advantages:

- Tinned electrolytic copper (IEC 60228, class 5), low-loss transfer even after many years.
- Electron-beam cross-linked compounds, double insulation.
- UV, temperature, and weather-resistant design.
- Halogen-free and flame-retardant.
- Robust materials withstand the long-term impacts of severe environmental conditions, expected lifetime is 25 years.
- Future-oriented for voltages of up to 1500V.



TECHNICAL DATA	
Rated voltage	1.5kV DC and 1.0kVAC
Maximum Voltage(Umax)	1.5kV DC(conductor/conductor, non earthed system, circuit not
	under load)
Test Voltage	6.5kV AC according to BSEN50395
Temperature Rating	Fixed: -40°Cto+90°C
Minimum Bending Radius	Fixed: 4×overall diameter Flexed: 5×overall diameter
Maximum Conductor Temperature	+120°C
Fireproof performance	EN 60332-1-2

Ode Black		Conductor Cross- section(mm²)	Construction N/mm	Insulation Thickness(mm	Jacket Thickness(mm	OD.(mm)	Max. mΩ/m	Ampacity (A)
100115	100116	1×1.5	30/0.25	0.9	1.1	5.58±0.1	13.7	30
100125	100126	1×2.5	49/0.25	0.85	0.9	5.54±0.1	8.21	41
100140	100146	1×4.0	56/0.285	0.95	0.8	6.0±0.1	5.09	55
100160	100166	1×6.0	84/0.285	1.02	0.9	6.87±0.1	3.39	70
100110	100116	1×10.0	80/0.4	0.7	0.8	7.13±0.1	1.95	98
100116	100117	1×16.0	128/0.4	1.1	1.0	9.42±0.1	1.24	132
100125	100126	1×25.0	196/0.4	1.1	1.0	11.40±0.1	0.795	176
100135	100136	1×35.0	276/0.4	1.1	1.0	12.83±0.1	0.57	218





#### TüV H1Z2Z2-K & IEC 62930 DC 1.5KV





#### Your advantages:

- TüV EN50618 H1Z2Z2-K, IEC 62930 dual certified.
- Halogen-free and flame-retardant.
- Tinned electrolytic copper (IEC 60228, class 5), low-loss transfer even after many years.
- Electron-beam cross-linked compounds, double
- insulation. Future-oriented for voltages of up to 1500V.

Ode Blacl		Conductor Cross- section(mm²)	Construction N/mm	Insulation Thickness(mm	Jacket Thickness(mm	OD.(mm)	Max. mΩ/m	Ampacity (A)
212125	212126	1×2.5	49/0.25	0.85	0.9	5.54±0.1	8.21	41
212140	212146	5 1×4.0	56/0.285	0.95	0.8	6.0±0.1	5.09	55
212160	212166	1×6.0	84/0.285	1.02	0.9	6.87±0.1	3.39	70
212110	212115	1×10.0	80/0.4	0.7	0.8	7.13±0.1	1.95	98
212116	212117	1×16.0	128/0.4	1.1	1.0	9.42±0.1	1.24	132
212125	212126	1×25.0	196/0.4	1.1	1.0	11.40±0.1	0.795	176
212135	212136	1×35.0	276/0.4	1.1	1.0	12.83±0.1	0.57	218

#### TüV H1Z2Z2-K & IEC 62930 DC 1.5KV

The dual solar cable is TüV EN50618 and UL 4703 certified. Variety and flexibility thanks to various conductor cross sections from 2.5mm<sup>2</sup>/14AWG to 10mm<sup>2</sup>/8 AWG.

Oder No. Black	Type AWG	Construction N/mm	Insulation Thickness(mm	Jacket Thickness(mm	Outer Dia.	Max. mΩ/m
312008 312009	8	66/0.4	1.39	0.76	8.05±0.1	2.23
312010 312011	10	76/0.3	1.14	0.76	6.82±0.1	3.546
312012 312013	12	48/0.3	1.14	0.76	6.2±0.1	5.64
312014 312015	14	43/0.25	1.14	0.76	5.69±0.1	8.96




From the PV panels to the inverter, FRCABLE offers a complete cabling solution. The tailored, high-quality cables contribute to the long-term and increased availability of your PV system.

#### UL 4703 PV WIRE 1000/2000V

#### Your advantages:

- Soft tinned annealed copper, low-loss transfer even after many years.
- Future-oriented for voltages of up to 2000V.
- Electron-beam cross-linked compounds, double insulation.
- UV, temperature, and weather-resistant design.
- Halogen-free and flame-retardant.
- Robust materials withstand the long-term impacts of severe environmental conditions, expected lifetime is 25 years.






TECHNICAL DATA		
Rated voltage	1000/2000V	
Maximum Voltage(Umax)	2.0kV DC(conductor/conduc	ctor, non earthed system, circuit not
	under load)	
Test Voltage	6.0kV AC 5min	
Temperature Rating	-40°Cto+90°C	
Minimum Bending Radius	Fixed: 4×overalldiameter	Flexed: 5×overalldiameter
Maximum Conductor Temperature	+120°C	
Fireproof performance	EN 60332-1-2	

Oder No. Black	Type AWG	Construction N/mm	Insulation Thickness(mm	Jacket Thickness(mm	Outer Dia.	Max. mΩ/m
411006 411007	6	106/0.4	1.39	1.14	9.82±0.1	1.403
411008 411009	8	66/0.4	1.39	0.76	8.05±0.1	2.23
411010 411011	10	76/0.3	1.14	0.76	6.82±0.1	3.546
411012 411013	12	48/0.3	1.14	0.76	6.2±0.1	5.64
411014 411015	14	43/0.25	1.14	0.76	5.69±0.1	8.96





#### ALUMINIUM SOLAR CABLE



#### Your advantages:

- According to IEC60502 and IEC 60228
- Aluminum class 2 based IEC 60028
- Insulation cross-linked polyethylene(XLPE) special flexible UV-resistant PVC jacket
- Minimum service temperature: -25°C(fixed and protected installations).
- Minimum bending radius: 5D.
- Maximum service temperature: 90

Oder No. Black Red	Size (mm²)	ΦCond. (mm²)	Nom. thick Insulation (mm)	Фпот. Insulation (mm)	Outer diameter (mm)	Weight Aprox (Kg/Km)	Permissible current ai air (A)	Permissible current buried(A)	Conductor resistance (Ω/km)	Xa 60Hz (Ω/km)
511325 51132	1×25	5.85	0.9	7.7	9.9	124	88	98	1.2	0.1145
511335 511336	1×35	6.75	0.9	8.6	10.8	153	109	117	0.868	0.1103
511350 511351	1×50	8.0	1.0	10.1	12.5	200	133	139	0.641	0.1085
511370 511371	1×70	10.0	1.1	11.9	14.5	265	170	170	0.443	0.1029
511395 511396	1×95	11	1.1	13.8	15.8	340	207	204	0.32	0.1008
511312 511313	1×120	12.6	1.2	15.3	17.4	420	239	233	0.253	0.0992
511324 511325	1×240	18.3	1.7	21.9	25.5	860	360	357	0.125	0.0893

#### TÜV TWIN CORES SOLAR CABLE



Oder No.	Conductor cross- section (mm²)	Conductor Construction	Outer Dia. A(mm)	Outer Dia. B(mm)	Max. mΩ/m
622616	2×2.5	49/0.25	5.45±0.1	12.40±0.2	8.21
622810	2×4.0	56/0.285	5.60±0.1	12.70±0.2	5.09
622106	2×6.0	84/0.285	6.20±0.1	13.90±0.2	3.39
622124	2×10.0	80/0.40	7.40±0.1	16.30±0.2	1.95





#### SOLAR GROUNDING CABLE

TECHNICAL DATA	
Rated voltage	450/750V
Rated Temperature	70°C
Conductor	Stranded bare copper
Insulation	PVC
Color	Yellow and Green

Oder No.	Type (mm²)	Conductor Dia (mm)	Conductor Construction (mm)	Standard Thickness	Outer Dia.	Max. mΩ/m
711025	4.0	2.50	7/0.83	0.80	0.62	4.10±0.1
711040	6.0	3.06	7/1.02	0.80	0.62	4.66±0.1
711060	10.0	4.05	7/1.34	1.00	0.80	6.05±0.1

Note: Pre-assembled cable and cable lug are available, different types of cables and other lengths of cable are available on request.

#### **SOLAR BATTERY CABLE**

Battery connection cables and cable harnesses for solar energy storage.

Pre-assembled cable and cable lugs are available, and different types of cables and other lengths of cable are available on request.





for use in systems with micro inverters

with a steel braid of V2A

Marten Resistant Cable



#### Underground Cable NYY / NAYY



for cabling the AC or DC side of your system





#### **PV Connectors**

FRCABLE provides the right connectors for your PV systems. All the connectors are from the major manufacturers, which are made from high-quality, rugged materials.

#### Stäubli/Multi-Contact Original MC4

#### Your advantages:





- Over 1.5 billion installed MC4 connectors connect more than 200GW OR 50% of global PV capacity.
- As a pioneer and global market leader for PV connectors, Stäubli has over 20 years of experience in the PV sector.
- Proven MULTILAM technology with high long-term stability over the lifetime of the connector guarantees lasting low power loss and outages

Oder No.	ltem No.	Type	OD. (mm)	OD. (mm)	OD. (mm)
82001032.0010P0001-UR	PV-KBT4/2,5I-UR	Female	5-6	2.5	14
82001132.0011P0001-UR	PV-KST4/2,5I-UR	Male	5-6	2.5	14
82014032.0140P0001-UR	PV-KBT4/2,5X-UR	Female	5.5-7.4	2.5	14
82014132.0141P0001-UR	PV-KST4/2,5X-UR	Male	5.5-7.4	2.5	14
82001232.0012P0001-UR	PV-KBT4/2,5II-UR	Female	5.9-8.8	2.5	14
82001332.0013P0001-UR	PV-KST4/2,5II-UR	Male	5.9-8.8	2.5	14
82001432.0014P0001-UR	PV-KBT4/6I-UR	Female	5-6	4;6	12:10
82001532.0015P0001-UR	PV-KST4/6I-UR	Male	5-6	4;6	12;10
82014232.0142P0001-UR	PV-KBT4/6X-UR	Female	5.5-7.4	4;6	12;10
82014332.0143P0001-UR	PV-KST4/6X-UR	Male	5.5-7.4	4;6	12;10
82001632.0016P0001-UR	PV-KBT4/6II-UR	Female	5.9-8.8	4;6	12;10
82001732.0017P0001-UR	PV-KST4/6II-UR	Male	5.9-8.8	4;6	12;10
82008032.0080P-UR	PV-KBT4/8II-UR	Female	6.05-8.56	-	8
82008132.0081P-UR	PV-KST4/8II-UR	Male	6.05-8.56	-	8
82003432.0034P0001	PV-KBT4/10II	Female	5.9-8.8	10	-
82003532.0035P0001	PV-KST4/10II	Male	5.9-8.8	10	-







#### Stäubli/Multi-Contact Original MC4 PV-Branch

Oder No.	Male cable coupler Item No.	Female cable coupler Item No.	Rated current	Rated current
920019 1000V(IE	32.0019 EC)	32.0018	30A	

#### Stäubli/Multi-Contact Original MC4-EVO 2

Oder No.	Item No. T	-ype		OD. mm) (	OD. (mm)
10008232.0082P0001-UR	PV-KBT4-EVO 2/2,5I-UR	Female	4.7-6.4	2.5	14
10008332.0083P0001-UR	PV-KST4-EVO 2/2,5I-UR	Male	4.7-6.4	2.5	14
10008432.0084P0001-UR	PV-KBT4-EVO 2/2,5II-UR	Female	6.4-8.4	2.5	14
10008532.0085P0001-UR	PV-KST4-EVO 2/2,5II-UR	Male	6.4-8.4	2.5	14
10008632.0086P0001-UR	PV-KBT4-EVO 2/6I-UR	Female	4.7-6.4	4;6	12;10
10008732.0087P0001-UR	PV-KST4-EVO 2/6I-UR	Male	4.7-6.4	4;6	12;10
10008832.0088P0001-UR	PV-KBT4-EVO 2/6II-UR	Female	6.4-8.4	4;6	12;10
10008932.0089P0001-UR	PV-KST4-EVO 2/6II-UR	Male	6.4-8.4	4;6	12;10
10009032.0092P0001-UR	PV-KBT4-EVO 2/10II-UR	Female	6.4-8.4	10	8
10009132.0093P0001-UR	PV-KST4-EVO 2/10II-UR	Male	6.4-8.4	10	8





#### TOP Connector ST01/02

Oder No.		Туре	Cross-section Φ mm²	Outer sheath Φ mm
111011	ST01	Female	4.0-6.0	5.5-7.0
111012	ST01	Male	4.0-6.0	5.5-7.0
Rated voltage	e 1500V			
111521	ST02	Female	4.0-6.0	5.5-7.0
111522	ST02	Male	4.0-6.0	5.5-7.0



#### TZCD ConnectorTT01/02

Oder No.	٦	Гуре	Cross-section Φ mm²	Outer sheath Φ mm
121011	TT01	Female	4.0-6.0	5.5-7.0
121012	TT01	Male	4.0-6.0	5.5-7.0
Rated voltag	e 1500V			
121521	TT02	Female	4.0-6.0	5.5-7.0
121522	TT02	Male	4.0-6.0	5.5-7.0



#### TONGLIN ConnectorTL01/02

Oder No.		Туре	Cross-section Φ mm <sup>2</sup>	Outer sheath Φ mm
131011	TL01	Female	4.0-6.0	5.5-7.0
131012	TL01	Male	4.0-6.0	5.5-7.0











#### Solar In-Line Fuse Connector

#### Your advantages:

- Over-current protection for module strings.
- Support the PV fuse rating 2-15A.
- IP67 waterproof and dustproof protection.
- Easy swappable for fuse replacement.
- MC4 connector compatible.
- Housing Material: PPO.
- Contact Material: Copper alloy with Tin plated.



Oder No.		Туре	Cross-section Φ mm²	Outer sheath Φ mm
141066	FC01	Female	4.0-6.0	DC 1000V
141067	FC01	Male	4.0-6.0	DC 1000V

141066     FC01     Female     4.0-6.0     DC 1000V       141067     FC01     Male     4.0-6.0     DC 1000V	Oder No.		Гуре	Cross-section Φ mm <sup>2</sup>	Outer sheath <b>Φ</b> mm
141067 FC01 Male 4.0-6.0 DC 1000V	141066	FC01	Female	4.0-6.0	DC 1000V
	141067	FC01	Male	4.0-6.0	DC 1000V

Oder No.	Type		No. Type Cross-section Φ mm²		Outer sheath Φ mm
141233	JH12	Female	4.0-6.0	DC 1000V	
141234	JH12	Male	4.0-6.0	DC 1000V	

Oder No.	No. Type Cross-section Φ mm²		Outer sheath Φ mm	
141344	JH13	Female	4.0-6.0	DC 1000V
141345	JH13	Male	4.0-6.0	DC 1000V

Oder No.	7	Гуре	Cross-section Φ mm²	Outer sheath Φ mm
141455	JH14	Female	4.0-6.0	DC 1000V
141456	JH14	Male	4.0-6.0	DC 1000V











#### Solar Cable Assemblies

We will deliver custom solar cable assembly products that are tailored to your design specifications, application, and performance requirements. Minimize the amount of installation work and increase operational safety.

#### Cable Extensions

## Order No.1513111

- 1. Variety and flexibility, cable conductor cross sections from 2.5 to 16mm<sup>2</sup>.
- 2. High-quality Machine-made monitored crimp quality, and reduced contact resistance.

#### Cable Harness



Order No.1523112

- 1.Customization service, pre-assembled, ready to plug, no wasted off-cuts.
- 2. Efficient, fast on-site installation.



#### Order No.1533113

1.Y type 1 to 2 branch.2.Customer-specific cable lengths are available on request.



Order No.1563116

- 1. Cable range 2.5mm<sup>2</sup> to 6.0mm
- 2.Customer-specific cable lengths are available on request.



#### Order No.15431141

1.Y type 1 to 3 branch.2.Customer-specific cable lengths are available on request.




Order No.15573117

- 1.Cable range 2.5mm<sup>2</sup> to 10mm
- Customer-specific cable lengths are available on request.



#### Order No.1553115

- 1.T-type PV cable harness.
- 2.Customer-specific cable lengths are



Order No.1583118

- 1. Parallel multiple strings in one output.
- 2. Customer-specific cable lengths are available on request.







#### Solar DC Mini Circuit Breaker

ltem		DC Mini Ciı	rcuit Breake	er
Order No.	167632	167633	167634	167635
Pole	2P	2P	4P	4P
Voltage	DC 550V	DC 800V	DC 1000V	DC 1200V
Current	6A/10	)A/16A/20A/	/32A/40A/50	)A/63A
Standard		IEC/E	N60947	
Breaking Capacity		4.5KA/6	5KA/10KA	
Characteristic Curve		В/	C/D	
working Temperature		-5 <b>°C</b> t	to 40° <b>C</b>	
Protection Degree		IF	P20	
Electrical life		More than	8000 times	5
Mechanical life	More than 2000 times			
Installation	35mm Din Rail			
Accessory	YES			
Installation Altitude		<20	M000	





#### Solar Surge Protector

Item	PV serie	es surge protecto	or
Order No.	177621	177622	177623
Normal PV system voltage	1000V	1200V	1500V
MCOV	1170V DC	1200V DC	1500V DC
Max system discharge current	40ka	30ka	30ka
Voltage protection level	≤4kv	≤4.5kv	≤4.5kv
Voltage protection level at 5ka	≤3.5kv	≤4kv	≤4kv
Integrated Fuse breaking	30ka/100v dc	30ka/1200v dc	30ka/1500v
capacity	dc		
Technology	Short-current i	intervention over	load
Operating temperature range	protection		
Normal discharge current		-40°C + 80°C	
Response time		12.5ka	
Operating state/fault indication		<25ns	



#### Solar DC Fuse

ltem	SRD-30
Order No.	187730
Fuse size	10 x 38MM
Poles	1P
Rated voltage	1000V DC
Rated current	1,2,3,4,5,6,8,10,12,15,20,25,30A
Short-circuit breaking capacity	33KA
Max power attenuation	3.5W
Protection grade	IP20
Connection	2.5-10mm2
Operation ambient	-30~+70°C
temperature	Class 2
Resistance and damp hot	≤ 2000
Elevation	TH35-7.5/DIN35 Rail installation
Installation way	The place of no obvious vibrate & Impact
Installation environment	



#### Solar DC Combiner Box

Item	SRD-30	
Order No.	193265 193266	
System maximum dc voltage	500 1000	
Maximum input current for each string	15A	
Maximum input strings	4	
Maximum output switch current	50A/63A	
Number of inverter MPPT	1	
Number of Output strings	1	
Category of test	Il grade protection	
Nominal discharge current	20ka	
Maximum discharge current	40ka	
Voltage protection level	2.8kv 3.8kv	
Maximum continuous operating voltage	630V 1050A	
Uc	2P 3P	
Poles	Plug-push module	
Structure characteristic	IP65	
Protection grade	DC isolation switch(standard)/DC	
Output switch	circuit	
DC MC4/DC FUSE/DC Surge Protector	Standard	
Monitoring module/Preventing diode	Optional	





#### Solar PV Tools

#### Tool case contains:

- 1.Crimping pliers MC4, cable range 4/6/
- 2.10mm<sup>2</sup>2, Stripping pliers, cable range 4/6/10mm<sup>2</sup>
- 3. Cutting pliers
- 4. Connector spanner





#### Steel cable ties

Order No.	Dimension	Length mm(inch)	Width mm(inch)	Min. loop tensile strength N(LBS)
214625	4.6×250	250(9.84)	4.6(0.181)	800(180)
214630	4.6×300	300(11.8)	4.6(0.181)	800(180)
214635	4.6×350	350(13.78)	4.6(0.181)	800(180)
214640	4.6×400	400(15.75)	4.6(0.181)	800(180)



#### UV resistance Nylon cable

Order No.	Dimension	Length mm(inch)	Width mm(inch)	Min. loop tensile strength N(LBS)
224630	4.6×300	300(11.8)	4.8	22(50)
224635	4.6×350	350(13.78)	4.8	22(50)
224638	4.6×380	380(14.8)	4.8	22(50)
224640	4.6×400	400(15.78)	4.8	22(50)



#### Steel cable clip

Order No.	Тур	Material	Specification	Application
220042	AMSI-SCC-4S/2	Stainless	2 x 4mmsq	Module
220044	AMSI-SCC-4S/4	Stainless	4 x 4mmsq	Module



#### Steel grounding clip

Oder No	o. Type	Thickness(mm)	Compatiable PV Rail
231345	SLT28 28mm×50 mm	n 0.3	Rail W 30mm * H 40mm with T Solt
231346	SLT40 40mm×50 mm	n 0.3	Rail W 40mm * H 40mm with T



#### EXHIBITIONS




**Location:** Germany



Location: Japan



**Location:** Thailand



Location: Shanghai

#### Our Awesome Partners





















# We take pride in what we can do for Customers

With our experienced, knowledgeable, dedicated Team and the personalized structure of our company efficient service is our commitment.

We work every day towards improving and maintaining each business relationship

Being Approachable, Meek, and Inclusive is at FRCABLE's heart





#### Contact Us:

No. 688 Jingye Road, Huzhou, Zhejiang, China

Email: info@fr-cable.com

Tel: +86 572 2121 732

Mob:+8615557237258(Whatsapp/Wechat)



#### Copyright © 2023 FRCABLE. All rights reserved.

No part of this document may be reproduced or transmitted in any form or by any means, electronic or mechanical, including photocopying, recording, or any other information storage and retrieval system, without permission in writing from FRCABLE.

All trademarks, service marks, trade names, product names, logos, and other intellectual property displayed in this Catalog are the property of FRCABLE or their respective owners. Any unauthorized use of the such intellectual property is strictly prohibited.

For inquiries or permission requests, please contact FRCABLE at info@fr-cable.com. Thank you for your cooperation in respecting our intellectual property rights.