# Vacuum Assisted Oil Mist Eliminators Reciprocating Engines and Turbines



Our Vacuum Assisted Oil Mist Eliminators are designed for field upgrades and new reciprocating engines and turbine installations around the world. Our high efficiency filtration systems eliminate vented oil mist emissions while controlling engine pressure in crankcases and turbine lube oil reservoirs. We offer either vapor extractor and static options based on application requirements.

### Series Specific Applications



#### Reciprocating Engines: Stationary

- Crankcase ventilation systems ensure environmental compliance and protect surrounding workplace from harmful oil mist emissions
- Open and closed system designs
- Prevents engine intake system contamination and seal leakage
- Improves engine performance
- Controls crankcase pressure
- Applications: landfill gas to energy, standby power, prime power, and mechanical drive

#### Gas & Steam Turbines

- Retrofits and upgrades to replace outdated and inefficient vapor extractors for lube oil systems
- Typical systems include: high efficiency coalescing element, vacuum / pressure controls and integrated bypass device to simply maintenance and reduce operating costs
- Applications: peaking, nuclear, and base load power plants





### Reciprocating Engines: Marine

- Crankcase ventilation systems ensure safety and reliability
- Unique piping configuration for easy installation, self regulation and seal leak prevention
- Captures vented oil mist emissions and reduces breathing and slipping hazards
- Applications: passenger ships, workboats, military vessels



## Vacuum Assisted Oil Mist Eliminators 1 - 1500 CFM



#### **Features**

- Eliminates visible oil mist emissions
- High efficiency and long lasting replaceable coalescing elements
- Rugged carbon steel construction
- Industrial grade powder coat finish
- Drain ports for oil recovery
- Control valves for precise pressure regulation
- Large assortment of motor options (Explosion proof, ATEX, etc.)
- Integrated vacuum relief for motor protection
- Contact factory for specific flow ratings and sizes.

## **Technical Specifications**

- 0.3 micron media; 99.97% efficiency
- Flow range: 1-1,500 ft<sup>3</sup>/m (1-2550 m<sup>3</sup>/h) std, higher flows are available on request
- Pressure Rating: 1 bar full vacuum (most models)

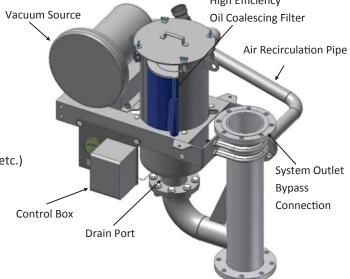
### **Environmental Compliance**

Based on the 2013 U.S. EPA's RICE NESHAP\* ruling, stationary engines over 300HP should have been equipped with a crankcase ventilation system. The objective was to reduce the harmful crankcase emissions emitted into the environment.

Solberg is committed to partnering with plant operators to update their equipment and lessen their environmental impact.

\* <u>Reciprocating Internal Combustion Engines</u>
<u>National Emissions Standards for Hazardous Air Pollutants</u>





Recirculation System Configuration Example

### **Options**

- Redundant equipment to ensure continuous operation
- Full automation: PLC and DCS compatible
- Stainless steel construction for harsh environments
- Custom coating and colors
- ASME Section VIII or PED pressure certifications
- Explosive environ. options: ATEX, Class I Div. 1, etc.
- Motor listings: UL, CE, IEC, CSA, IEEE, KOSHA, etc.
- Motor accessories: Heaters, starters, switches, VFD, etc.
- Skid mounted units for ease of transport & installation
- Service and maintenance platforms
- GOST certification

# Closed Crankcase Ventilation Systems Capture Vented Crankcase Emissions




### **CCV Series**

Solberg designs and manufactures high efficiency Closed Crankcase Ventilation Systems to capture oil mist and particulate emissions (blow-by) from the crankcases of a reciprocating engine.

Solberg's closed systems protect an engine's turbocharger, intercoolers and exhaust catalysts from oil mist and particulate contamination. The results are optimized engine performance and a reduction in costly repairs and maintenance.

## Solutions Designed For

- Caterpillar
- Guascor
- Jenbacher
- Wartsila
- Waukesha
- Cummins
- MTU
- Fairbanks Morse




Closed Crankcase Ventilation System
Guascor Engine Installation

## **Typical Applications**

- Electric Power Generation
- Marine Power Generation
- Marine Propulsion
- Gas Compression

### Benefits & Purpose

- Captures the hazardous oil mist and particulate emissions "blow-by" vented from the crankcase.
- Achieves 99.97% efficiency for 0.3 micron oil mist and particulate
- Protects the turbocharger, intercoolers and exhaust catalysts from contamination and damage.
- Prevents potential health hazards from entering the surrounding environment and workplace
- Maintains required crankcase vacuum via integrated self-regulating valve
- Recovers expensive lube oil lost during the venting process, which allows for efficient operation and lower maintenance costs



Solberg Closed Crankcase Ventilation System with Integrated Vacuum Regulation Valve

**CLV Package** 

Note: Model offerings and design parameters may change without notice. See www.solbergmfg.com for most current offering.



# Static Vent Oil Mist Eliminators CV, CVH Series

### Series Specific Applications

- Vents for Oil Reservoirs, Crankcases, Bearings, Coupling Guards
- Compressor, Turbine, Gearbox, Engine Applications

#### **Features**

- Eliminates visible vented oil mist emissions
- High efficiency fiberglass filter elements: 99.97% removal efficiency for 0.3 μm oil mist
- Corrosive resistant carbon steel construction
- Powder coat finish
- Low back pressure filter element design: Pleated and wrapped fiberglass options
- Extensive flow range
- Continuous operating temp: 68°F (20°C) to 180°F (80°C)
- Contact factory for specific flows and sizes.

## **Options**

- Stainless steel construction
- Special coatings and finishes
- Internal drain-back mechanism
- Alternative filtration media (wire mesh demister, vane separator)
- Multiple configurations
- Vacuum assisted oil mist eliminators (See page 5-10 to 5-11



**Gearbox Application** 



**CVH Series** 



**CV Series** 



Static Vent Oil Mist Eliminators w/Internal Drain-Back Mechanism

Drawings and photos for reference purposes only

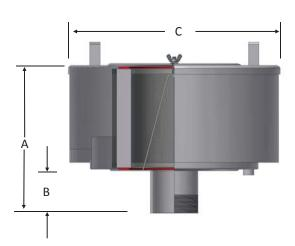
# Static Vent Oil Mist Eliminators CVB Series





#### **Features**

- Eliminates visible vented oil mist emissions
- Carbon steel construction with powder coat finish
- Low back pressure wrapped filter element design
- External drain-back



### Series Specific Applications

- Air/Oil Separation Vents for oil reservoirs, crankcases, bearings, coupling guards
- Compressors, turbines, gearboxes, and engines

## **Technical Specifications**

- 0.3 micron media; 99.97% efficiency;
- Typically 5 PPM or less (Consult factory for challenge)
- Continuous operating temp: 68°F (20°C) to 180°F (80°C)

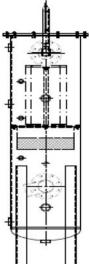
### **Options**

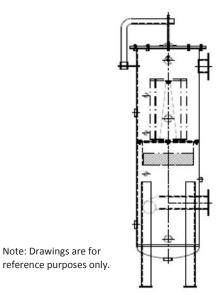
- Stainless steel construction and resistance coatings
- Alternative filtration media (Wire mesh demister)
- Pleated coalescing elements
- Vacuum assisted style available
- Extensive flow range available upon request

Outlet		Assembly	Dimensions - inches			Approx.	Replacement Element
Size	Туре	Part Number	Α	В	С	Wt. lbs	Part No.
1"	MPT	CVB-WP848-100	7 1/2	2	6 1/8	3	WP848
1 1/4"	MPT	CVB-WP848-125	7 1/2	2	6 1/8	3	WP848
1 1/2"	MPT	CVB-WP848-150	7 7/16	2	6 1/8	3	WP848
2"	MPT	CVB-WP850-200	12	2 1/2	10 1/4	5 1/2	WP850
2 1/2"	MPT	CVB-WP850-250	11 7/8	2 1/2	10 1/4	5 1/2	WP850
3"	MPT	CVB-WP274-300	14 3/4	3	20	15	WP274
4"	MPT	CVB-WP274-400	16 1/8	4	20	15	WP274
4"	FLG	CVB-WP274-400F	15 3/4	4	20	20	WP274
5"	FLG	CVB-WP374-500F	20	4	20	38	WP374
6"	FLG	CVB-WP374-600F	21 5/8	5	20	40	WP374

Note: Model offerings and design parameters may change without notice. See www.solbergmfg.com for most current offering.







## Series Specific Applications

- Landfill and Bio-Gas recovery
- Fuel gas purity for
  - Reciprocating Engines
  - Gen-Sets
  - Turbines
- Gas compression
- Oil sealed screw compressor discharge
- Gas pipeline boosting

#### **Features**

- Protects equipment from condensate, oil, and particulate entrained in the gas stream
- Multi-stage separation
  - 316 SS vane pack and/or demister pad for heavy condensate and oil removal
  - 99.97% efficient at 0.3 micron separator for oil mist
- Corrosive resistent carbon steel construction
- · Contact factory for model offering and availability



# Natural Gas Filtration Oil Separators



## **Options**



- Special standards: PED, CRN, ASME Vessel code sec. VIII division I
- Stainless steel construction
- Special coatings or finishes
- Replaceable filter elements in various efficiencies for particulate removal
- Gauge ports, float switches
- Custom leg supports
- Flush port for vessel cleaning
- Davit arm for vessel lid removal